

# FY18 BUDGET

As passed 2/27/2018

DeKalb County, GA

3/1/2018

# Department of Communications

www.dekalbcountyga.gov

#### **MEDIA CONTACTS**

Andrew Cauthen

Communications Manager 404-371-2806 (o)

470-553-4408 (c)

Sarah Page

Public Information Officer 404-371-2705 (o)

404-989-1386 (c)

Suzanne Forte

**Public Information Officer** 

404-371-2709 (o)

470-512-0148 (c)

#### FOR IMMEDIATE RELEASE

February 27, 2018

### **DeKalb County Adopts Fiscal Year 2018 Budget**

Commissioners approve CEO Thurmond's spending priorities

**DECATUR, Ga.** – Today, the DeKalb County Board of Commissioners adopted CEO Michael Thurmond's proposed \$1.2 billion budget for 2018 that ends deficit spending and creates a \$75 million rainy day fund. The final vote was 6-1 in favor of the amended budget proposal.

Agreement was reached on major spending priorities including:

- Increasing salaries for all county employees whose salaries have not been adjusted since 2016 with a 3 percent increase in pay.
- Establishing a minimum wage of \$14 per hour for all full-time and regular part-time employees.
- Increasing the number of sworn police officers on patrol by 155 positions above current staffing levels with expanded recruiting efforts.
- Preventing juvenile delinquency by using DeKalb recreation centers, libraries and WorkSource DeKalb to offer opportunities such as youth employment, afterschool programs and outreach to multilingual communities.
- Improving customer service for residents using county services.

"DeKalb County's fiscal house is now in order and we are solving problems that have festered for years, if not for decades," CEO Thurmond said. "We have worked collaboratively with the Board of Commissioners to improve the quality of life in DeKalb."

(more)

DeKalb County Communications Department | Manuel J. Maloof Center | 1300 Commerce Drive, 6th Floor | Decatur, GA 30030

#### **DeKalb Adopts Budget, Page 2**

Residential property owners will see lowered taxes from the passage of the Special Purpose Local Option Sales Tax (SPLOST) in 2017. One hundred percent of the proceeds from the penny tax, or \$100 million, annually, will go toward reducing residential property taxes in DeKalb County and the 12 cities wholly contained in the county. In addition, \$100 million in SPLOST funds will be allocated annually to repair and improve roads, bridges, libraries and senior citizen centers.

Commissioners modified the CEO budget proposal by adding funding for:

- An employee salary increase from the CEO's proposed two percent to the approved three percent;
- Infant mortality programs;
- Substance abuse efforts;
- Programming in senior centers;
- · Five additional positions in the juvenile court;
- One position for magistrate court associated with blight efforts;
- Increasing the pay for grand jurors; and
- Wellness programs in parks and recreation.

###

DeKalb County Communications Department | Manuel J. Maloof Center | 1300 Commerce Drive, 6th Floor | Decatur, GA 30030



404.371.2418 Office of Management & Budget dekalbcountyga.gov Manuel J. Maloof Center 1300 Commerce Drive 6<sup>th</sup> Floor Decatur, GA 30030

Chief Executive Officer Michael Thurmond

Board of Commissioners
District 1 Nancy Jester
District 2 Jeff Rader
District 3 Larry Johnson
District 4 Steve Bradshaw
District 5 Mereda Davis Johnson
District 6 Kathie Gannon
District 7 Gregory Adams Sr.

To: CEO Michael Thurmond

Members, Board of Commissioners

From: J. Jay Vinicki

**Budget Director** 

Date: 28 February 2017

Re: 2018 Approved Budget

This book is an update of the proposed budget submitted to the Board on December 15, 2017. It includes all amendments approved during the BOC meeting on February 28, 2018. The Board's amendment to the proposed budget follows this memo. All schedules and tables have been updated to reflect the final approved item.

I move to amend the budget as proposed on December 15, 2017 and as accepted onto the February 13, 2018 agenda as follows:

- The fund balances, revenues, and expenditures presented as Schedule A are amended as proposed on Schedule 1.
- The capital projects listed on Schedule B are substitute in whole clarifying the intent of capital funding for Stormwater projects.

New Amount

Change

#### Schedule 1

General	Fund	(100)
OCH CI ai	i aiia i	1 - 00,

Starting Fund Balance	34,912,280	-	34,912,280
Other (1)	-	-	-
Other (2)	-	-	-
Revenues	-	-	-
Multiple Depts.: 3% Pay Adjustments	-	532,481	532,481
Board of Health: Infant Mortality	-	50,000	50,000
CSB: Substance Abuse	-	50,000	50,000
Economic Development: Film Commission	-	100,000	100,000
Human Services: Programs Four Senior Center	-	50,000	50,000
Human Services: Van	-	45,000	45,000
Juvenile Court: Three positions	-	124,142	124,142
Juvenile Court: Two law clerks.	-	130,000	130,000
Magistrate Court: Law Clerk	-	65,000	65,000
Planning: ARC Transit Study	-	250,000	250,000
Planning: Incorporation Study	-	85,000	85,000
Superior Court: Grand Jury Pay	-	30,000	30,000
Tax Commissioner: Vehicle	-	29,200	29,200
Other (2)	-	-	-
Expenses	-	1,540,823	1,540,823
Ending Fund Balance	46,222,994	(1,540,823)	44,682,171

Dec 15

#### Fire Fund (270)

Starting Fund Balance	6,004,940	-	6,004,940
Other (1)	-	-	-
Other (2)	-	-	-
Revenues	-	-	-
Multiple Depts.: 3% Pay Adjustments	-	650,912	650,912
Other	-	-	-
Expenses	-	650,912	650,912
Ending Fund Balance	5,961,178	(650,912)	5,310,266

1

6

4:26 PM 4:26 PM

#### Schedule 1

Schedule 1		Dec 15	Change	New Amount
Roads/ Parks Fund (271)	Starting Fund Balance	4,772,411	-	4,772,411
	Transfer from Hotel / Motel	1,875,000	(1,875,000)	-
	Other (2)	-		
	Revenues	1,875,000	(1,875,000)	
	Multiple Depts.: 3% Pay Adjustments	-	80,948	80,948
	Parks: Wellness Programs	-	50,000	50,000
	Other	-	-	
	Expenses	-	130,948	130,948
	Ending Fund Balance	4,464,004	(2,005,948)	2,458,056
Unincorporated Fund (272)	Starting Fund Balance	2,032,854	-	2,032,854
	Transfer from Hotel / Motel	-	1,875,000	1,875,000
	Other (2)	-	-	-
	Revenues	-	1,875,000	1,875,000
	Multiple Depts.: 3% Pay Adjustments	-	16,520	16,520
	Other	-		
	Expenses	-	16,520	16,520
	Ending Fund Balance	1,031,079	1,858,480	2,889,559
Hospital Fund (273)	Starting Fund Balance	754,308	-	754,308
	Other (1)	-	-	-
	Other (2)	_	-	_
	Revenues	-	-	-
	Other (1)	-	-	-
	Other (2)	-	-	<u> </u>
	Expenses	-	-	-
	Ending Fund Balance	1,835,378	-	1,835,378

#### Schedule 1

		Dec 15	Change	New Amount
Police Fund (274)	Starting Fund Balance	23,272,563	-	23,272,563
				_
	Other (1)	-	-	-
	Other (2)	-	-	-
	Revenues	-	-	-
	Multiple Depts.: 3% Pay Adjustments	-	965,760	965,760
	Other	-	-	
	Expenses	-	965,760	965,760
	Ending Fund Balance	19,289,895	(965,760)	18,324,135
Countywide Bond (410)	Starting Fund Balance	1,319,264	-	1,319,264
	Ending Fund Balance	1,405,088	-	1,405,088
Spec Tax District Bond (411)	Starting Fund Balance	1,718,554	-	1,718,554
	Ending Fund Balance	1,607,644	-	1,607,644
	Starting Fund Balance	74,787,174		74,787,174
	Revenues	610,364,533		610,364,533
	Expenditures	603,334,447	3,304,963	606,639,410
	Ending Fund Balance	81,817,260	(3,304,963)	
	chang ratio balatice	81,817,260	(5,304,963)	78,512,297

#### Schedule 1

		Dec 15	Change	New Amount
Airport (551)	Starting Fund Balance	2,162,440	-	2,162,440
	Other (1)	-	-	-
	Other (2)	-	-	-
	Revenues	-	-	-
	3% Pay Adjustments	-	9,689	9,689
	Other	-	-	-
	Expenses	-	9,689	9,689
	Ending Fund Balance	2,202,783	(9,689)	2,193,094
DCTV (Peg) Fund (203)	Starting Fund Balance	746,194	-	746,194
· -		<u> </u>		<u> </u>
	Other (1)	_	_	_
	Other (2)	_	_	_
	Revenues	_	_	
	3% Pay Adjustments	-	-	-
	Other	-	_	-
	Expenses	-	-	-
	Ending Fund Balance	205,120	-	205,120
		•		<u> </u>
Development Fund (201)	Starting Fund Balance	9,155,817	_	9,155,817
Development Fana (201)	Starting Faria Baranec	3,133,017		3,133,017
	Other (1)	_	_	_
	Other (2)	_	_	_
		<del>-</del>		<u>-</u>
	Revenues	-	-	
	3% Pay Adjustments		15,617	15,617
		-	15,017	15,617
	Other			1 - 1 - 1 -
	Expenses	-	15,617	15,617
	Ending Fund Balance	10.066.200	/1E G17\	10,950,692
	Enuing runu Balance	10,966,309	(15,617)	10,950,092

Emergency Telephone (215)	Starting Fund Balance	3,078,069	-	3,078,069
	Other (1)	-	-	-
	Other (2)	-	-	-
	Revenues	-	-	
	3% Pay Adjustments	-	96,043	96,043
	Contracted Services	-	(42,700)	
	Other	-	-	
	Expenses	-	53,343	96,043
	- II	52.242	(52.242)	
	Ending Fund Balance	53,343	(53,343)	
Risk Management (631)	Starting Fund Balance	14,500,000	-	14,500,000
<b>G</b> , ,		<u> </u>		
	Other (1)	-	-	-
	Other (2)	-	-	-
	Revenues	-	-	-
	3% Pay Adjustments	-	5,545	5,545
	Other (2)	-	-	
	Expenses	=	5,545	5,545
	Fording Found Polonics	44.000.720	/F F 4 F \	44.004.404
	Ending Fund Balance	14,866,736	(5,545)	14,861,191
Sanitation (541)	Starting Fund Balance	9,397,777	-	9,397,777
,		- , ,		-, ,
	Other (1)	-	-	_
	Other (2)	-	-	_
	Revenues	-	-	-
	-			
	3% Pay Adjustments	-	-	-
	Other (2)	-	-	-
	Expenses	-	-	-
				•
	Ending Fund Balance	8,130,399	-	8,130,399

Speed Humps Fund (212)	Starting Fund Balance	1,276,457	-	1,276,457
	011 (4)			
	Other (1)	-	-	-
	Other (2)	<u>-</u>	-	
	Revenues	-	-	<del>-</del>
	3% Pay Adjustments	-	-	-
	Other	-	-	-
	Expenses	-	-	-
	Ending Fund Balance	1,230,126	-	1,230,126
Stormwater (581)	Starting Fund Balance	12,351,280	-	12,351,280
	Other (1)	_	_	_
	Other (2)	_	_	_
	Revenues	-	-	-
	3% Pay Adjustments	-	4,254	4,254
	Other (2)	-	-	<u> </u>
	Expenses	-	4,254	4,254
	Ending Fund Balance	2,162,719	(4,254)	2,158,465
Street Lights Fund (211)	Starting Fund Balance	2,442,996	-	2,442,996
	Other (1)	<u>-</u>	_	_
	Other (2)	-	_	_
	Revenues	-	-	
	20/ 5 4 1:		662	660
	3% Pay Adjustments	-	663	663
	Other	-	-	-
	Expenses	-	663	663
	Ending Fund Balance	899,008	(663)	898,345

Vehicle Maintenance (611)	Starting Fund Balance	-	-	-
, ,				
	Other (1)	-	-	-
	Other (2)	-	-	-
	Revenues	-	-	-
	3% Pay Adjustments	-	42,207	42,207
	Contracted Labor	-	(42,207)	(42,207)
	Other	-	-	-
	Expenses	-	-	
	Ending Fund Balance	-	-	-
Watershed (511)	Starting Fund Balance	81,159,833	-	81,159,833
	Other (1)	-	-	-
	Other (2)	-	-	
	Revenues	-	-	-
	Multiple Depts.: 3% Pay Adjustments	-	116,142	116,142
	Other	_	-	-
	Expenses	_	116,142	116,142
	zapenico		110)111	110,1.1
	Ending Fund Balance	79,585,834	(116,142)	79,469,692
Vehicle Replacement Fund (621)	Starting Fund Balance	22,617,268	31,094,738	53,712,006
	Other (1)	-	-	-
	Other (2)	-	-	
	Revenues	-	-	-
	Pending Orders	-	32,960,000	32,960,000
	Other (2)	-	-	-
	Expenses	-	32,960,000	32,960,000

Ending Fund Balance

4,188,393

(1,865,262)

2,323,131

#### Workers Comp Fund (632)

Starting Fund Balance	-	-	-
Other (1)	-	-	-
Other (2)	-	-	-
Revenues	-	-	-
3% Pay Adjustments	-	3,423	3,423
Contracted Services	-	(3,423)	(3,423)
Other	-	-	-
Expenses	-	-	-
Ending Fund Balance	-	-	-

CIP Request No.	Project Description	FY2018 Planned	FY2018 Requests	FY2018 Recommended
2017-100	ROADS AND DRAINAGERoad Resurfacing [LMIG Match]	2,000,000		982,453
2015-041	TRANSPORTATIONConstruction (road widening at Turner Hill Road)	1,800,000		To be reviewed with SPLOST
2017-118	TRANSPORTATIONRedan Rd @ S. Stone Mountain [traffic signal installation]	300,000		To be reviewed with SPLOST
2017-120	TRANSPORTATION Rail Road Preemption Installation	600,000		To be reviewed with SPLOST
2017-122	TRANSPORTATIONS. River Trail [phase V trail expansion]	400,000		To be reviewed with SPLOST
HOST		5,100,000	-	982,453
2017-004 / 2018-017	CLERK OF SUPERIOR COURTCourt Mgmt Systm (Year 4 of 5)	267,447	537,782	537,782
2018-022	CHILD ADVOCATE Vehicles (2) for field investigations.		46,400	Included in Vehicle Purchasing Fund
2018-020	DISTRICT ATTORNEYPurchase of 18 vehicles.		382,086	-
2018-021	DISTRICT ATTORNEYPurchase of 15 computers.		22,585	-
2015-004 / 2018-003	FACILITIES MANAGEMENTVarious locations [backflow preventers installations]	150,000	300,000	-
2015-005 / 2018-003	FACILITIES MANAGEMENTBldg Automation Systems Upgrades	200,000	475,000	-

CIP Request No.	Project Description	FY2018 Planned	FY2018 Requests	FY2018 Recommended
2018-004	HUMAN RESOURCESHR Peoplesoft upgrade (HR, Risk Mgmt & Payroll)		6,178,970	_
2018-005	HUMAN RESOURCESCustomer service training space.		60,000	-
2018-032	HUMAN SERVICESDistrict 4 Senior Center construction 4875 Elam Rd, St Mtn		5,125,763	Review for alternative funding source
2017-033 / 2018-008 / 2018-004	INNOVATION TECHNOLOGYHR Peoplesoft upgrade (HR, Risk Mgmt & Payroll)	500,000	6,000,000	Not rec to fund planned amount at this time
2017-034 / 2018-006	INNOVATION TECHNOLOGY CRM Cloud Migration Phase III \$290,000 On behalf of: Citizen Help dept.	290,000	290,000	Funded by BOC on Dec 12th (Agenda# 2017-1198)
2018-007	INNOVATION TECHNOLOGYActive Directory replacement \$525,000 On behalf of: enterprise-wide.		525,000	525,000
2018-009	INNOVATION TECHNOLOGYOpen Records Request Mgt system \$100,000 On behalf of: Law Dept./enterprise-wide		100,000	-
2018-010	INNOVATION TECHNOLOGY Data Backup System \$500,000 On behalf of: IT dept./enterprise-wide		500,000	-

CIP Request No.	Project Description	FY2018 Planned	FY2018 Requests	FY2018 Recommended
2018-011	INNOVATION TECHNOLOGYLearning Mgt. System \$57,000 On behalf of: Ethics Office/HR Dept./enterprise-wide		57,000	-
2018-012	INNOVATION TECHNOLOGYCRM Cloud Migration Phase III \$300,000 On behalf of: Citizen Help dept.		300,000	290,000
2018-013	INNOVATION TECHNOLOGYOdyssey Enhancements - Juvenile Ct \$1,205,622 On behalf of: IJIS Community		1,205,622	-
2018-014	INNOVATION TECHNOLOGYVoice Mail System upgrade/replacement \$600,000 On behalf of: IT dept./enterprise-wide		600,000	-
2017-048	LAWWeb-based case management software.		40,000	Included in Law operating budget
2018-025	LIBRARYInventory Control System (installation of sensor gates, tag readers pads at checkout/in stations) at 23 branches		1,200,000	-
2018-024	LIBRARYChamblee Libarary parking lot improvements (ADA & Safety)		400,000	200,000
2018-023	PROBATE COURTInstall card key access only on seven doors.		21,043	Included in Probate operating budget

CIP Request No.	Project Description	FY2018 Planned	FY2018 Requests	FY2018 Recommended
2017-103	SHERIFF Jail Mangement System [Odyssey]	810,116		FY17 amount not spent as of
				Nov 2017, review at midyear for additional funding.
				for additional randing.
2017-104 /	SHERIFFReplacement of: Fire pump, boilers,	296,400	1,000,000	FY17 amount not spent as of
2018-015	transport gates, chillers, HVAC, inmate washer/dryers			Nov 2017, review at midyear
				for additional funding.
2018-019	STATE COURTReplace 23 in-car Toughbooks		78,200	Included in State Court
2010 013	(\$23,700 of internal funding).		. c, <b>=</b> cc	Operating budget
2017-110	SUPERIOR COURTCourtroom Remodel	250,000		To be reviewed with
	[Architectural Design]			SPLOST
General		2,763,963	25,445,451	1,552,782
2017-026	FIREFire & Recue - Equipment (purchase rapid	750,000		To be reviewed with
2017-020	respnse units)	750,000		SPLOST
2015-002-P	PLANNINGHansen Project Dox Year 4 of 5	99,085	74,899	74,899
Fire		849,085	74,899	74,899
2015 002 B	DI ANINING Hamma During Day Van 4 of 5	277.210	220 01 4	000.014
2015-002-P	PLANNINGHansen Project Dox Year 4 of 5	377,210	328,814	328,814
2018-049	STATE (TRAFFIC) COURTSmart Screens - software		35,000	Included in State Court
	for check-in, information, and payments outside of courtroom.			Operating budget
UnIncorporate	ed	377,210	363,814	328,814

CIP Request No.	Project Description	FY2018 Planned	FY2018 Requests	FY2018 Recommended
2017-094	POLICETraining Facility [construction of a new facility]	1,500,000		To be reviewed with SPLOST
2017-095	POLICEEast Precient [bldg rennovation]	664,835		To be reviewed with SPLOST
2017-096 / 2018-053	POLICEWest Exchange Place [bldg rennovation]	235,165		To be reviewed with SPLOST
2018-052	POLICEScanner - microfilm and microfiche workstation.		180,000	-
2018-054	POLICEBallistic identification acquisition station.		350,000	-
Police		2,400,000	530,000	-
Tax Fund		11,490,258	26,414,164	2,938,948
2015-002-P	PLANNINGHansen Project Dox Year 4 of 5	250,634	314,379	314,379
Development	·	250,634	314,379	314,379
2017-014	EMERGENCY TELEPHONE SYSTEM (E911) CAD System (Project # 104420.8460.541202.01.601823).	5,342,625	-	1,284,898
2018-058	EMERGENCY TELEPHONE SYSTEM (E911) Phone System Upgrade		273,000	-

CIP Request No.	Project Description	FY2018 Planned	FY2018 Requests	FY2018 Recommended
2018-059	EMERGENCY TELEPHONE SYSTEM (E911)		105,000	-
	Network Switches			
2018-060	EMERGENCY TELEPHONE SYSTEM (E911)		230,000	-
	Dispatch System			
2018-061	EMERGENCY TELEPHONE SYSTEM (E911)		71,000	-
	Netmotion System Upgrades			
E-911 (Emerge	ncy Telephone System Fund)	5,342,625	-	1,284,898
2015-002-P	PLANNINGHansen Project Dox Year 4 of 5	112,960	108,695	108,695
2018-001	LAWOutside counsel for Watershed Management	-	1,200,000	Paid in Consent Decree
	consent decree.			funding
Water & Sewe	r e	112,960	1,308,695	108,695
2015-002-S	SANITATIONBldg Modification/Relocation of staff at Fairlake DriveLot S	1,200,000		Dept request no longer needed
2015-005-S	SANITATIONConstruction - Trailers at Leroy Scott Dr	1,500,000		Dept request no longer needed
2015-006-S	SANITATIONWard Lake Redevelopment Admin Bldg	500,000		Dept request no longer needed
2018-055-1/20	SANITATIONEnvironmental monitoring - Oasis (year 1 of 4).	1,000,000	1,000,000	1,227,575
2018-055-2/202	to landfill operations and solid waste management).	650,000	1,000,000	1,000,000

CIP Request No.	Project Description	FY2018 Planned	FY2018 Requests	FY2018 Recommended
2018-055-3	SANITATIONTrailer at Seminole landfill and North Collections Lot.		200,000	200,000
2018-055-7	SANITATIONOne Double wide modular trailer for admin staff @ Seminole Rd.			100,000
2018-055-4	SANITATIONCNG fuel station (fuel for the division's collection trucks)		200,000	200,000
2018-055-5	SANITATIONRepairs and renovations at Fleet building.		300,000	300,000
2018-055-6	SANITATIONNorth Lot modifications.		200,000	100,000
Sanitation		4,850,000	2,900,000	3,127,575
2017-001	AIRPORTTransfer to CIP		4,000,000	2,250,000
Airport		-	4,000,000	2,250,000
2018-056	STORMWATERBasin Study (Briarlake, Orion Drive, Gresham Ave and other projects including grant match)	-	4,000,000	2,000,000
2018-057	STORMWATERU.S. Geological Survey, water quality monitoring	-	4,000,000	-
Stormwater		-	8,000,000	2,000,000
<b>Grand Total</b>		22,046,477	42,937,238	12,024,495

#### **MEMORANDUM**

TO: DeKalb County Board of Commissioners

FROM: Amy Snider, Policy Analyst

DATE: February 26, 2018

**SUBJECT:** FY2018 Budget Amendment Proposals

Submitted with this memo is the Board of Commissioners amendment to the proposed 2018 Budget delivered by the Chief Executive Officer to the Board of Commissioners on December 15, 2017.

The Board of Commissioners proposes these amendments after the conclusion of a lengthy deliberative and transparent committee review process. The Board of Commissioners undertook in its committees a review of department budgets as currently proposed. As part of this process, some departments presented for the committee's consideration any budget enhancements not included in the original budget proposal presented by the Chief Executive Officer. The committees additionally reviewed budget amendment proposals developed by individual Commissioners. All proposed budget amendments brought forward by a department or by a Commissioner received a final review and recommendation by the Finance, Audit and Budget Committee. This memo reflects the final budget amendment recommendations of the Finance, Audit and Budget Committee to the Board of Commissioners.

The final budget amendment recommendation of \$3,512,963.00 includes:

- A \$2,454,621.00 budget enhancement for a 3% salary increase for all employees whom have not received a raise since implementation of the Pay and Class Study in 2016;
- A \$45,000.00 budget enhancement for the Department of Human Services to enable the purchase of a wheelchair accessible passenger van for use by Central DeKalb Senior Center in order to provide transport to off-site programming;
- A \$50,000.00 budget enhancement for the Department of Human Services to increase senior programming at Hamilton, Mason Mill, Lithonia and Tobie Grant Senior Centers;
- A \$25,000.00 budget enhancement to fund the matching portion of an Atlanta Regional Commission Transit Study Grant;
- An \$85,000.00 budget enhancement to fund a Study of Municipal Service Delivery and the Effects of Annexation and Incorporation in DeKalb County;
- A \$50,000.00 budget enhancement for the Department of Parks, Recreation and Cultural Affairs to implement additional wellness programming at all Recreation Centers;
- A \$50,000.00 budget enhancement for the DeKalb County Board of Health to expand infant mortality reduction programs;
- A \$50,000.00 budget enhancement for the DeKalb Community Service Board to expand substance abuse treatment programs;
- A \$130,000.00 budget enhancement for Juvenile Court for the addition of two Law Clerk positions in order to expedite the processing of cases;

- A \$124,142.00 budget enhancement for Juvenile Court for the addition of a Calendar Clerk, Tribunal Technician and Judicial Assistant to support a new judge position;
- A \$65,000.00 budget enhancement for Magistrate Court for an additional Law Clerk to assist with blight cases;
- A \$30,000.00 budget enhancement for Superior Court to increase the daily Grand Jury pay to \$50;
- A \$100,000.00 budget enhancement for the Entertainment Commission to expand its economic development work in the area of film, music and digital entertainment;
- A \$29,200.00 budget enhancement for the Tax Commissioner's Office to replace the aging vehicle used by the Delinquent Collections division;



**Board of Commissioners** 

District 1 Nancy Jester

> District 2 Jeff Rader

District 3 Larry Johnson

District 4 Steve Bradshaw

District 5 Mereda Davis Johnson

District 6

District 7

Kathie Gannon

**Gregory Adams** 

To: Citizens of DeKalb County

Members, Board of Commissioners

DeKalb County, Georgia

**CEO Michael Thurmond** From:

Re: FY2018 Proposed Budget

Date: December 15, 2017

Substantial progress has been made during the first year of this administration. We began beautifying communities in DeKalb with Operation Clean Sweep, bumping curbs, cleaning up derelict properties and stepping up code enforcement. comprehensive review of the county's water billing process was initiated and we began executing a plan to replace broken processes and systems to ensure timely and accurate bills through The New Day Project. In cooperation with the Board of Commissioners, at midyear, we addressed the attrition of public safety officers through increased compensation.

All of this was done without a tax increase and by reassigning existing resources when available. This administration emphasizes fiscal responsibility and gave guidance to look internally before looking externally for funding.

#### **Strengthening Financial Stability**

This past year, the administration had roughly 15 days to review the budget before its submittal to the Board. During the review process, I discovered a long standing informal policy concerning deficit spending in the tax funds. Those budgets have generally been prepared with an aggregate deficit, meaning current revenues were exceeded by current expenditures.

This administration promised at midyear FY2017 that the FY2018 budget would not be proposed with a structural aggregate deficit. We have succeeded with this budget brought before you today.

With projected tax funds revenues of \$610.4 million and proposed expenses of \$603.3 million, this budget has a projected FY2018 end of year fund balance of \$81.8

3/1/2018 23 million. On a budget basis, as opposed to discounting as was done in the past, this administration is proposing a FY2018 spending plan that will generate 1.63 months of fund balance by Dec. 31, 2018. Even with the proposed enhancements, the FY2018 general tax fund budget of \$603.3 million is projected to decrease by \$3.2 million from \$606.5 million in 2017.

#### **Improving Public Safety**

This administration is thoroughly committed to crime prevention and reduction. This budget includes \$7.9 million to fund 155 sworn positions above current staffing levels. We also desire to attract the best police recruits in the county so we have made an additional \$500,000 of funding available to expand recruiting efforts. This budget also includes \$4 million to fully fund the late-2017 recruit class (40 positions) including a grant match of \$1.2 million to staff an additional 45 positions.

#### Preventing Juvenile Delinquency and Crime

It is proven that youth who are presented with better opportunities and options are less likely to become involved in criminal activities. The FY2018 budget includes \$300,000 in funding to WorkSource DeKalb to continue and expand DeKalb youth summer internship opportunities. This program employed 300 youth in FY2017 giving them practical experience before they enter the workforce and in FY 2018 we will hope to employ 400 youth.

With the same eye toward crime prevention, we have included \$250,000 to create additional afterschool programs through Recreation, Parks and Cultural Affairs to give youth more opportunities to channel their energies in productive ways. I am also asking for \$250,000 for crime prevention programming specifically targeted toward youth in high-crime areas.

#### **Support Competitive Salary and Benefits**

This administration indicated that addressing compensation is a long-neglected area that will be confronted in FY2018. In an effort to create a more competitive salary structure for DeKalb County employees, we have proposed to include \$3.7 million for a 2 percent increase for all employees who have not received an increase or promotion since the compensation and classification increase in FY2016.

Additionally, this budget includes increasing the minimum hourly wage of all employees to \$14 an hour. For FY 2018, those full- and regular part-time employees who make less than \$14 an hour will be increased to that rate

Finally, this budget keeps all county-related benefit funding at \$11,000 per employee so that all premiums, co-pays and deductibles remain at the same level for the FY18-19 benefit year. However, to lessen the burden on employees, this budget proposes

a one-time health benefit premium holiday where all employees' premiums will be waived for one check during the first six months of FY 2018.

#### **Customer Focused Service Delivery**

One of the highest priorities in this upcoming year is improving the customer service experience of DeKalb citizens. This administration is dedicating \$250,000 in Human Resources funding to develop a comprehensive program to enhance the customer service experience throughout the entire county enterprise. Citizens of DeKalb interact with county staff everyday. Whether they are visiting libraries, enjoying our parks and recreation centers, or paying water bills and applying for permits, every touchpoint with a county employee should be first class. This administration will ensure that all employees are trained to provide stellar customer service and help all citizens navigate their way through this government successfully. This initiative will be developed over the first part of FY2018 with a rollout throughout the year.

#### **Support Libraries, Parks and Recreation Facilities**

Once FY2018 is in full swing, we will focus on leveraging current resources to ensure that our libraries, parks and recreation facilities are kept in a sustainable manner.

First, this administration is reviewing how county facilities and grounds are currently maintained. There has been an inconsistent approach to this management over the years. Going forward, park-related facilities and grounds will be maintained by Parks. County facilities and grounds will be maintained by Facilities. This budget takes the current level of funding and splits it between those departments.

Second, with SPLOST funds dedicated to repair the County Courthouse Complex and Bobby Burgess Building, additional repair funds are available by maintaining current budget levels. The Facilities Department will reprioritize this funding to attack the list of most important repairs not covered by SPLOST. This budget also adds \$800,000 of funding for custodial services throughout the county. Buildings that citizens enter into each and every day need to be maintained.

Next, I am proud to say that this budget restores in general operating funds a library book budget of \$2 million. There is also an additional \$367,000 of partial year funding for the opening of the Ellenwood library.

#### **Increase Property Tax Relief**

The FY 2018 budget incorporates the first year of the new formula for property tax

relief. Effective April 1, the old version of HOST, which did not apply equally to all homeowners in the county, will be replaced by the EHOST.

Typical Tax Savings on a \$250,000 by Jursidiciton under the new EHOST Law												
	2018 Under Old	2018 Under New	Increased Tax									
	Formula	Formula	Savings									
Unincorporated(*)	\$ 763	\$ 896	\$ 132									
Atlanta	\$ 396	\$ 804	\$ 408									
Avondale Estates	\$ 528	\$ 834	\$ 306									
Brookhaven	\$ 508	\$ 832	\$ 324									
Chamblee	\$ 511	\$ 833	\$ 322									
Clarkston	\$ 536	\$ 839	\$ 303									
Decatur	\$ 512	\$ 833	\$ 321									
Doraville	\$ 508	\$ 832	\$ 324									
Dunwoody	\$ 508	\$ 832	\$ 324									
Lithonia	\$ 542	\$ 840	\$ 299									
Pine Lake	\$ 546	\$ 841	\$ 296									
Stone Mountain	\$ 513	\$ 833	\$ 320									
(*) Stonecrest and 1	Tucker will receive th	e same tax savings.										

This is the first time more than \$102 million will be dedicated

toward property tax relief for DeKalb citizens. The increased taxed savings will range from between \$132 to \$408 on a typical \$250,000 house.

#### **SPLOST**

In November of 2017, the voters of DeKalb overwhelmingly approved a Special Purpose Local Option Sales Tax (SPLOST). This influx of over \$600 million will fund transportation projects, public safety and general repairs and has never before been accessible by the citizens of DeKalb, despite most of the other metropolitan counties using SPLOST to improve their communities. At the beginning of 2018, we will bring forth a detailed proposal with timelines to start implementation of the capital plan. I want to thank the citizens of DeKalb for approving this measure which will transform this County for years to come.

#### Conclusion

We have gotten our fiscal house in order by ending deficit spending and building a solid, stable fund balance. We must take the next critical step and address long-festering issues that are threatening to undermine the quality of life in DeKalb County. This budget seeks to do just that. I humbly ask for your support as we continue to restore financial integrity and stability to our government.

Fund/Dep	artment	FY17 MidYear	FY18 Base	Enhance	Capital	Comp	FY18 Total	Chng FY17/18	Chng FY 17/18	Fund Pos MY17	Fund Pos FY18
Tax Funds											
General (1	100)										
4200	Animal Services	4,046,267	4,031,878	-	-	18,628	4,050,506	4,239	0.1%	22	22
0200	Board of Commissioners	3,642,663	3,850,057	-	-	22,643	3,872,700	230,037	6.3%	34	34
2200	Budget	1,122,659	999,695	117,829	-	17,310	1,134,834	12,175	1.1%	10	8
0100	Chief Executive Officer	3,889,268	3,803,966	328,853	-	31,067	4,163,886	274,618	7.1%	24	30
4000	Child Advocate	2,731,404	2,806,988	46,400	-	30,729	2,884,117	152,713	5.6%	28	28
7800	Citizen Help Center (311)	548,939	421,593	-	-	-	421,593	(127,346)	-23.2%	7	2
3600	Clerk of Superior Court	7,641,949	7,519,842	-	-	73,342	7,593,184	(48,765)	-0.6%	87	87
7200	Community Service Board	2,084,057	2,084,057	50,000	-	-	2,134,057	50,000	2.4%	-	-
TBD	Contributions (General Tax)	-	-	-	1,552,782	-	1,552,782	1,552,782	#DIV/0!	-	-
6900	Cooperative Extension	905,383	983,990	70,000	-	11,355	1,065,345	159,962	17.7%	13	13
9300	Debt Service	8,000,070	8,385,449	-	-	-	8,385,449	385,379	4.8%	-	-
4400	DEMA (Emergency Mgt)	434,408	354,569	1,099,047	-	2,942	1,456,558	1,022,150	235.3%	1	4
7400	DFACS (Dept of Fam & Child Srvcs)	1,278,220	1,278,220	-	-	-	1,278,220	-	0.0%	-	-
3900	District Attorney	15,059,118	15,840,479	-	-	146,164	15,986,643	927,525	6.2%	143	143
5600	Economic Dev. (General Fund)	205,000	1,365,290	100,000	-	-	1,465,290	1,260,290	614.8%	-	-
2900	Elections	2,867,830	4,318,116	-	-	16,982	4,335,098	1,467,268	51.2%	15	14
0700	Ethics Board	504,029	520,423	-	-	9,330	529,753	25,724	5.1%	3	3
1100	Facilities	15,838,925	15,903,691	1,647,519	-	50,289	17,601,499	1,762,574	11.1%	49	52
2100	Finance	7,070,240	7,324,965	-	-	81,798	7,406,763	336,523	4.8%	69	68
4900	Fire (General Fund)	141,249	581,492	-	-	-	581,492	440,243	311.7%	-	-
0800	Geographic Information Systems	2,619,143	2,619,799	-	-	24,869	2,644,668	25,525	1.0%	20	20
7100	Health Board	4,255,634	4,255,634	50,000	-	-	4,305,634	50,000	1.2%	-	-
9000	HOST Capital Contributions	1,393,050	-	-	982,453	-	982,453	(410,597)	-29.5%	-	-
1500	Human Resources	3,983,154	3,895,434	399,349	-	25,300	4,320,083	336,929	8.5%	32	33
7500	Human Services	5,265,804	5,454,713	273,917	_	37,220	5,765,850	500,046	9.5%	31	32
0500	Internal Audit	1,368,191	1,681,943	-	-	24,960	1,706,903	338,712	24.8%	13	13
1600	IT	23,669,672	23,753,149	1,062,463	-	143,547	24,959,159	1,289,487	5.4%	71	71
3400	Juvenile Court	7,303,973	7,391,977	254,142	-	82,476	7,728,595	424,622	5.8%	77	82
0300	Law	4,885,980	4,885,980	240,000	_	55,176	5,181,156	295,176	6.0%	30	30
6800	Libraries	17,226,734	17,258,968	1,711,073	_	425,339	19,395,380	2,168,646	12.6%	230	239
4800	Magistrate Court	3,598,339	3,892,565	65,000	-	14,796	3,972,361	374,022	10.4%	15	16
4300	Medical Examiner	2,547,774	2,597,963	400,000	-	14,462	3,012,425	464,651	18.2%	16	16
9100	Non-Departmental	18,837,335	5,018,417	300,000	-	-	5,318,417	(13,518,918)	-71.8%	-	_
5100	Planning & Sustainability	1,777,010	1,621,375	375,000	-	17,435	2,013,810	236,800	13.3%	15	14
4600	Police (General Fund)	8,447,280	8,210,351	-	-	25,206	8,235,557	(211,723)	-2.5%	24	22
4100	Probate Court	1,952,642	2,074,226	21,043	-	16,260	2,111,529	158,887	8.1%	25	25
2700	Property Appraisal	5,644,160	5,479,460	100,000	-	74,512	5,653,972	9,812	0.2%	66	66

4:01 PM3/1/2018

Fund/Dep	partment	FY17 MidYear	FY18 Base	Enhance	Capital	Comp	FY18 Total	Chng FY17/18	Chng FY 17/18	Fund Pos MY17	Fund Pos FY18
4500	Public Defender	9,410,935	9,406,203	-	-	139,379	9,545,582	134,647	1.4%	83	83
5500	Public Works Director	719,128	723,788	-	-	6,841	730,629	11,501	1.6%	6	6
1400	Purchasing	3,216,146	3,350,633	-	-	39,201	3,389,834	173,688	5.4%	33	33
3200	Sheriff	83,505,205	82,332,138	-	-	842,352	83,174,490	(330,715)	-0.4%	783	770
3800	Solicitor	7,760,350	8,027,178	-	-	84,254	8,111,432	351,082	4.5%	85	85
3700	State Court	16,001,157	16,414,174	33,600	-	199,789	16,647,563	646,406	4.0%	186	186
3500	Superior Court	9,794,000	9,878,164	30,000	-	91,317	9,999,481	205,481	2.1%	85	86
2800	Tax Commissioner	8,419,862	8,520,361	29,200	-	2,094	8,551,655	131,793	1.6%	95	95
Total Gen	neral Fund (100) less reserves	331,614,336	321,119,353	8,804,435	2,535,235	2,899,364	335,358,387	3,744,051	1.1%	2,526	2,531
Project	ted Ending Fund Balance						44,682,171				
Total General Fund (100) Total Bottom Line							380,040,558				

Fire Fund	(270)										
TBD	Contributions	-	-	-	74,899	-	74,899	74,899	#DIV/0!	-	-
9300	Debt Service	280,941	681,770	-	-	-	681,770	400,829	142.7%	-	-
4900	Fire	59,900,610	56,742,536	4,070,799	-	902,689	61,716,024	1,815,414	3.0%	657	626
9100	Non-Departmental	5,483,504	5,291,794	-	-	-	5,291,794	(191,710)	-3.5%	-	-
Total Fire	Fund (270) less reserves	65,665,055	62,716,100	4,070,799	74,899	902,689	67,764,487	2,099,432	3.2%	657	626
Project	ed Ending Fund Balance						5,310,266				
Fire Fund (270) Total Bottom Line							73,074,753				

Designate	ed Fund (271)										
9300	Debt Service	31,534	132,106	-	-	-	132,106	100,572	318.9%	-	-
TBD	Contributions	-	-	-	-	-	-	-	#DIV/0!	-	-
9100	Non-Departmental	10,749,218	4,784,460	-	-	-	4,784,460	(5,964,758)	-55.5%	-	-
6100	Parks	12,226,924	12,946,937	(171,709)	-	160,682	12,935,910	708,986	5.8%	109	109
5700	Roads & Drainage	16,594,157	16,827,903			172,900	17,000,803	406,646	2.5%	131	131
5400	Transportation	3,139,937	3,186,708	95,059	-	21,803	3,303,570	163,633	5.2%	16	17
Total Des	ignated Fund (271) less reserves	42,741,770	37,878,114	(76,650)	-	355,385	38,156,849	(4,584,921)	-10.7%	256	257
Project	ed Ending Fund Balance						2,458,056				
Designate	ed Fund (271) Total Bottom Line						40,614,905				

Unincorp	orated Fund (272)										
5800	Beautification	9,731,895	9,610,785	-	-	194,703	9,805,488	<i>73,593</i>	0.8%	128	128
TBD	Contributions	-	-	-	328,814	-	328,814	328,814	#DIV/0!	-	-
5600	Economic Development	1,160,290	-	-	-	-	-	(1,160,290)	-100.0%	-	-

Fund/Dep	partment	FY17 MidYear	FY18 Base	Enhance	Capital	Comp	FY18 Total	Chng FY17/18	Chng FY 17/18	Fund Pos MY17	Fund Pos FY18
9100	Non-Departmental	2,044,679	1,685,827	-	-	-	1,685,827	(358,852)	-17.6%	-	-
5100	Planning & Sustain (Business Lic)	1,761,707	1,616,257	70,131	-	17,362	1,703,750	(57,957)	-3.3%	15	17
3700	Traffic Court	4,489,455	4,500,810	327,162	-	41,754	4,869,726	380,271	8.5%	52	52
Total Unit	ncorporated Fund (272) less reserves	19,188,026	17,413,679	397,293	328,814	253,819	18,393,605	(794,421)	-4.1%	195	197
Project	ed Ending Fund Balance						2,889,559				
Unincorp	orated Fund (272) Total Bottom Line						21,283,164				
•											<del>-</del>
Hospital/	Grady Fund (273)										
9500	Grady Subsidy	12,934,952	12,934,952	-	-	-	12,934,952	-	0.0%	-	-
9500	Grady Debt	7,466,188	7,464,125	-	-	-	7,464,125	(2,063)	0.0%	-	-
9500	Other Professional Services	100,000	100,000	-	-	-	100,000	-	0.0%	-	-
	pital/Grady Fund (273) less reserves	20,501,140	20,499,077	-	-		20,499,077	(2,063)	0.0%	-	-
Project	ed Ending Fund Balance						1,835,378				
Hospital/	Grady Fund (273) Total Bottom Line						22,334,455				
Police Fur	nd (274)										
TBD	Contributions	-	-	-	-	-	-	-	#DIV/0!	-	-
9300	Debt	474,532	1,304,148	-	-	-	1,304,148	829,616	174.8%	-	-
9100	Non-Departmental	10,193,476	9,737,721	-	-	-	9,737,721	(455,755)	-4.5%	-	-
4600	Police	97,620,966	90,898,852	1,263,147	-	1,220,449	93,382,448	(4,238,518)	-4.3%	934	936
Total Poli	ce Fund (274) less reserves	108,288,974	101,940,721	1,263,147	-	1,220,449	104,424,317	(3,864,657)	-3.6%	934	936
Project	ed Ending Fund Balance						18,324,135				
Police Fur	nd (274) Total Bottom Line						122,748,452				
Countywi	de Debt Fund (410)										
9300	Debt	11,779,200	11,761,100	-	-	-	11,761,100	(18,100)	-0.2%	-	-
<b>Total Cou</b>	ntywide Debt Fund (410) less reserves	11,779,200	11,761,100	-	-	-	11,761,100	(18,100)	-0.2%	-	-
Project	ed Ending Fund Balance						1,405,088				
Countywi	de Debt Fund (410) Total Bottom Line						13,166,188				
											_
Unincorp	orated Debt Fund (411)										
9300	Debt	6,679,788	10,281,588	-	-	-	10,281,588	3,601,800	53.9%	-	-
Total Unit	ncorporated Debt Fund (411) less reserves	6,679,788	10,281,588	-	-	-	10,281,588	3,601,800	53.9%	-	-
Project	ed Ending Fund Balance						1,607,644				
Unincorp	orated Debt Fund (411) Total Bottom Line						11,889,232				

Chng FY

Fund/Department	FY17 MidYear	FY18 Base	Enhance	Capital	Comp	FY18 Total	Chng FY17/18	Chng FY 17/18	Fund Pos MY17	Fund Pos FY18
Tax Funds Grand Total										
Operations	606,458,289	583,609,732	14,459,024	2,938,948	5,631,706	606,639,410	181,121	0.0%	#REF!	4,547
Projected Ending Fund Balance						78,512,297				
Tax Funds Total Bottom Line						685,151,707				
Special Revenue Funds										
Development Fund (201)										
5100 Planning & Sustainability	7,348,445	6,644,784	558,020	-	55,038	7,257,842	(90,603)	-1.2%	53	54
Total Development Fund (201) less reserves	7,348,445	6,644,784	558,020	-	55,038	7,257,842	(90,603)	-1.2%	53	54
Projected Ending Fund Balance						10,950,692				
Development Fund (201) Total Bottom Line						18,208,534				
DCTV/PEG Fund (203)										
0100 DCTV / PEG Fund	1,356,863	626,074	-	-	-	626,074	(730,789)	-53.9%	1	1
Total PEG (Cable TV) (203) less reserves	1,356,863	626,074	-	-	-	626,074	(730,789)	-53.9%	1	1
Projected Ending Fund Balance						205,120				
DCTV/PEG Fund (203) Total Bottom Line						831,194				
					·					·
County Jail Fund (204)										
10000 Fund Cost Centers	1,269,500	1,242,000	-	-		1,242,000	(27,500)	-2.2%	-	-
Total County Jail Fund (204) less reserves	1,269,500	1,242,000	-	-	-	1,242,000	(27,500)	-2.2%	-	-
Projected Ending Fund Balance						-				
County Jail Fund (204) Total Bottom Line						1,242,000				
Foreclosure Registry Fund (205)										
TBD Beautification	257,914	253,137	-	-	-	253,137	(4,777)	-1.9%	-	-
Total Foreclosure Registry Fund (205) less reserves	257,914	253,137	-	-	-	253,137	(4,777)	-1.9%	-	-
Projected Ending Fund Balance						7,362				
Foreclosure Registry Fund (205) Total Bottom Line						260,499				

Fund/Department	FY17 MidYear	FY18 Base	Enhance	Capital	Comp	FY18 Total	Chng FY17/18	Chng FY 17/18	Fund Pos MY17	Fund Pos FY18
Victim Assistance Fund (206)										
3100 Victims Assistance	1,003,765	907,264	-	-	-	907,264	(96,501)	-9.6%	-	-
Total Victim Assistance Fund (206) less reserves	1,003,765	907,264	-	-	-	907,264	(96,501)	-9.6%	-	-
Projected Ending Fund Balance						-				
Victim Assistance Fund (206) Total Bottom Line						907,264				
Recreation Fund (207)										
6200 Recreation	1,107,571	1,134,372	-	-	-	1,134,372	26,801	2.4%	-	-
Total Recreation Fund (207) less reserves	1,107,571	1,134,372	-	-	-	1,134,372	26,801	2.4%	-	-
Projected Ending Fund Balance						-				
Recreation Fund (207) Total Bottom Line						1,134,372				
Juvenile Services Fund (208)										
3400 Juvenile Court	94,332	101,593	-	-	-	101,593	7,261	7.7%	-	-
Total Juvenile Services Fund (208) less reserves	94,332	101,593	-	-	-	101,593	7,261	7.7%	-	-
Projected Ending Fund Balance						-				
Juvenile Services Fund (208) Total Bottom Line						101,593				
Drug Abuse Treatment Fund (209)										
2500 Drug Abuse	396,412	297,147	-	-	-	297,147	(99,265)	-25.0%	-	-
Total Drug Abuse Treatment Fund (209) less reserv	396,412	297,147	-	-	-	297,147	(99,265)	-25.0%	-	-
Projected Ending Fund Balance						-				
Drug Abuse Treatment Fund (209) Total Bottom Lir	ne					297,147				
Street Lights Fund (211)										
5400 Transportation (Public Works)	6,139,133	6,147,007	-	-	1,814	6,148,821	9,688	0.2%	1	1
Total Street Lights Fund (211) less reserves	6,139,133	6,147,007	-	-	1,814	6,148,821	9,688	0.2%	1	1
Projected Ending Fund Balance						898,345				
Street Lights Fund (211) Total Bottom Line						7,047,166				
Speed Humps Fund (212)										
5700 Public Works - Roads & Drainage	328,656	333,846	-	-	-	333,846	5,190	1.6%	2	2
Total Speed Humps Fund (212) less reserves	328,656	333,846	-	-	-	333,846	5,190	1.6%	2	2
Projected Ending Fund Balance										

Fund/Department	FY17 MidYear	FY18 Base	Enhance	Capital	Comp	FY18 Total	Chng FY17/18	Chng FY 17/18	Fund Pos MY17	Fund Pos FY18
Speed Humps Fund (212) Total Bottom Line						1,566,457				
	•									•
E-911 Fund (215)										
02600 E-911	15,608,583	12,207,694	762,744	-	107,631	13,078,069	(2,530,514)	-16.2%	123	124
Total E-911 Fund (215) less reserves	15,608,583	12,207,694	762,744	-	107,631	13,078,069	(2,530,514)	-16.2%	123	124
Projected Ending Fund Balance						-				
E-911 Fund (215) Total Bottom Line						13,078,069				
Hotel/Motel Tax Fund (275)										
100000 Hotel/Motel Tax	7,650,000	4,062,500	50,000	-	-	4,112,500	(3,537,500)	-46.2%	-	-
Total Hotel/Motel Fund (275) less reserves	7,650,000	4,062,500	50,000	-	-	4,112,500	(3,537,500)	-46.2%	-	-
Projected Ending Fund Balance						887,500				
Hotel/Motel Tax Fund (275) Total Bottom Line						5,000,000				
Rental Car Tax Fund (280)										
10000 Rental Car Tax	705,875	1,091,000	-	-	-	1,091,000	385,125	54.6%	-	-
Total Rental Car Tax Fund (280) less reserves	705,875	1,091,000	-	-		1,091,000	385,125	54.6%	-	-
Projected Ending Fund Balance						34,440				
Rental Car Tax Fund (280) Total Bottom Line						1,125,440				
Special Revenue Funds Grand Total										
Operations	43,267,049	35,048,418	1,370,764	-	164,483	36,583,665	(6,683,384)	-15.4%	180	182
Projected Ending Fund Balance						14,216,070				
Special Revenue Funds Total Bottom Line						50,799,735				
Enterprise Funds										
Enterprise Funds Water & Sewer Operating Fund (511)										
02100 Finance	11,172,287	10,315,950	1,460,845		40,384	11,817,179	644,892	5.8%	71	65
08000 Water & Sewer	145,938,423	141,339,994	2,333,319	_	847,921	144,521,234	(1,417,189)	-1.0%	730	687
08000 Water & Sewer	35,000,000	24,110,687	2,333,313	- -	-	24,110,687	(10,889,313)	-1.0% -31.1%	-	-
08000 Transfer K&E  08000 Transfer Sinking Fund	66,044,649	65,984,096	-	_	-	65,984,096	(60,553)	-0.1%	_	_
55555 Hansier Sinking Fund	00,044,043	33,304,030				03,307,030	(00,000)	0.170		

752

801

-4.5%

(11,722,163)

Total Water & Sewer Operating Fund (511) less res

3,794,164

888,305

246,433,196

258,155,359

241,750,727

Fund/Department	FY17 MidYear	FY18 Base	Enhance	Capital	Comp	FY18 Total	Chng FY17/18	Chng FY 17/18	Fund Pos MY17	Fund Pos FY18
Projected Ending Fund Balance						79,469,692				
Water & Sewer Operating Fund (511) Total Bottom	Line					325,902,888				
Watershed Sinking Fund (514)										
08000 Watershed (less Reserves)	66,044,649	65,984,094	-	_	-	65,984,094	(60,555)	-0.1%	_	-
Total Watershed Sinking Fund (514) less reserves	66,044,649	65,984,094	-	-	-	65,984,094	(60,555)	-0.1%	-	-
Projected Ending Fund Balance						2				
Watershed Sinking Fund (514) Total Bottom Line						65,984,096				
Constation Operating Fund (F.41)										
Sanitation Operating Fund (541)  08100 Sanitation (Less Transfers to CIP)	67,554,679	63,192,487	_	_	_	63,192,487	(4,362,192)	-6.5%	617	575
08100 Sanitation (Transfer to CIP)	1,500,000	05,192,467	-	3,127,575	- 876,916	4,004,491	2,504,491	-6.5% 167.0%	-	3/3
Total Sanitation Operating Fund (541) less reserves	<u> </u>	63,192,487	-	3,127,575	876,916	67,196,978	(1,857,701)	-2.7%	617	575
Projected Ending Fund Balance	03,034,073	03,132,467	<u> </u>	3,127,373	870,910	8,130,399	(1,837,701)	-2.7/0	017	373
Sanitation Operating Fund (541)Total Bottom Line						75,327,377				
Samtation Operating rund (541) Total Bottom Line						13,321,311				
Airport Operating Fund (551)										
08200 Airport (Operations)	2,747,840	2,869,259	41,234	-	30,853	2,941,346	193,506	7.0%	23	24
08200 Airport (Transfer to CIP)	4,000,000	2,250,000	-	-		2,250,000	(1,750,000)	-43.8%	-	-
Total Airport Operating Fund (551) less reserves	6,747,840	5,119,259	41,234	-	30,853	5,191,346	(1,556,494)	-23.1%	23	24
Projected Ending Fund Balance						2,193,094				
Airport Operating Fund (551) Total Bottom Line						7,384,440				
Chamber On a string Ford (FOA)										
Stormwater Operating Fund (581)  06700 Stormwater (Operations)	22 511 156	20.126.605	2 612 770		112 770	22.962.244	(647.012)	2.00/	119	110
06700 Stormwater (Operations) 06700 Stormwater (Transfer/Capital)	23,511,156 2,500,000	20,136,695	2,613,770	2,000,000	112,779	22,863,244 2,000,000	(647,912) (500,000)	-2.8% -20.0%	119	118
Total Stormwater Operating Fund (581) less reserve		20,136,695	2,613,770		112,779	24,863,244	(1,147,912)	-20.0%	119	118
Projected Ending Fund Balance	20,011,150	20,130,095	2,013,770	2,000,000	112,779	2,158,465	(1,147,912)	-4.4%	119	110
Stormwater Operating Fund (581) Total Bottom Lin	•					27,021,709				
Stormwater Operating Fund (581) Total Bottom Lin	е					27,021,709				
Enterprise Funds Grand Total										
Operations	426,013,683	396,183,262	6,449,168	5,127,575	1,908,853	409,668,858	(16,344,825)	-3.8%	1,560	1,469
Projected Ending Fund Balance						91,951,652				
Enterprise Funds Total Bottom Line						501,620,510				

Fund/Department	FY17 MidYear	FY18 Base	Enhance	Capital	Comp	FY18 Total	Chng FY17/18	Chng FY 17/18	Fund Pos MY17	Fund Pos FY18
Internal Services Fund										
Fleet - Vehicle Maintenance Fund (611)										
01200 Fleet	31,370,000	29,639,013	-	-	100,987	29,740,000	(1,630,000)	-5.2%	141	152
Total Fleet - Vehicle Maint. Fund (611) less reserves	31,370,000	29,639,013	-	-	100,987	29,740,000	(1,630,000)	-5.2%	141	152
Projected Ending Fund Balance						-				
Fleet - Vehicle Maint. Fund (611) Total Bottom Line						29,740,000				
Vehicle Replacement Fund (621)										
01300 Fleet	48,785,178	76,300,971		-		76,300,971	27,515,793	56.4%	-	-
Total Vehicle Replacement Fund (621) less reserves	48,785,178	76,300,971	-	-	-	76,300,971	27,515,793	56.4%	-	-
Projected Ending Fund Balance					_	2,323,131				
Vehicle Replacement Fund (621) Total Bottom Line						78,624,102				
Dial Managament Fund (C21)										
Risk Management Fund (631) 01000 Risk	105,340,585	105,800,921	55,471		14 417	105 970 900	530,224	0.5%	13	11
Total Risk Management Fund (631) less reserves	105,340,585	105,800,921	55,471	-	14,417	105,870,809 105,870,809	530,224	0.5%	13	11
Projected Ending Fund Balance	105,540,565	103,800,921	33,471	-	14,417	14,861,191	330,224	0.5%	13	11
Risk Management Fund (631) Total Bottom Line						120,732,000				
Kisk Management Fund (031) Total Bottom Line						120,732,000				
Workers Compensation Fund (632)										
01000 Workers Comp	6,224,065	6,427,870	66,838	_	5,292	6,500,000	275,935	4.4%	4	5
Total Workers Compensation Fund (631) less reserv	6,224,065	6,427,870	66,838	-	5,292	6,500,000	275,935	4.4%	4	5
Projected Ending Fund Balance	0,22 1,000	0,127,070			5,252	-	273,300	,	<u> </u>	
Workers Compensation Fund (632) Total Bottom Lir	ne					6,500,000				
——————————————————————————————————————						2,222,222				
Internal Services Funds Grand Total										
Operations	191,719,828	218,168,775	122,309	-	120,696	218,411,780	26,691,952	13.9%	158	168
Projected Ending Fund Balance						17,184,322				
Internal Services Funds Total Bottom Line						235,596,102				
	·		·		·		·		· ·	<del></del>

Fund/Department	FY17 MidYear	FY18 Base	Enhance	Capital	Comp	FY18 Total	Chng FY17/18	Chng FY 17/18	Fund Pos MY17	Fund Pos FY18
Revenue Bonds Lease Payment Funds										
Building Authority (Juvenile) Lease Payments (412)										
9300 Debt	3,728,754	3,723,483	-	-	-	3,723,483	(5,271)	-0.1%	-	-
Total Building Authority Lease Payment (412) less r	3,728,754	3,723,483	-	-	-	3,723,483	(5,271)	-0.1%	-	-
Projected Ending Fund Balance						100,000				
Building Authority Lease Payments (412) Total Botto	om Line					3,823,483				
Public Safety & Judicial Facility Authority Fund (413)										
9300 Debt	1,612,844	2,663,244	-	-	-	2,663,244	1,050,400	65.1%	-	-
Total Pub Safe & Jud Fac Authority (413) less reserv	1,612,844	2,663,244	-	-	-	2,663,244	1,050,400	65.1%	-	-
Projected Ending Fund Balance						94,600				
Pub Safe & Jud Fac Authority (413) Total Bottom Lin	е					2,757,844				
Helen Dedougles and Area of Devide Found (44.4)										
Urban Redevelopment Agency Bonds Fund (414) 9300 Debt	726,709	715,073				715,073	(11.636)	-1.6%		
	· · · · · · · · · · · · · · · · · · ·	· · · · · · · · · · · · · · · · · · ·	-	-	-		(11,636)		-	-
Total Urban Redev Agency Bonds (414) less reserve Projected Ending Fund Balance	726,709	715,073	-		-	715,073	(11,636)	-1.6%	-	
Urban Redev Agency Bonds (414) Total Bottom Line						100,000 815,073				
Orban Redev Agency Bonds (414) Total Bottoni Line						615,075				
Revenue Bond Funds Grand Total										
Operations	6,068,307	7,101,800	-	-	-	7,101,800	1,033,493	17.0%	-	-
Projected Ending Fund Balance						294,600				
Revenue Bond Funds Total Bottom Line						7,396,400				
Operating Funds Grand Total										
Operating Funds Only	1,273,527,156	1,240,111,987	22,401,265	8,066,523	7,825,738	1,278,405,513	4,878,357	0.4%	#REF!	6,366
Projected Ending Fund Balance		. , , -	, ,			202,158,941	, , ,			
Operating Funds Total Bottom Line						1,480,564,454				
						, , , , - ,				

		DeKalb County,	Georgia - Tax Fur	nds Rolls Up			
FY18 Original (Dec 15)	Starting	Revenue	Expenses	Ending	Gain/(Use)	Months	One Month
General Fund (100)	34,912,280	345,128,278	333,817,564	46,222,994	11,310,714	1.66	27,818,130
Fire (270)	6,004,940	67,069,813	67,113,575	5,961,178	(43,762)	1.07	5,592,798
Designated (271)	4,772,411	37,717,494	38,025,901	4,464,004	(308,407)	1.41	3,168,825
Unincorp (272)	2,032,854	17,375,310	18,377,085	1,031,079	(1,001,775)	0.67	1,531,424
Hospital (273)	754,308	21,580,147	20,499,077	1,835,378	1,081,070	1.07	1,708,256
Police (274)	23,272,563	99,475,889	103,458,557	19,289,895	(3,982,668)	2.24	8,621,546
Countywide Bond (410)	1,319,264	11,846,924	11,761,100	1,405,088	85,824	1.43	980,092
Unincorp Bond (411)	1,718,554	10,170,678	10,281,588	1,607,644	(110,910)	1.88	856,799
Total Tax Funds	74,787,174	610,364,533	603,334,447	81,817,260	7,030,086	1.63	50,277,871
Active Funds Only	70,995,048	566,766,784	560,792,682	76,969,150	5,974,102	1.65	46,732,724
Police/Desig/Uni Funds	30,077,828	154,568,693	159,861,543	24,784,978	(5,292,850)	1.86	13,321,795
FY18 Amended	Starting	Revenue	Expenses	Ending	Gain/(Use)	Months	One Month
General Fund (100)	34,912,280	345,128,278	335,358,387	44,682,171	9,769,891	1.60	27,946,532
Fire (270)	6,004,940	67,069,813	67,764,487	5,310,266	(694,674)	0.94	5,647,041
Designated (271)	4,772,411	35,842,494	38,156,849	2,458,056	(2,314,355)	0.77	3,179,737
Unincorp (272)	2,032,854	19,250,310	18,393,605	2,889,559	<i>856,705</i>	1.89	1,532,800
Hospital (273)	754,308	21,580,147	20,499,077	1,835,378	1,081,070	1.07	1,708,256
Police (274)	23,272,563	99,475,889	104,424,317	18,324,135	(4,948,428)	2.11	8,702,026
Countywide Bond (410)	1,319,264	11,846,924	11,761,100	1,405,088	85,824	1.43	980,092
Unincorp Bond (411)	1,718,554	10,170,678	10,281,588	1,607,644	(110,910)	1.88	856,799
Total Tax Funds	74,787,174	610,364,533	606,639,410	78,512,297	3,725,123	1.55	50,553,284
Active Funds Only	70,995,048	566,766,784	564,097,645	73,664,187	2,669,139	1.57	47,008,137
Police/Desig/Uni Funds	30,077,828	154,568,693	160,974,771	23,671,750	(6,406,078)	1.76	13,414,564

CIP Request No.	Project Description	FY2018 Planned	FY2018 Requests	FY2018 Recommended
2017-100	ROADS AND DRAINAGERoad Resurfacing [LMIG Match]	2,000,000		982,453
2015-041	TRANSPORTATIONConstruction (road widening at Turner Hill Road)	1,800,000		To be reviewed with SPLOST
2017-118	TRANSPORTATIONRedan Rd @ S. Stone Mountain [traffic signal installation]	300,000		To be reviewed with SPLOST
2017-120	TRANSPORTATIONRail Road Preemption Installation	600,000		To be reviewed with SPLOST
2017-122	TRANSPORTATIONS. River Trail [phase V trail expansion]	400,000		To be reviewed with SPLOST
HOST		5,100,000	-	982,453
2017-004 / 2018-017	CLERK OF SUPERIOR COURTCourt Mgmt Systm (Year 4 of 5)	267,447	537,782	537,782
2018-022	CHILD ADVOCATEVehicles (2) for field investigations.		46,400	Included in Vehicle Purchasing Fund
2018-020	DISTRICT ATTORNEYPurchase of 18 vehicles.		382,086	-
2018-021	DISTRICT ATTORNEYPurchase of 15 computers.		22,585	-
2015-004 / 2018-003	FACILITIES MANAGEMENTVarious locations [backflow preventers installations]	150,000	300,000	-
2015-005 / 2018-003	FACILITIES MANAGEMENTBldg Automation Systems Upgrades	200,000	475,000	-

CIP Request No.	Project Description	FY2018 Planned	FY2018 Requests	FY2018 Recommended
2018-004	HUMAN RESOURCESHR Peoplesoft upgrade (HR, Risk Mgmt & Payroll)		6,178,970	-
2018-005	HUMAN RESOURCESCustomer service training space.		60,000	-
2018-032	HUMAN SERVICESDistrict 4 Senior Center construction 4875 Elam Rd, St Mtn		5,125,763	Review for alternative funding source
2017-033 / 2018-008 / 2018-004	INNOVATION TECHNOLOGYHR Peoplesoft upgrade (HR, Risk Mgmt & Payroll)	500,000	6,000,000	Not rec to fund planned amount at this time
2017-034 / 2018-006	INNOVATION TECHNOLOGY CRM Cloud Migration Phase III \$290,000 On behalf of: Citizen Help dept.	290,000	290,000	Funded by BOC on Dec 12th (Agenda# 2017-1198)
2018-007	INNOVATION TECHNOLOGYActive Directory replacement \$525,000 On behalf of: enterprise-wide.		525,000	525,000
2018-009	INNOVATION TECHNOLOGYOpen Records Request Mgt system \$100,000 On behalf of: Law Dept./enterprise-wide		100,000	-
2018-010	INNOVATION TECHNOLOGY Data Backup System \$500,000 On behalf of: IT dept./enterprise-wide		500,000	-

CID D		F3/2010	EN/2010	
CIP Request No.	Project Description	FY2018 Planned	FY2018 Requests	FY2018 Recommended
2018-011	INNOVATION TECHNOLOGYLearning Mgt. System \$57,000 On behalf of: Ethics Office/HR Dept./enterprise-wide	Trainieu	57,000	-
2018-012	INNOVATION TECHNOLOGYCRM Cloud Migration Phase III \$300,000 On behalf of: Citizen Help dept.		300,000	290,000
2018-013	INNOVATION TECHNOLOGYOdyssey Enhancements - Juvenile Ct \$1,205,622 On behalf of: IJIS Community		1,205,622	-
2018-014	INNOVATION TECHNOLOGYVoice Mail System upgrade/replacement \$600,000 On behalf of: IT dept./enterprise-wide		600,000	-
2017-048	LAWWeb-based case management software.		40,000	Included in Law operating budget
2018-025	LIBRARYInventory Control System (installation of sensor gates, tag readers pads at checkout/in stations) at 23 branches		1,200,000	-
2018-024	LIBRARYChamblee Libarary parking lot improvements (ADA & Safety)		400,000	200,000
2018-023	PROBATE COURTInstall card key access only on seven doors.		21,043	Included in Probate operating budget

CID Descript		EV/2010	EV/2010	
CIP Request No.	Project Description	FY2018 Planned	FY2018 Requests	FY2018 Recommended
2017-103	SHERIFF Jail Mangement System [Odyssey]	810,116	Requests	FY17 amount not spent as of
2017 100	orizzuri jun mungement oyotem [ouyosey]	010,110		Nov 2017, review at midyear
				for additional funding.
				O
2017-104 /	SHERIFFReplacement of: Fire pump, boilers,	296,400	1,000,000	FY17 amount not spent as of
2018-015	transport gates, chillers, HVAC, inmate washer/dryers			Nov 2017, review at midyear
				for additional funding.
2018-019	STATE COURTReplace 23 in-car Toughbooks		78,200	Included in State Court
	(\$23,700 of internal funding).			Operating budget
2017-110	SUPERIOR COURTCourtroom Remodel	250,000		To be reviewed with
	[Architectural Design]			SPLOST
General		2,763,963	25,445,451	1,552,782
2017 027		750,000		m 1 · 1 · 1
2017-026	FIREFire & Recue - Equipment (purchase rapid	750,000		To be reviewed with
	respnse units)			SPLOST
2015-002-P	PLANNINGHansen Project Dox Year 4 of 5	99,085	74,899	74,899
Fire		849,085	74,899	74,899
2015-002-P	PLANNINGHansen Project Dox Year 4 of 5	377,210	328,814	328,814
2018-049	STATE (TRAFFIC) COURTSmart Screens - software	377,210	35,000	Included in State Court
2010-049	for check-in, information, and payments outside of		33,000	Operating budget
	courtroom.			Operating budget
UnIncorporate	ed	377,210	363,814	328,814

CIP Request No.	t Project Description FY2018 Planned		FY2018 Requests	FY2018 Recommended
2017-094	POLICETraining Facility [construction of a new facility]	1,500,000		To be reviewed with SPLOST
2017-095	POLICEEast Precient [bldg rennovation]	664,835		To be reviewed with SPLOST
2017-096 / 2018-053	POLICEWest Exchange Place [bldg rennovation]	235,165		To be reviewed with SPLOST
2018-052	POLICEScanner - microfilm and microfiche workstation.		180,000	-
2018-054	POLICEBallistic identification acquisition station.		350,000	-
Police		2,400,000	530,000	-
Tax Fund		11,490,258	26,414,164	2,938,948
2015-002-P	PLANNINGHansen Project Dox Year 4 of 5	250,634	314,379	314,379
Development		250,634	314,379	314,379
2017-014	EMERGENCY TELEPHONE SYSTEM (E911) CAD System (Project # 104420.8460.541202.01.601823).	5,342,625	-	1,284,898
2018-058	EMERGENCY TELEPHONE SYSTEM (E911) Phone System Upgrade		273,000	-

CIP Request No.	Project Description	FY2018 Planned	FY2018 Requests	FY2018 Recommended
2018-059	EMERGENCY TELEPHONE SYSTEM (E911) Network Switches		105,000	_
2018-060	EMERGENCY TELEPHONE SYSTEM (E911) Dispatch System		230,000	-
2018-061	EMERGENCY TELEPHONE SYSTEM (E911) Netmotion System Upgrades		71,000	-
E-911 (Emerge	ency Telephone System Fund)	5,342,625	-	1,284,898
2015-002-P 2018-001	PLANNINGHansen Project Dox Year 4 of 5 LAWOutside counsel for Watershed Management	112,960 -	108,695 1,200,000	108,695 Paid in Consent Decree
	consent decree.			funding
Water & Sewe	er	112,960	1,308,695	108,695
2015-002-S	SANITATIONBldg Modification/Relocation of staff at Fairlake DriveLot S	1,200,000		Dept request no longer needed
2015-005-S	SANITATIONConstruction - Trailers at Leroy Scott Dr	1,500,000		Dept request no longer needed
2015-006-S	SANITATIONWard Lake Redevelopment Admin Bldg	500,000		Dept request no longer needed
2018-055-1/20	1 SANITATIONEnvironmental monitoring - Oasis (year 1 of 4).	1,000,000	1,000,000	1,227,575
2018-055-2/20	1 SANITATIONEngineering contract (services related to landfill operations and solid waste management).	650,000	1,000,000	1,000,000

CIP Request No.	Project Description	Project Description FY2018 FY2018 Planned Requests		FY2018 Recommended
2018-055-3	SANITATIONTrailer at Seminole landfill and North Collections Lot.		200,000	200,000
2018-055-7	SANITATIONOne Double wide modular trailer for admin staff @ Seminole Rd.			100,000
2018-055-4	SANITATIONCNG fuel station (fuel for the division's collection trucks)		200,000	200,000
2018-055-5	SANITATIONRepairs and renovations at Fleet building.	300,000		300,000
2018-055-6	SANITATIONNorth Lot modifications.		200,000	100,000
Sanitation		4,850,000	2,900,000	3,127,575
2017-001	AIRPORTTransfer to CIP		4,000,000	2,250,000
Airport		-	4,000,000	2,250,000
2018-056	STORMWATERBasin Study (Briarlake, Orion Drive, Gresham Ave and other projects including grant match)	-	4,000,000	2,000,000
2018-057	STORMWATERU.S. Geological Survey, water quality monitoring	-	4,000,000	-
Stormwater		-	8,000,000	2,000,000
<b>Grand Total</b>		22,046,477	42,937,238	12,024,495

DeKalb County, Georgia - FY18 Authorized Position Change (Full Time)								
ditions- Fu	ıll-time							
Fund	Department	Cost Center # (Current)	Cost Center # (New)	Start Date	Title	Job Code	Count	Action
551	Airport	08220		4/1/2018	Crew Worker	99105	1	New position
100	CEO	00150		1/1/2018	Translator/Interpreter	TBD	1	New position
100	CEO	00150		1/1/2018	International Affairs Coordinator	TBD	1	New position
100	CEO	00150		1/1/2018	Producer	01110	1	New position
100	DEMA	04410		1/1/2018	Emergency Management Specialist	49020	2	New position
100	Facilities	01120		1/1/2018	Facilities Supervisor	11015	1	New position
100	Facilities	01120		4/1/2018	Grounds Maintenance Worker	61250	2	New position
100	HR	01510		4/1/2018	HR Specialist	15070	1	New position
100	Juvenile Court	03410		5/1/2018	Judicial Calendar Clerk	33130	1	New position
100	Juvenile Court	03410		5/1/2018	Judicial Assistant	33080	1	New position
100	Juvenile Court	03410		5/1/2018	Tribunal Technician	34120	1	New position
100	Juvenile Court	03410		5/1/2018	Judicial Law Clerk	33100	2	New position
100	Library	06820		4/1/2018	Library Specialist Sr	68050	1	New position
100	Library	06820		4/1/2018	Librarian	68040	1	New position
100	Library	06820		4/1/2018	Librarian Senior	68030	1	New position
100	Library	06820		4/1/2018	Library Specialist	68060	1	•
100	Library	06820		4/1/2018	Library Tech	68070	4	New position
100	Magistrate Court	04810		5/1/2018	Judicial Law Clerk	33100	1	•
201	Planning	05150		4/1/2018	Administrative Specialist	99015	1	New (2-yr term
201	Planning	05130		4/1/2018	Engineer Review Officer	51155	1	New (2-yr term
201	Planning	05130		1/1/2018	Engineer Review Officer Senior	51150	1	New position
201	Planning	05110		4/1/2018	Customer Service Administrator	80950		
201	Planning	05130		4/1/2018	Permit Technician	51065	1	•
272	State Court (Traffic)	03711		4/1/2018	Departmental Information Technology Specialist	99555	1	New position
272	State Court (Traffic)	03711		4/1/2018	Court Support Supervisor I	33030	1	•
271	Transportation	05407		1/1/2018	Principal Engineer	99460	1	New position
511	Water & Sewer	08003		4/1/2018	Warehouse Supervisor	57210	1	New position
511	Water & Sewer	08003		4/1/2018	Supply Specialist	57210	1	New position
511	Water & Sewer	08033		4/1/2018	General Foreman	99150	1	•
511	Water & Sewer	08037			Construction Inspector	99440		•
511	Water & Sewer	08037		4/1/2018	Crew Workers	99440		•
				4/1/2018				New position
511	Water & Sewer	08037		4/1/2018	Heavy Equipment Operator	99125	1	
511	Water & Sewer	08037		4/1/2018	Equipment Operator, Senior	99120	1	
511	Water & Sewer	02132		5/1/2018	Collections Analyst	21170		New position
						Total	46	
ınsfers & F	Reclassifications							
Fund	New (Old) Dept	Cost Center # (Current)	Cost Center # (New)	Start Date	Title	Job Code	Count	Action
272	Planning	05181		4/1/2018	Acctg Tech Sr (#00083) to Accountant Sr	21025	1	Reclassify
00 to 274	Police	04601	04660	1/1/2018	Administrative Assistant	09920		Transfer
00 to 632	Finance to Risk Mgmt	2160	01010	1/1/2018	Administrative Specialist	99015		Transfer
511	Water & Sewer	08024	08025	1/1/2018	Assistant Lab Supervisor (#00679)	80720		Transfer
				, -,	The state of the s	Total	4	

### **DeKalb County, Georgia - 2018 Vehicle Replacement Schedule**

Fund/Department		Department Category		Count Type
Tax Funds				
General (100)				
04000	CHILD ADVOCATES OFFICE	Automobile	44,000	Addition
04400	DEMA (EMERGENCY MGMT)	Command Bus	415,655	1 Addition
03900	DISTRICT ATTORNEY	Automobile, Sedan, Administrative	90,000	4 Replacement
01100	FACILITIES MANAGEMENT	Truck, Pickup, 1 Ton	35,000	1 Replacement
		Truck, Pickup, 3/4 Ton	45,500	1 Replacement
		Truck, Van, Cargo, 1 Ton	32,500	1 Replacement
04300	MEDICAL EXAMINER	Automobile, Sedan, Police Package	27,000	1 Replacement
03200	SHERIFF'S OFFICE	Automobile, Sedan, Administrative	302,000	8 Replacement
		Automobile, Sedan, Police Package	37,750	1 Replacement
otal Genera	l Fund (100) Total Bottom Line		1,029,405	18

04900	FIRE & RESCUE SERVICES	Ambulance	980,000	3 Replacement
		Automobile, Sport Utility	77,500	2 Replacement
		Automobile, Station Wagon	34,500	1 Replacement
		Fire Truck, Ladder	1,550,000	1 Replacement
		Fire Truck, Misc	1,300,000	1 Replacement
		Fire Truck, Pumper	1,860,000	3 Replacement
		Truck, Pickup, 1/2 Ton	35,000	1 Replacement
e Fund (27	70) Total Bottom Line		5,837,000	12

Designated F	und (271)			
06100	PARKS	ATV-All Terrain Vehicle	32,000	2 Replacement
		Chipper	46,000	2 Replacement
		Miscellaneous Equipment	12,000	1 Replacement
		Mower	266,000	8 Replacement
		Rake	54,000	3 Replacement
		Skidsteer	137,000	2 Replacement
		Tractor Industrial	25,000	1 Replacement
		Tractor, Crawler	230,000	1 Replacement
		Tractor, Loader, Back Hoe	50,000	1 Replacement
		Trailer	114,000	7 Replacement
		Truck, Pickup, 1 Ton	50,000	1 Replacement
		Truck Van, 15 Passenger	136,000	4 Addition
05700	PUBLIC WORKS - ROADS A	AND DRAIN, Roller	195,000	3 Replacement
		Trailer	136,000	12 Replacement
		Vacuum Sweeper	78,000	1 Replacement
Designated F	und (271) Total Bottom Line		1,561,000	49

Unincorporated Fund (272)						
05800	BEAUTIFICATION	Mower	190,000	2 Replacement		
		Tractor, Bush Hog	95,000	1 Replacement		
		Truck, Pickup, 1/2 Ton	118,500	3 Replacement		
Unincorporated Fund (272) Total Bottom Line 403,500 6						

### **DeKalb County, Georgia - 2018 Vehicle Replacement Schedule**

und/Departi	ment	Category	Cost	Count Type
ax Funds				
)-l: Fl /	274\			
Police Fund (2 04600	Police	Automobile, Sedan, Administrative	202.425	12 Danlasaman
04600	Police	• •	292,425	13 Replacemen
		Automobile, Sedan, Police Package Automobile, Sport Utility	532,500	15 Replacemen
Polico Fund /	274) Total Bottom Line	Automobile, Sport Othity	22,500 847,425	1 Replacemen
rolice Fund (2	274) Total Bottom Line		847,425	29
Tax Funds Gr	and Total			
Operations	5		9,678,330	114
Water & Sew	er Operating Fund (511)	Automohile Sedan Administrative	687,996	29 Addition
		Automobile, Sedan, Administrative	687,996 275,000	29 Addition 1 Replacemen
Water & Sew	er Operating Fund (511)	Excavator	275,000	29 Addition 1 Replacemen 2 Addition
Nater & Sew	er Operating Fund (511)	·	•	1 Replacemen
Water & Sew	er Operating Fund (511)	Excavator Tractor Industrial	275,000 30,000	1 Replacemen 2 Addition
Nater & Sew	er Operating Fund (511)	Excavator Tractor Industrial Tractor, Loader, Back Hoe	275,000 30,000 95,000	<ul><li>1 Replacemen</li><li>2 Addition</li><li>1 Replacemen</li></ul>
Nater & Sew	er Operating Fund (511)	Excavator Tractor Industrial Tractor, Loader, Back Hoe Truck, C&C, 12 Yard Dump Truck, C&C, 5 Yard Dump, 6 Yard Dump	275,000 30,000 95,000 160,000	1 Replacemen 2 Addition 1 Replacemen 1 Replacemen
Nater & Sew	er Operating Fund (511)	Excavator Tractor Industrial Tractor, Loader, Back Hoe Truck, C&C, 12 Yard Dump	275,000 30,000 95,000 160,000 230,000	1 Replacemen 2 Addition 1 Replacemen 1 Replacemen 2 Replacemen
	er Operating Fund (511)	Excavator Tractor Industrial Tractor, Loader, Back Hoe Truck, C&C, 12 Yard Dump Truck, C&C, 5 Yard Dump, 6 Yard Dump Truck, C&C, Maintenance Body	275,000 30,000 95,000 160,000 230,000 204,000	1 Replacemen 2 Addition 1 Replacemen 1 Replacemen 2 Replacemen 3 Replacemen
Water & Sew	er Operating Fund (511)	Excavator Tractor Industrial Tractor, Loader, Back Hoe Truck, C&C, 12 Yard Dump Truck, C&C, 5 Yard Dump, 6 Yard Dump Truck, C&C, Maintenance Body Truck, C&C, Service Body	275,000 30,000 95,000 160,000 230,000 204,000 1,028,000	1 Replacemen 2 Addition 1 Replacemen 1 Replacemen 2 Replacemen 3 Replacemen 8 Replacemen
Water & Sew	er Operating Fund (511)	Excavator Tractor Industrial Tractor, Loader, Back Hoe Truck, C&C, 12 Yard Dump Truck, C&C, 5 Yard Dump, 6 Yard Dump Truck, C&C, Maintenance Body Truck, C&C, Service Body Truck, Pickup	275,000 30,000 95,000 160,000 230,000 204,000 1,028,000 1,093,745	1 Replacemen 2 Addition 1 Replacemen 1 Replacemen 2 Replacemen 3 Replacemen 8 Replacemen 39 Addition

8100 SANITATION	Compost Equipment	400,000	1 Replacement
	Flood Light	10,000	1 Replacemen
	Miscellaneous Equipment	510,000	1 Replacemen
	Tractor, Dozer	950,000	1 Replacemen
	Truck, Grappler	2,150,000	7 Replacement
	Truck, Pickup, 3/4 Ton	180,000	4 Replacemen
	Truck, Refuse, C&C, Front Loader	1,980,000	6 Replacement
	Truck, Refuse, Fully Automated Trash Collectio	8,050,000	23 Replacement
	Truck, Van, 15 Passenger	45,000	1 Replacemen
	Truck,W/Roll-off Hoist 30 Ton Capacity	920,000	4 Replacement
ation Operating Fund (541)Total Bottom Line		15,195,000	49

Truck, Rodder, Vac Jet, Die

Truck, Van, 8 Passenger

Truck, Van, Cargo, 1 Ton

Water & Sewer Operating Fund (511) Total Bottom Line

Stormwater	Management Operating Fu	nd (581)		
06700	STORMWATER	Excavator	225,000	1 Replacement
		Tractor, Dozer	230,000	1 Replacement
		Tractor, Loader, Back Hoe	95,000	1 Replacement
		Trailer	136,500	7 Replacement
Stormwater	Management Operating Fu	nd (581) Total Bottom Line	686,500	10

3/1/2018 46

445,000

32,500

65,000

4,866,741

1 Replacement

1 Replacement

2 Replacement

102

### **DeKalb County, Georgia - 2018 Vehicle Replacement Schedule**

Fund/Department	Category	Cost	Count	Туре
Tax Funds				
Enterprise Funds Grand Total				
Operations		20,748,241	161	
Internal Consists Frond				
Internal Services Fund				
Vehicle Maintenance Fund (611)				
01200 FLEET MANAGEMENT	Automobile, Sedan, Administrative	45,000	2 R	eplacement
Vehicle Maintenance Fund (611) Total	Bottom Line	45,000	2	
Internal Services Funds Grand Total				
Operations		45,000	2	
All Funds Grand Total		30,471,571	277	

	Н	istory of D	eKalb C	County I	Millage	Rates				_		
		FY08	FY09	FY10	FY11	FY12	FY13	FY14	FY15	FY16	FY17	FY18 Prop
General		7.990	8.000	8.000	9.430	10.430	10.710	8.220	10.390	8.760	8.693	9.609
Hospital		0.840	0.960	0.960	0.880	0.940	0.800	0.800	0.890	0.740	0.740	0.764
Combined Countywide Operat	tional Rate	8.830	8.960	8.960	10.310	11.370	11.510	9.020	11.280	9.500	9.433	10.373
Include (except Decatur and A	ıtlanta):											
Fire		2.540	2.460	2.460	2.700	3.290	2.820	2.870	2.750	2.570	3.080	2.946
Include County Bonds for ever	ryone; Unincorporated if Unincorporated (e	exceptions for D	unwoody,	Brookhave	n, and Tuc	ker):						
Unincorporated Debt Service		1.450	1.370	1.370	0.940	1.720	1.920	1.670	0.630	0.010	0.367	0.461
Countywide Debt Service		0.510	0.570	0.570	0.870	0.700	-	0.010	0.010	0.480	0.427	0.342
Atlanta	Old Special Tax District	-	-	-	-	-	-	-	-	-	-	-
Avondale	Old Special Tax District	2.100	2.120	-	-	-	-	-	-	-	-	-
Brookhaven	Old Special Tax District	-	-	-	-	-	-	-	-	-	-	-
Chamblee	Old Special Tax District	0.850	0.860	-	-	-	-	-	-	-	-	-
Clarkston	Old Special Tax District	1.770	1.790	-	-	-	-	-	-	-	-	-
Decatur	Old Special Tax District	1.120	1.130	-	-	-	-	-	-	-	-	-
Doraville	Old Special Tax District	1.180	1.200	-	-	-	-	-	-	-	-	-
Dunwoody	Old Special Tax District	-	-	-	-	-	-	-	-	-	-	-
Lithonia	Old Special Tax District	1.840	1.860	-	-	-	-	-	-	-	-	-
Pine Lake	Old Special Tax District	2.100	2.120	-	-	-	-	-	-	-	-	-
Stone Mountain	Old Special Tax District	1.580	1.590	-	-	-	-	-	-	-	-	-
Stonecrest	Old Special Tax District	-	-	-	-	-	-	-	-	-	-	-
Tucker	Old Special Tax District	-	-	-	-	-	-	-	-	-	-	-
Unincorporated	Old Special Tax District	2.740	3.500	-	-	-	-	-	-	-	-	-
Atlanta	Parks	-	-	-	-	-	-	-	-	-	-	-
Avondale	Parks	-	-	0.180	-	-	-	-	-	-	-	-
Brookhaven	Parks	-	-	-	-	-	-	-	-	-	-	-
Chamblee	Parks	-	-	0.180	-	-	-	-	-	-	-	-
Clarkston	Parks	-	-	0.180	-	-	-	-	-	-	-	-
Decatur	Parks	-	-	0.180	-	-	-	-	-	-	-	-
Doraville	Parks	-	-	0.180	-	-	-	-	-	-	-	-
Dunwoody	Parks	-	-	-	-	-	-	-	-	-	-	-
Lithonia	Parks	-	-	0.180	0.200	0.140	0.160	0.200	0.210	0.317	0.124	0.124
Pine Lake	Parks	-	-	0.180	0.200	0.140	0.160	0.200	0.210	0.317	0.124	0.124
Stone Mountain	Parks	-	-	0.180	-	-	-	-	-	-	-	-
Stonecrest	Parks	-	-	-	-	-	-	-	-	-	0.931	0.931
Tucker	Parks	-	-	-	-	-	-	-	-	0.400	0.931	0.931
Unincorporated	Parks	-	-	0.180	0.200	0.140	0.320	0.490	0.400	0.400	0.931	0.931
Atlanta	Roads	-	-	-	-	-	-	-	-	-	-	-
Avondale	Roads	-	-	0.280	0.250	0.160	0.190	0.270	0.370	0.528	-	-

48

3/1/2018

		History of [	DeKalb (	County N	Millage	Rates						
		FY08	FY09	FY10	FY11	FY12	FY13	FY14	FY15	FY16	FY17	FY18 Prop
Brookhaven	Roads	-	-	-	-	-	-	-	-	-	-	-
Chamblee	Roads	-	_	0.280	0.250	0.160	0.190	0.270	0.370	_	-	-
Clarkston	Roads	_	-	0.280	0.250	0.160	0.190	0.270	0.370	0.528	-	-
Decatur	Roads	-	_	0.280	0.250	0.160	0.190	0.270	0.370	0.528	-	-
Doraville	Roads	_	-	0.280	0.250	0.160	0.190	0.270	0.370	0.528	-	-
Dunwoody	Roads	-	-	-	-	-	-	-	_	_	-	-
Lithonia	Roads	_	_	0.280	0.250	0.160	0.190	0.270	0.370	0.528	_	_
Pine Lake	Roads	-	-	0.280	0.250	0.160	0.190	0.270	0.370	0.528	-	-
Stone Mountain	Roads	_	-	0.280	0.250	0.160	0.190	0.270	0.370	0.528	-	_
Stonecrest	Roads	-	_	-	-	-	-	_	_	-	1.480	1.334
Tucker	Roads	_	_	_	_	_	_	_	_	1.900	1.480	1.334
Unincorporated	Roads	-	_	0.280	0.250	0.160	0.390	0.970	1.050	1.900	1.480	1.334
Atlanta	Police - Basic	-	-	-	-	-	-	-	-	-	-	-
Avondale	Police - Basic	-	_	1.590	1.370	1.320	2.470	-	_	-	-	-
Brookhaven	Police - Basic	-	_	-	-	-	-	-	_	_	-	-
Chamblee	Police - Basic	-	_	0.380	-	-	-	-	_	_	-	-
Clarkston	Police - Basic	-	_	1.280	1.110	1.080	2.040	1.760	1.550	1.421	0.572	0.572
Decatur	Police - Basic	-	-	0.640	-	-	-	-	-	-	-	-
Doraville	Police - Basic	-	-	0.710	-	-	-	-	-	-	-	-
Dunwoody	Police - Basic	-	-	-	-	-	-	-	-	-	-	-
Lithonia	Police - Basic	-	_	1.340	1.160	1.130	2.120	2.050	1.620	1.498	0.593	0.593
Pine Lake	Police - Basic	-	-	1.590	1.370	1.320	2.470	2.390	1.920	1.803	0.677	0.677
Stone Mountain	Police - Basic	-	-	1.080	-	-	-	-	-	-	-	-
Stonecrest	Police - Basic	-	-	-	-	-	-	-	-	-	4.046	3.377
Tucker	Police - Basic	-	-	-	-	-	-	-	-	5.480	4.046	3.377
Unincorporated	Police - Basic	-	-	2.920	4.500	3.570	3.490	5.160	4.220	5.480	4.046	3.377
Atlanta	Police - Non-Basic	-	-	-	-	-	-	-	-	-	-	-
Avondale	Police - Non-Basic	-	-	0.070	0.440	0.440	0.690	0.620	0.600	0.569	0.179	0.179
Brookhaven	Police - Non-Basic	-	-	-	-	-	-	-	-	-	-	-
Chamblee	Police - Non-Basic	-	-	0.020	0.110	0.130	0.240	0.190	0.160	0.111	0.073	0.073
Clarkston	Police - Non-Basic	-	-	0.050	0.350	0.360	0.580	0.500	0.490	0.449	0.151	0.151
Decatur	Police - Non-Basic	-	-	0.030	0.180	0.200	0.330	0.280	0.260	0.207	0.095	0.095
Doraville	Police - Non-Basic	-	-	0.030	-	-	-	-	-	-	-	-
Dunwoody	Police - Non-Basic	-	-	-	-	-	-	-	-	-	-	-
Lithonia	Police - Non-Basic	-	-	0.060	0.370	0.370	0.600	0.530	0.510	0.473	0.156	0.156
Pine Lake	Police - Non-Basic	-	-	0.070	0.440	0.440	0.690	0.620	0.600	0.569	0.179	0.179
Stone Mountain	Police - Non-Basic	-	-	0.050	0.300	0.310	0.500	0.440	0.420	0.376	0.134	0.134
Stonecrest	Police - Non-Basic	-	-	-	-	-	-	-	-	-	1.046	1.046
Tucker	Police - Non-Basic	-	-	-	-	-	-	-	-	0.470	1.046	1.046
Unincorporated	Police - Non-Basic	-	-	0.120	1.440	0.260	0.760	1.020	0.470	0.470	1.046	1.046

History of DeKalb County Millage Rates											
	FY08	FY09	FY10	FY11	FY12	FY13	FY14	FY15	FY16	FY17	FY18 Prop
Total Unincorporated	16.070	16.860	16.860	21.210	21.210	21.210	21.210	20.810	20.810	20.810	20.810
Atlanta	9.340	9.530	9.530	11.180	12.070	11.510	9.030	11.290	9.980	9.860	10.715
Avondale	13.980	14.110	14.110	15.940	17.280	17.680	12.790	15.010	13.647	13.119	13.840
Brookhaven	-	-	-	-	-	16.250	13.570	14.670	12.560	13.307	14.122
Chamblee	12.730	12.850	12.850	14.240	15.650	14.760	12.360	14.570	12.661	13.013	13.734
Clarkston	13.650	13.780	13.780	15.590	16.960	17.140	14.430	16.450	14.948	13.663	14.384
Decatur	10.460	10.660	10.660	11.610	12.430	12.030	9.580	11.920	10.715	9.955	10.810
Doraville	13.060	13.190	13.190	14.130	15.520	14.520	12.170	14.410	13.078	12.940	13.661
Dunwoody	-	13.360	13.360	14.820	17.080	16.250	13.570	14.670	12.560	13.307	14.122
Lithonia	13.720	13.850	13.850	15.860	17.160	17.400	14.950	16.750	15.366	13.813	14.534
Pine Lake	13.980	14.110	14.110	16.140	17.420	17.840	15.380	17.140	15.767	13.920	14.641
Stone Mountain	13.460	13.580	13.580	14.430	15.830	15.020	12.610	14.830	13.454	13.074	13.795
Stonecrest	-	-	-	-	-	-	-	-	-	20.810	20.810
Tucker	-	-	-	-	-	-	-	-	20.810	20.810	20.810
Unincorporated	16.070	16.860	16.860	21.210	21.210	21.210	21.210	20.810	20.810	20.810	20.810
HOST Factor	58.3%	56.6%	56.6%	46.0%	59.0%	66.0%	57.7%	44.0%	47.7%	43.2%	10.70%
eHOST Factor (General / Hospital)	NA	84.60%									
Combined HOST / eHOST Factor (General / Hospital)	NA	86.27%									
Benchmark Rate	FY08	FY09	FY10	FY11	FY12	FY13	FY14	FY15	FY16	FY17	FY17
General	7.990	8.000	8.000	9.430	10.430	10.710	8.220	10.390	8.760	8.693	9.609
Hospital	0.840	0.960	0.960	0.880	0.940	0.800	0.800	0.890	0.740	0.740	0.764
Fire	2.540	2.460	2.460	2.700	3.290	2.820	2.870	2.750	2.570	3.080	2.946
Unincorporated Bonds	1.450	1.370	1.370	0.940	1.720	1.920	1.670	0.630	0.010	0.367	0.461
Countywide Bonds	0.510	0.570	0.570	0.870	0.700	-	0.010	0.010	0.480	0.427	0.342
Designated	2.740	3.500	0.460	0.450	0.300	0.710	1.460	1.450	2.300	2.411	2.265
Police	-	-	3.040	5.940	3.830	4.250	6.180	4.690	5.950	5.092	4.423
	16.070	16.860	16.860	21.210	21.210	21.210	21.210	20.810	20.810	20.810	20.810

FY18 Budget Process

DeKalb County, Georgia

General Fund (100)

12/6/2017

8.693		9.609
Midyear FY17	Change	Proposed FY18

	Milayear FY17	Change	Proposed FY18
Starting Fund Balance January 1st	41,929,081	1	34,912,280
Starting Faria Balance January 13t	41,323,001	-	34,312,200
Taxes	202,807,624	(34,628,871)	168,178,753
HOST / eHOST Sales Taxes	53,223,355	52,205,039	105,428,394
Licenses & Permits	0	300	300
Intergovernmental	1,221,322	1,548,825	2,770,147
Charges for Services	47,802,923	289,996	48,092,919
Fines & Forfeitures	10,779,602	(758,781)	10,020,821
Investment Income	210,528	(210,528)	0
Miscellaneous	4,543,439	2,337,487	6,880,926
Other Financing Sources	4,183,648	(427,630)	3,756,018
Total Revenue	324,772,441	20,355,837	345,128,278
Animal Services	4,064,267	(13,761)	4,050,506
Board of Commissioners	3,642,663	230,037	3,872,700
Budget	1,122,659	12,175	1,134,834
Chief Executive Officer	3,889,268	274,618	4,163,886
Child Advocate	2,731,404	152,713	2,884,117
Citizen Help Center a.k.a. 311	548,939	(127,346)	421,593
Clerk of Superior Court	7,641,949	(48,765)	7,593,184
Community Service Board	2,084,057	50,000	2,134,057
Contributions	0	1,552,782	1,552,782
Cooperative Extension	905,383	159,962	1,065,345
Debt	8,000,070	385,379	8,385,449
DEMA - DeKalb Emerg Mgt Agy	434,408	1,022,150	1,456,558
DFACS	1,278,220	0	1,278,220
District Attorney	15,059,118	927,525	15,986,643
Economic Development	205,000	1,260,290	1,465,290
Elections	2,867,830	1,467,268	4,335,098
Ethics Board	504,029	25,724	529,753
Facilities	15,838,925	1,762,574	17,601,499
Finance	7,070,240	336,523	7,406,763
Fire (General Fund)	141,249	440,243	581,492
Geographic Information Systems	2,619,143	25,525	2,644,668
Health Board	4,255,634	50,000	4,305,634
HOST Contributions	1,393,050	(410,597)	982,453
Human Resources	3,983,154	336,929	4,320,083
Human Services	5,265,804	500,046	5,765,850
Internal Audit	1,368,191	338,712	1,706,903
IT	23,669,672	1,289,487	24,959,159

4:02 PM 3/1/2018

FY18 Budget Process

DeKalb County, Georgia

General Fund (100)

12/6/2017

General Fund (100)	8.693		9.609
	Midyear FY17	Change	Proposed FY18
Juvenile Court	7,303,973	424,622	7,728,595
Law	4,885,980	295,176	5,181,156
Library	17,226,734	2,168,646	19,395,380
Magistrate Court	3,598,339	374,022	3,972,361
Medical Examiner	2,547,774	464,651	3,012,425
Non-Departmental	18,837,335	(13,518,918)	5,318,417
Planning & Development	1,777,010	236,800	2,013,810
Police (General Fund)	8,447,280	(211,723)	8,235,557
Probate Court	1,952,642	158,887	2,111,529
Property Appraisal	5,644,160	9,812	5,653,972
Public Defender	9,410,935	134,647	9,545,582
Public Works Director	719,128	11,501	730,629
Purchasing	3,216,146	173,688	3,389,834
Sheriff	83,505,205	(330,715)	83,174,490
Solicitor	7,760,350	351,082	8,111,432
State Court	16,001,157	646,406	16,647,563
Superior Court	9,794,000	205,481	9,999,481
Tax Commissioner	8,419,862	131,793	8,551,655
Total Expenses	331,632,336	3,726,051	335,358,387
Ending Fund Balance 12/31	35,069,186		44,682,171
		Gain/(Use)	9,769,891
		Months Exp Rsrv	1.60
		Resolution Revenue	380,040,558
		Resolution Expenses	380,040,558

FY18 Budget Process

DeKalb County, Georgia

Fire Fund (270)

12/6/2017

Fire Fund (270)	3.080		2.946
	Midyear FY17	Change	Proposed FY18
Starting Fund Balance January 1st	507,177	Ī	6,004,940
		-	
Taxes	54,883,633	10,011,823	64,895,456
HOST / eHOST Sales Taxes	11,730,147	(11,730,147)	0
Intergovernmental	0	1,000,000	1,000,000
Charges for Services	646,843	(9,843)	637,000
Fines & Forfeitures	0	336	336
Miscellaneous	3,150	3,314	6,464
Transfer from General Fund to Fire	141,249	389,308	530,557
Total Revenue	67,405,022	(335,209)	67,069,813
Contributions	0	74,899	74,899
Debt	280,941	400,829	681,770
Fire	59,900,610	1,815,414	61,716,024
Non-Departmental	5,483,504	(191,710)	5,291,794
Total Expenses	65,665,055	2,099,432	67,764,487
Ending Fund Balance 12/31	2,247,144		5,310,266
			(604.674)
		Gain/(Use)	(694,674)
		Months Exp Rsrv	0.94
		Resolution Revenue	73,074,753
		Resolution Expenses	73,074,753

FY18 Budget Process

DeKalb County, Georgia

Designated Fund (271)

12/6/2017

Designated Fund (271)	2.411		2.265
	Midyear FY17	Change	Proposed FY18
Starting Fund Balance January 1st	2,443,424	I	4,772,411
Taxes	25,249,221	3,210,470	28,459,691
HOST / eHOST Sales Tax	6,459,413	(6,459,413)	0
Intergovernmental	0	0	0
Charges for Services	710,985	515,516	1,226,501
Miscellaneous	168,174	26,128	194,302
Other Financing Sources	0	1,087,000	1,087,000
Tfr from Unincorp Fund (272)	7,078,676	(4,203,676)	2,875,000
Tfr from Strmwtr Fund (580)	3,868,357	(1,868,357)	2,000,000
Total Revenue	43,534,826	(7,692,332)	35,842,494
Contributions	0	0	0
Debt	31,534	100,572	132,106
Non-Departmental	10,749,218	(5,964,758)	4,784,460
Parks	12,226,924	708,986	12,935,910
Roads And Drainage (Pub Wrks)	16,594,157	406,646	17,000,803
Transportation (Public Wrks)	3,139,937	163,633	3,303,570
Total Expenses	42,741,770	(4,584,921)	38,156,849
		_	
Ending Fund Balance 12/31	3,236,480	_	2,458,056
		Gain/(Use)	(2,314,355)
		Months Exp Rsrv	0.77
		Resolution Revenue	40,614,905
		Resolution Expenses	40,614,905

FY18 Budget Process

DeKalb County, Georgia

Unincorporated Fund (272)

12/6/2017

Unincorporated Fund (272)	0.000		0.000
	Midyear FY17	Change	Proposed FY18
Starting Fund Balance January 1st	3,910,598	I	2,032,854
Taxes	6,589,161	(1,841,946)	4,747,215
Licenses & Permits	18,071,675	(4,096,223)	13,975,452
Fines & Forfeitures	8,362,519	666,522	9,029,041
Investment Income	1,748	(1,748)	0
Miscellaneous	(177,410)	101,012	(76,398)
Other Financing Sources	0	200,000	200,000
Trf fm Hotel/Motel Fund (275)	3,071,101	(1,196,101)	1,875,000
Trf to Designated Fund (271)	(7,078,677)	4,203,677	(2,875,000)
Trf to Police Fund (274)	(10,240,239)	2,615,239	(7,625,000)
Total Revenue	18,599,878	650,432	19,250,310
Beautification	9,731,895	73,593	9,805,488
Contributions	0	328,814	328,814
Economic Development	1,160,290	(1,160,290)	0
Non-Departmental	2,044,679	(358,852)	1,685,827
Plan & Sustain (Business Lic)	1,761,707	(57,957)	1,703,750
Traffic Court	4,489,455	380,271	4,869,726
Total Expenses	19,188,026	(794,421)	18,393,605
Ending Fund Balance 12/31	3,322,450		2,889,559
		Gain/(Use)	856,705
		Months Exp Rsrv	1.89
		Resolution Revenue	21,283,164
		Resolution Expenses	21,283,164

FY18 Budget Process

DeKalb County, Georgia

Hospital Fund (273)

12/6/2017

Hospital Fund (273)	0.740		0.764
	Midyear FY17	Change	Proposed FY18
Starting Fund Balance January 1st	(1,082,777)		754,308
	<u> </u>	-	·
Taxes	15,781,919	(2,405,815)	13,376,104
HOST / eHOST Sales Taxes	4,026,767	4,177,276	8,204,043
Intergovernmental	0	0	0
Other Fin: Transfer from General	2,481,837	(2,481,837)	0
Total Revenue	22,290,523		21,580,147
Grady Subsidy	12,934,952	0	12,934,952
Grady Debt	7,466,188	(2,063)	7,464,125
Other Professional Services	100,000	0	100,000
Total Expenses	20,501,140		20,499,077
		-	
Ending Fund Balance 12/31	706,606		1,835,378
		Gain/(Use)	1,081,070
		Months Exp Rsrv	1.07
		Resolution Revenue	22,334,455
		Resolution Expenses	22,334,455

5.092

FY18 Budget Process
DeKalb County, Georgia
Police Fund (274)

12/6/2017

4.423

Toffee Falla (274)	5.052		4.423
	Midyear FY17	Change	Proposed FY18
Starting Fund Balance January 1st	7,252,626	İ	23,272,563
	_	_	
Taxes	81,140,635	9,410,252	90,550,887
HOST / eHOST Sales Tax	16,706,015	(16,706,015)	0
Licenses & Permits	416,340	(26,340)	390,000
Intergovernmental	0	0	0
Charges for Services	475,527	(14,567)	460,960
Miscellaneous	280,431	(7,295)	273,136
Other Financing Sources	159,080	16,826	175,906
Tfr from Unincorp Fund (272)	10,240,239	(2,615,239)	7,625,000
Total Revenue	109,418,267	(9,942,378)	99,475,889
Contributions	0	0	0
Debt	474,532	829,616	1,304,148
Non-Departmental	10,193,476	(455,755)	9,737,721
Police	97,620,966	(4,238,518)	93,382,448
Total Expenses	108,288,974	108,288,974	104,424,317
		<u>.</u>	
Ending Fund Balance 12/31	8,381,919		18,324,135
		Gain/(Use)	(4,948,428)
		Months Exp Rsrv	2.11
		Resolution Revenue	122,748,452
		Resolution Expenses	122,748,452
		•	

FY18 Budget Process

DeKalb County, Georgia

Countywide Bond Fund (410)

12/6/2017

Countywide Bond Fund (410)	0.427		0.342
	Midyear FY17	Change	Proposed FY18
Starting Fund Balance January 1st	1,122,764	I	1,319,264
Taxes	10,903,360	943,564	11,846,924
Total Revenue	10,903,360	943,564	11,846,924
Debt Service	11,779,200	(18,100)	11,761,100
Total Expenses	11,779,200	(18,100)	11,761,100
Ending Fund Balance 12/31	246,924		1,405,088
		Gain/(Use)	85,824
		Months Exp Rsrv Resolution Revenue	1.43 13,166,188
		Resolution Expenses	13,166,188

FY18 Budget Process

DeKalb County, Georgia

Unincorporated Debt Svc (411)

12/6/2017

Unincorporated Debt Svc (411)	0.367		0.461
	Midyear FY17	Change	Proposed FY18
Starting Fund Balance January 1st	(228,978)	Ī	1,718,554
	( -//	-	, -,
Taxes	7,195,958	2,974,720	10,170,678
Total Revenue	7,195,958	2,974,720	10,170,678
Debt Service	6,679,788	3,601,800	10,281,588
Total Expenses	6,679,788	3,601,800	10,281,588
		_	
Ending Fund Balance 12/31	287,192		1,607,644
		0 : //:: )	(440.040)
		Gain/(Use)	(110,910)
		Months Exp Rsrv	1.88
		Resolution Revenue	11,889,232
		Resolution Expenses	11,889,232

FY18 Budget Process

DeKalb County, Georgia

Airport Fund (551)

	Midyear FY17	Change	Proposed FY18
Starting Fund Balance January 1st	4,014,757	I	2,162,440
Miscellaneous	4,895,523	326,477	5,222,000
Total Revenue	4,895,523	326,477	5,222,000
Airport	2,747,840	193,506	2,941,346
Transfer to Capital Improvements	4,000,000	(1,750,000)	2,250,000
Total Expenses	6,747,840	(1,556,494)	5,191,346
Ending Fund Balance 12/31	2,162,440		2,193,094
		_	
		Gain/(Use)	30,654
		Months Exp Rsrv	5.1
		Resolution Revenue	7,384,440
		Resolution Expenses	7,384,440

FY18 Budget Process

DeKalb County, Georgia

Bldg Auth Debt Svc Fund (412)

	Midyear FY17	Change	Proposed FY18
Starting Fund Balance January 1st	54,012	Ī	0
Transfer from General Fund Debt	3,728,754		3,823,483
Total Revenue	3,728,754		3,823,483
Debt Service	3,728,754		3,723,483
Total Expenses	3,728,754		3,723,483
		_	
Ending Fund Balance 12/31	54,012		100,000
		Gain/(Use)	100,000
		Months Exp Rsrv	0.3
		Resolution Revenue	3,823,483
		<b>Resolution Expenses</b>	3,823,483

FY18 Budget Process

DeKalb County, Georgia

County Jail Fund (204)

	Midyear FY17	Change	Proposed FY18
Starting Fund Balance January 1st	0		0
Intergovernmental	118,000		101,000
Fines & Forfeitures	1,151,500		1,141,000
Total Revenue	1,269,500		1,242,000
County Jail	1,269,500		1,242,000
Total Expenses	1,269,500		1,242,000
Ending Fund Balance 12/31	0		0
		•	
		Gain/(Use)	-
		Months Exp Rsrv	-
		Resolution Revenue	1,242,000
		Resolution Expenses	1,242,000
		·	, ,

FY18 Budget Process

DeKalb County, Georgia

DCTV (PEG) Fund (203)

	Midyear FY17	Change	Proposed FY18
Starting Fund Balance January 1st	1,437,832	I	746,194
Miscellaneous (PEG Fund)	120,000		85,000
Total Revenue	120,000		85,000
PEG Fund Total Expenses	1,356,863 1,356,863		626,074 626,074
Total Expenses	1,530,605		020,074
Ending Fund Balance 12/31	200,969		205,120
		Gain/(Use) Months Exp Rsrv Resolution Revenue Resolution Expenses	(541,074) 3.9 831,194.000 831,194.000

FY18 Budget Process

DeKalb County, Georgia

Development Fund (201)

	Midyear FY17	Change	Proposed FY18
Starting Fund Balance January 1st	5,838,424	I	9,155,817
Licenses & Permits	8,152,972	432,948	8,585,920
Charges for Services	453,279	13,518	466,797
Miscellaneous	(6,500)	6,500	0
Total Revenue	8,599,751	452,966	9,052,717
Planning & Sustainability	7,348,445	(90,603)	7,257,842
Total Expenses	7,348,445	(90,603)	7,257,842
·	<u> </u>		· · · · · · · · · · · · · · · · · · ·
Ending Fund Balance 12/31	7,089,730		10,950,692
		Gain/(Use)	1,794,875
		Months Exp Rsrv	18.1
		Resolution Revenue	18,208,534
		Resolution Expenses	18,208,534

FY18 Budget Process

DeKalb County, Georgia

Drug Abuse Tre/Ed Fund (209)

	Midyear FY17	Change	Proposed FY18
Starting Fund Balance January 1st	181,412	]	87,147
Fines & Forfeitures	215,000		210,000
Total Revenue	215,000		210,000
Drug Abuse Treatment & Education	396,412		297,147
Total Expenses	396,412		297,147
Ending Fund Balance 12/31	0		0
		Gain/(Use) Months Exp Rsrv	(87,147) -
		Resolution Revenue Resolution Expenses	297,147 297,147

FY18 Budget Process
DeKalb County, Georgia
E911 Fund (215)

	Midyear FY17	Change	Proposed FY18
Starting Fund Balance January 1st	5,677,558	Ī	3,078,069
Charges for Services	12,000,000	(2,000,000)	10,000,000
Total Revenue	12,000,000	(2,000,000)	10,000,000
E911	15,608,583	(2,000,000)	13,078,069
Total Expenses	15,608,583	(2,000,000)	13,078,069
Ending Fund Balance 12/31	2,068,975	Ī	0
		Gain/(Use) Months Exp Rsrv	(3,078,069)
		Resolution Revenue	13,078,069
		Resolution Expenses	13,078,069

FY18 Budget Process

DeKalb County, Georgia

Foreclosure Reg. Fund (205)

	Midyear FY17	Change	Proposed FY18
Starting Fund Balance January 1st	163,229	j	150,499
Charges for Services	145,000		110,000
Total Revenue	145,000		110,000
Beautification	257,914		253,137
Total Expenses	257,914		253,137
		<u>.</u>	
Ending Fund Balance 12/31	50,315		7,362
		Gain/(Use)	(143,137)
		Months Exp Rsrv	0.3
		Resolution Revenue	260,499
		Resolution Expenses	260,499

FY18 Budget Process
DeKalb County, Georgia
Grant Fund (250)

	FY17 Current	Change	FY18 Proposed
Intergovernmental	13,056,056	22,145,924	35,201,980
Total Revenue	13,056,056	22,145,924	35,201,980
Grant-in-Aid Programs	13,056,056	22,145,924	35,201,980
Total Expenses	13,056,056	22,145,924	35,201,980

Starting Fund Balance (Jan 1)	0	0
Ending Fund Balance (Dec 31)	0	0
Gain/(Use) of Fund Balance>>>	0	0
Months Reserved>>>	0.00	0.00
Resolution Revenue Number	13,056,056	35,201,980
Resolution Expenses Number	13,056,056	35,201,980

FY18 Budget Process
DeKalb County, Georgia
Grant Fund (257)

	FY17 Current	Change	FY18 Proposed
Intergovernmental	506,118	(15,392)	490,726
Total Revenue	506,118	(15,392)	490,726
Justice Assistance Grant Program	506,118	(15,392)	490,726
Total Expenses	506,118	(15,392)	490,726
Starting Fund Balance (Jan 1)	0	]	0
Ending Fund Balance (Dec 31)	0		0
Gain/(Use) of Fund Balance>>>	0		0
Months Reserved>>>	0.00		0.00
Resolution Revenue Number	506,118	•	490,726
Resolution Expenses Number	506,118		490,726

FY18 Budget Process

DeKalb County, Georgia

Hotel/Motel Fund (275)

	Midyear FY17	Change	Proposed FY18
Starting Fund Balance January 1st	2,313,757	I	0
Taxes	5,400,000	(400,000)	5,000,000
Total Revenue	5,400,000	(400,000)	5,000,000
DeKalb Convention & Visitors Bur	3,374,768	(1,187,268)	2,187,500
Tourism Product Development	1,446,330	(1,396,330)	50,000
Transfer to Unincorporated Fund	2,892,659	(1,017,659)	1,875,000
Total Expenses	7,713,757	(3,601,257)	4,112,500
		_	
Ending Fund Balance 12/31	0		887,500
		Gain/(Use)	887,500
		Months Exp Rsrv	2.6
		Resolution Revenue	5,000,000
		Resolution Expenses	5,000,000

FY18 Budget Process

DeKalb County, Georgia

Juvenile Services Fund (208)

	Midyear FY17	Change	Proposed FY18
Starting Fund Balance January 1st	45,332	I	51,593
Charges for Services	49,000		50,000
Total Revenue	49,000		50,000
Juvenile Court (Juvenile Services)	94,332		101,593
Total Expenses	94,332		101,593
Ending Fund Balance 12/31	0	J	0
		Gain/(Use) Months Exp Rsrv	(51,593) -
		Resolution Revenue Resolution Expenses	101,593 101,593

FY18 Budget Process

DeKalb County, Georgia

Law Enf. Conf. Mon. Fund (210)

	FY17 Current	Change	FY18 Proposed
Intergovernmental	3,439,828	639,912	4,079,740
Total Revenue	3,439,828	639,912	4,079,740
Police - Federal Drug Funds	709,636	156,278	865,914
Police - State Drug Funds	1,143,248	764,978	1,908,226
Police - Treasury	203,054	(203,054)	0
District Attorney - Federal Drug Funds	0	0	0
District Attorney - State Drug Funds	267,848	57,419	325,267
District Attorney - Treasury	0	23,257	23,257
Sheriff- Federal Drug Funds	1,115,845	(158,966)	956,879
Sheriff- State Drug Funds	197	0	197
Total Expenses	3,439,828	639,912	4,079,740

Starting Fund Balance (Jan 1)	0	
Ending Fund Balance (Dec 31)	0	
Gain/(Use) of Fund Balance>>>	0	
Months Reserved>>>	0.00	
Resolution Revenue Number	3,439,828	•
Resolution Expenses Number	3,439,828	

4:02 PM 3/1/2018 72

# FY18 Budget Process DeKalb County, Georgia Pub Saf Jud Ath Debt Svc Fund (413)

	Midyear FY17	Change	Proposed FY18
Starting Fund Balance January 1st	656,662	I	0
Transfer from Police	474,532		1,378,922
Transfer from Fire	280,941		799,775
Transfer from E911	169,138		496,412
Transfer from Transportation	31,534		82,735
Total Revenue	956,145		2,757,844
Debt Service	1,612,807		2,663,244
Total Expenses	1,612,807		2,663,244
Total Expenses	1,012,007		2,003,211
Ending Fund Balance 12/31	0		94,600
		Gain/(Use)	94,600
		Months Exp Rsrv	0.4
		Resolution Revenue	2,757,844.000
		Resolution Expenses	2,757,844.000

FY18 Budget Process

DeKalb County, Georgia

Recreation Fund (207)

	Midyear FY17	Change	Proposed FY18
Starting Fund Balance January 1st	228,731	I	220,372
Charges for Services	878,840		914,000
Total Revenue	878,840		914,000
Recreation Services	1,107,571		1,134,372
Total Expenses	1,107,571		1,134,372
Ending Fund Balance 12/31	0		0
		Gain/(Use) Months Exp Rsrv Resolution Revenue Resolution Expenses	(220,372) - 1,134,372 1,134,372
		<u> </u>	

FY18 Budget Process

DeKalb County, Georgia

Rental Motor Vehicle Fund (280)

	Midyear FY17	Change	Proposed FY18
Starting Fund Balance January 1st	637,559		575,440
Taxes	551,091		550,000
Total Revenue	551,091		550,000
Rental of Porter Sanford Center Other Miscellaneous	705,875 0		0 1,091,000
Total Expenses	705,875		1,091,000
Ending Fund Balance 12/31	482,775	I	34,440
		Gain/(Use) Months Exp Rsrv Resolution Revenue Resolution Expenses	(541,000) 0.4 1,125,440.000 1,125,440.000

FY18 Budget Process

DeKalb County, Georgia

Risk Management Fund (631)

	Midyear FY17	Change	Proposed FY18
Starting Fund Balance January 1st	13,212,696		14,500,000
Charges for Services	10,080,000	2,152,000	12,232,000
Payroll Deductions	93,000,000	1,000,000	94,000,000
Total Revenue	103,080,000	3,152,000	106,232,000
Risk Management (0100)	105,340,585	530,224	105,870,809
Total Expenses	105,340,585	530,224	105,870,809
Ending Fund Balance 12/31	10,952,111		14,861,191
		•	
		Gain/(Use)	361,191
		Months Exp Rsrv	1.7
		Resolution Revenue	120,732,000
		Resolution Expenses	120,732,000

FY18 Budget Process

DeKalb County, Georgia

Sanitation Fund (541)

	Midyear FY17	Change	Proposed FY18
Starting Fund Balance January 1st	5,575,709	I	9,397,777
Charges for Services	64,902,066	1,010,634	65,912,700
Miscellaneous	30,000	(13,100)	16,900
Total Revenue	64,932,066	997,534	65,929,600
Transfer to Sanitation CIP	1,500,000	1,627,575	3,127,575
Sanitation (Less Reserves & Tran)	65,000,463	(931,060)	64,069,403
Total Expenses	66,500,463	696,515	67,196,978
		_	
Ending Fund Balance 12/31	4,007,312		8,130,399
		Gain/(Use)	(1,267,378)
		Months Exp Rsrv	1.5
		Resolution Revenue	75,327,377
		<b>Resolution Expenses</b>	75,327,377

FY18 Budget Process

DeKalb County, Georgia

Speed Humps Maint Fund (212)

	Midyear FY17	Change	Proposed FY18
Starting Fund Balance January 1st	1,127,570	I	1,276,457
Charges for Services	300,000	(10,000)	290,000
Investment Income	0	0	0
Total Revenue	300,000	(10,000)	290,000
Roads & Drainage - Speed Humps	328,656	5,190	333,846
Total Expenses	328,656	5,190	333,846
Ending Fund Balance 12/31	1,098,914		1,232,611
		Gain/(Use)	(43,846)
		Months Exp Rsrv	44.3
		Resolution Revenue	1,566,457.000
		Resolution Expenses	1,566,457.000

FY18 Budget Process
DeKalb County, Georgia
Stormwater Ops Fund (581)

	Midyear FY17	Change	Proposed FY18
Starting Fund Balance January 1st	15,736,356	I	12,351,280
Charges for Services	14,550,000	117,429	14,667,429
Investment Income	3,000	0	3,000
Total Revenue	14,553,000	117,429	14,670,429
Stormwater (Operations)	26,011,156	(1,147,912)	24,863,244
Total Expenses	26,011,156	(1,147,912)	24,863,244
		-	
Ending Fund Balance 12/31	4,278,200		2,158,465
		Gain/(Use)	(10,192,815)
		Months Exp Rsrv	1.0
		Resolution Revenue	27,021,709
		Resolution Expenses	27,021,709

FY18 Budget Process
DeKalb County, Georgia
Street Light Fund (211)

	Midyear FY17	Change	Proposed FY18
Starting Fund Balance January 1st	1,976,992	I	2,442,996
Charges for Services	4,615,000	(10,830)	4,604,170
Investment Income	0	0	0
Total Revenue	4,615,000	(10,830)	4,604,170
Street Lights (Less Reserves & Transfe	6,139,133	9,688	6,148,821
Total Expenses	6,139,133	9,688	6,148,821
		_	
Ending Fund Balance 12/31	452,859		898,345
		Gain/(Use)	(1,544,651)
		Months Exp Rsrv	1.8
		Resolution Revenue	7,047,166.000
		Resolution Expenses	7,047,166.000

FY18 Budget Process

DeKalb County, Georgia

Urban Redev. Agency (414)

	Midyear FY17	Change	Proposed FY18
Starting Fund Balance January 1st	65,008		0
IRS Subsidy	76,607		154,833
Rental (from General Fund Debt)	585,094		660,240
Total Revenue	661,701		815,073
Debt Service	726,709		715,073
Total Expenses	726,709		715,073
Ending Fund Balance 12/31	0		100,000
		•	
		Gain/(Use)	100,000
		Months Exp Rsrv	1.7
		Resolution Revenue	815,072.620
		Resolution Expenses	815,072.620
		·	

FY18 Budget Process

DeKalb County, Georgia

Vehicle Maintenance Fund (611)

	Midyear FY17	Change	Proposed FY18
Starting Fund Balance January 1st	1,692,403	Ī	0
Intergovernmental	200,000	0	200,000
Charges for Services	28,997,086	542,914	29,540,000
Total Revenue	29,197,086	542,914	29,740,000
Fleet Management (01200)	30,889,489	(1,149,489)	29,740,000
Total Expenses	30,889,489	(1,149,489)	29,740,000
Ending Fund Balance 12/31	0		0
		Gain/(Use)	-
		Months Exp Rsrv	-
		Resolution Revenue	29,740,000
		Resolution Expenses	29,740,000

FY18 Budget Process

DeKalb County, Georgia

Vehicle Replacement Fund (621)

	Midyear FY17	Change	Proposed FY18
Starting Fund Balance January 1st	37,790,545		53,712,006
Charges for Services Other Financing Sources	27,434,578 900,000	(3,522,482) 100,000	23,912,096 1,000,000
Total Revenue	28,334,578	(3,422,482)	24,912,096
Vehicle Replacement (01300)  Total Expenses	48,785,178 48,785,178	27,515,793 27,515,793	76,300,971 76,300,971
Ending Fund Balance 12/31	17,339,945		2,323,131
		Gain/(Use) Months Exp Rsrv Resolution Revenue Resolution Expenses	(51,388,875) 0.4 78,624,102 78,624,102

FY18 Budget Process

DeKalb County, Georgia

Victim Assistance Fund (206)

	Midyear FY17	Change	Proposed FY18
Starting Fund Balance January 1st	83,765	Ī	32,264
	500.000		425.000
Fines & Forfeitures	500,000		425,000
Intergovernmental	420,000		450,000
Total Revenue	920,000		875,000
Victim Assistance	1,003,765		907,264
Total Expenses	1,003,765		907,264
Ending Fund Balance 12/31	0		0
		-	
		Gain/(Use)	(32,264)
		Months Exp Rsrv	-
		Resolution Revenue	907,264
		Resolution Expenses	907,264
		<u> </u>	,

FY18 Budget Process

DeKalb County, Georgia

Watershed Op Fund (511)

	Midyear FY17	Change	Proposed FY18
Starting Fund Balance January 1st	83,706,235	Ī	81,159,833
Charges for Services	242,554,980	339,417	242,894,397
Investment Income	0	1,213,697	1,213,697
Fines & Forfeitures	0	346	346
Miscellaneous	100,000	461,087	561,087
Transfer from Gen & San Fund	429,196	(429,196)	0
Other Financing Sources	63,063	10,465	73,528
Total Revenue	243,147,239	1,595,816	244,743,055
Finance	11,172,287	644,892	11,817,179
Transfer to R&E	35,000,000	(10,889,313)	24,110,687
Transfer to Sinking Fund	66,044,649	(60,553)	65,984,096
Watershed (less Resv/Tran)	145,938,423	(1,417,189)	144,521,234
Total Expenses	258,155,359	(11,722,163)	246,433,196
Ending Fund Balance 12/31	68,698,115		79,469,692
		Gain/(Use)	(1,690,141)
		Months Exp Rsrv	3.9
		Resolution Revenue	325,902,888
		Resolution Expenses	325,902,888

The Chief Executive Officer or his / her designee has the authority to adjust the budgeted Transfer to Renewal and Extension based on actual revenues and expenditures. This action may require a corresponding adjustment in other budgeted revenue, expenses, or fund balance, but may not increase operational funding for Finance or Watershed.

FY18 Budget Process

DeKalb County, Georgia

W&S Debt Svc Bond Fund (514)

	Midyear FY17	Change	Proposed FY18
Starting Fund Balance January 1st	0	Ī	0
Other Financing Sources	66,044,649		65,984,096
Total Revenue	66,044,649		65,984,096
Debt Service	66,044,649		65,984,094
Total Expenses	66,044,649		65,984,094
Ending Fund Balance 12/31	0		2
		Gain/(Use) Months Exp Rsrv Resolution Revenue Resolution Expenses	2 0.0 65,984,096 65,984,096

FY18 Budget Process

DeKalb County, Georgia

Workers Compensation Fund (632)

	Midyear FY17	Change	Proposed FY18
Starting Fund Balance January 1st	(1,440,349)		0
Charges for Services	6,000,000	500,000	6,500,000
Transfer from Risk	1,664,414	(1,664,414)	0
Total Revenue	7,664,414	(1,164,414)	6,500,000
Workers Compensation (01000)	6,224,065		6,500,000
Total Expenses	6,224,065		6,500,000
Ending Fund Balance 12/31	0		0
		Gain/(Use)	-
		Months Exp Rsrv	-
		Resolution Revenue	6,500,000
		Resolution Expenses	6,500,000

Airport (08200) Airport (551) FY18 Budget Process

Common Objects	FY16 Act	FY17 Bdgt	FY18 Req	FY18 App	Change	Change
51 - Personal Services	1,412,358	1,516,027	1,628,828	1,670,446	154,419	10.2%
52 - Purch Srvcs / Contracts	84,075	184,804	186,945	186,945	2,141	1.2%
53 - Supplies	445,792	566,699	574,968	574,968	8,269	1.5%
55 - Interfund / Interdept	415,178	391,701	420,593	420,593	28,892	7.4%
57 - Other Costs	83,582	83,582		83,582	-	0.0%
61 - Other Financing Uses	4,532,208	4,000,000	4,000,000	2,250,000	(1,750,000)	-43.8%
70 - Retirement Services	4,812	5,027	4,812	4,812	(215)	-4.3%
Total	6,978,005	6,747,840	6,816,146	5,191,346	(1,556,494)	-23.1%

Cost Centers	FY16 Act	FY17 Bdgt	FY18 Req	FY18 App	Change	Change
Administration (08210)	6,246,913	5,945,926	5,862,479	4,237,679	(1,708,247)	-28.7%
Maintenance (08220)	731,092	801,914	953,667	953,667	151,753	18.9%
Total	6,978,005	6,747,840	6,816,146	5,191,346	(1,556,494)	-23.1%

Position History	FT Positions
Pos Filled as of 12/31/2016	22
Pos Funded as of MY17	23
Pos Req to be Funded FY18	24
	_

Funded Position Recommend	FT Positions
Positions Filled as of 9/1	22
Positions (In Process)	1
Positions (Enhancement)	1
Recommended Funded Pos.	24

FY16 Final Expenditures	6,978,005
FY17 Projected Expenditures	6,645,102
FY18 Approved Budget	5,191,346

N	ot	es	
---	----	----	--

4:04 PM 3/1/2018 3/1/2018 88 Airport (08200) Airport (551) FY18 Budget Process

Base Budget	FY17 Bdgt	FY18 Req	FY18 Rec	FY18 App
51 - Personal Services. Base salary budget funds 22 positions; 23 funded at MY17. Salaries increased from \$1.015M to \$1,041M. Benefits increased from \$500K to \$512K. [Recommended: As requested.]	1,516,027	1,553,458	1,553,458	1,553,458
51a - Fund 1 vacant Crew Worker Position for 12 months, in hiring process at time of base salary budget run. [Recommended: As requested.]	NA	NA	44,901	44,901
52 - Purchased / Contracts. In most cases, list out \$100K purchases, contracts, line items of note. Same for others below. Also, significant deltas - maybe same \$100K change or 5% increase. [Recommended: As requested.]	184,804	186,945	186,945	186,945
53 - Supplies.	566,699	574,968	574,968	574,968
54 - Capital Outlays.	-	_	-	-
55 - Interfund / Interdept. [Recommended: As requested.]	391,701	420,593	420,593	420,593
57 - Other Costs. Stormwater fees were not requested. [Recommended: As adjusted.]	83,582	-	83,582	83,582
61 - Other Financing Uses. [Recommended: Adjusted to maintain Fund Balance.]	4,000,000	4,000,000	2,250,000	2,250,000
70 - Retirement Services. [Recommended: As requested.]	5,027	4,812	4,812	4,812
Changes to Base Budget	6,747,840	6,740,776	5,119,259	5,119,259
		=V40 B		<b>5</b> 140.4
Operating Enhancements	FY17 Bdgt	FY18 Req	FY18 Rec	FY18 App
1. Priority 1. Fund Vacant Crew Worker Position for 12 months.	NA	44,901	Rec as part of base I	· ·
2. Priority 2. Airport Maintenance (08220). Additional Crew Worker position for 8 months.	NA	41,234	41,234	41,234
Total Operating Enhancements	-	41,234	41,234	41,234
0 "151	EV47.B.L.	5)/4 O D	E)/40 B	5)/4 O A
Capital Enhancements	FY17 Bdgt	FY18 Req	FY18 Rec	FY18 App
1. NA Total Capital Enhancements	NA -	-	-	_
- Star Suprice Emiliansements				
Total Budget	6,747,840	6,782,010	5,160,493	5,160,493
Compensation Adjustment Estimate	NA	NA	21,164	30,853
Final Budget	6,747,840	6,782,010	5,181,657	5,191,346

Animal Services (04200) General Fund (100) FY18 Budget Process

Common Objects	FY16 Act	FY17 Bdgt	FY18 Req	FY18 App	Change	Change
51 - Personal Services	1,160,748	1,307,251	1,353,206	1,341,834	34,583	2.6%
52 - Purchased / Contracts	2,154,690	2,168,978	2,115,275	2,115,275	(53,703)	-2.5%
53 - Supplies	98,935	204,610	224,609	224,609	19,999	9.8%
54 - Capital Outlays	-	2,000	-	-	(2,000)	-100.0%
55 - Interfund / Interdept	176,757	222,347	393,192	192,882	(29,465)	-13.3%
61 - Other Financing Uses		159,081	175,906	175,906	16,825	10.6%
Total	3,591,131	4,064,267	4,262,188	4,050,506	(13,761)	-0.3%

Cost Centers	FY16 Act	FY17 Bdgt	FY18 Req	FY18 App	Change	Change
Animal Services (04210)	3,591,131	4,064,267	4,262,188	4,050,506	(13,761)	-0.3%
Total	3,591,131	4,064,267	4,262,188	4,050,506	(13,761)	-0.3%

Position History	FT Positions
Pos Filled as of 12/31/2016	18
Pos Funded as of MY17	22
Pos Req to be Funded FY18	22
Funded Position Recommend	FT Positions
Positions Filled as of 9/1	19
Positions (In Hiring Process)	3
Recommended Funded Pos.	22
FY16 Final Expenditures	3,591,131
FY17 Projected Expenditures	3,925,215
FY18 Approved Budget	4,050,506

Notes: Animal Services was part of the Police - General Fund until FY16. New animal shelter opened in FY17.

4:04 PM 3/1/2018

Animal Services (04200) General Fund (100) FY18 Budget Process

Base Budget	FY17 Bdgt	FY18 Req	FY18 Rec	FY18 App
51 - Personal Services. Base salary budget funds 19 positions; 22 funded at MY17. Salaries dec \$47K from \$773K to \$726K. Benefits dec \$72K from \$465K to \$393K. Overtime dec \$20K from \$70K to \$50K due to transfer of sworn personnel to Police. Request includes \$30K for leave payouts. [Rec: Remove \$30K for leave payouts.]	1,307,251	1,198,951	1,168,951	1,168,951
51A - Fund three positions currently in the hiring process for 12 months. (Two Animal Control Officers (Pos # 05822, 06048) and one Animal Control Dispatcher (Pos # 07900))	NA	NA	154,255	154,255
52 - Purchased / Contracts. Includes \$2.07M in other professional services mostly for the shelter operations contract. Rental of equipment dec \$67K from \$87K to \$20K due to discontinuation of HVAC rental for shelter.	2,168,978	2,115,275	2,115,275	2,115,275
53 - Supplies. Includes \$80K for electricity, \$40K in diesel fuel, and \$38K in operating supplies.	204,610	224,609	224,609	224,609
54 - Capital Outlays.	2,000	_	_	
55 - Interfund / Interdept. [Rec: Reduced vehicle maintenance charge due to misapplication of charges from other cost center.]	222,347	393,192	192,882	192,882
61 - Other Financing Uses. Transfer to Police Fund to cover salary and benefits for two sworn officers dedicated to enforcement of animal enforcement codes.	159,081	175,906	175,906	175,906
Changes to Base Budget	4,064,267	4,107,933	4,031,878	4,031,878
Operating Enhancements	FY17 Bdgt	FY18 Req	FY18 Rec	FY18 App
1. Fund three positions currently in the hiring process for 12 months. (Two Animal Control Officers (Pos # 05822, 06048) and one Animal Control Dispatcher (Pos # 07900))	NA	154,255	Rec in 51A in base above.	Rec in 51A in base above.
Total Operating Enhancements	-	154,255	-	-
Capital Enhancements	FY17 Bdgt	FY18 Req	FY18 Rec	FY18 App
1. None.	NA	-	-	-
Total Capital Enhancements	-	-	-	-
Total Budget	4,064,267	4,262,188	4,031,878	4,031,878
Compensation Adjustment Estimate	NA	NA	14,345	18,628
Final Budget	4,064,267	4,262,188	4,046,223	4,050,506

Beautification (05800)
Foreclosure Registry Fund (205)
FY18 Budget Process

Common Objects	FY16 Act	FY17 Bdgt	FY18 Req	FY18 App	Change	Change
51 - Personal Services	424,856	-	-	-	-	0.0%
52 - Purchased / Contracts	27,395	43,485	43,485	43,485	-	0.0%
53 - Supplies	4,920	4,652	4,652	4,652	-	0.0%
54 - Capital Outlays	341	5,000	5,000	5,000	-	0.0%
55 - Interfund / Interdept	-	4,777			(4,777)	-100.0%
61 - Other Financing Uses	-	200,000	200,000	200,000	-	0.0%
Total	457,512	257,914	253,137	253,137	(4,777)	-1.9%

Cost Centers	FY16 Act	FY17 Bdgt	FY18 Req	FY18 App	Change	Change
Foreclosure Registry (05830)	457,512	257,914	253,137	253,137	(4,777)	-1.9%
Total	457,512	257,914	253,137	253,137	(4,777)	-1.9%

Position History	FT Positions
Pos Filled as of 12/31/2016	4
Pos Funded as of MY17	-
Pos Req to be Funded FY18	-
	-
Funded Position Recommend	FT Positions
Positions Filled as of 9/1	-
Other	-
Recommended Funded Pos.	-
FY16 Final Expenditures	457,512
FY17 Projected Expenditures	213,075
FY18 Approved Budget	253,137

Notes: The Foreclosure Registry was managed by the Department of Planning & Sustainability prior to FY17. FY16 Actuals represent Foreclosure Fund registry expenditures in Planning & Sustainability. All positions previously funded in this fund are now in Beautification - Unincorporated Fund.

Beautification (05800)
Foreclosure Registry Fund (205)
FY18 Budget Process

Base Budget	FY17 Bdgt	FY18 Req	FY18 Rec	FY18 App
52 - Purchased / Contracts. Includes \$27K for other	42.465	42.465	42.465	42.425
professional services. [Rec: As requested.]	43,485	43,485	43,485	43,485
53 - Supplies. [Rec: As requested.]	4,652	4,652	4,652	4,652
54 - Capital Outlays. [Rec: As requested.]	5,000	5,000	5,000	5,000
55 - Interfund / Interdept. [Rec: As requested.]	4,777	-	-	-
61 - Other Financing Use. \$200K in transfer to				
Unincorporated Fund to partially offset personnel cost	200,000	200,000	200,000	200,000
to manage registry. [Rec: As requested.]	,	,		,
Changes to Base Budget	257,914	253,137	253,137	253,137
Operating Enhancements	FY17 Bdgt	FY18 Req	FY18 Rec	FY18 App
1. None.	NA	-	-	-
Total Operating Enhancements	-	-	-	-
Capital Enhancements	FY17 Bdgt	FY18 Req	FY18 Rec	FY18 App
·	<u> </u>	r 110 Key	L110 VEC	τιτο Αμή
1. None.	NA	<u>-</u>	<u>-</u>	<u>-</u>
Total Capital Enhancements	-	-	-	-
Total Budget	257,914	253,137	253,137	253,137

Beautification (05800)
Unincorporated Fund (272)
FY18 Budget Process

Common Objects	FY16 Act	FY17 Bdgt	FY18 Req	FY18 App	Change	Change
51 - Personal Services	NA	7,352,653	8,200,649	7,554,166	201,513	2.7%
52 - Purchased / Contracts	NA	803,268	1,404,378	879,378	76,110	9.5%
53 - Supplies	NA	293,328	293,328	293,328	-	0.0%
54 - Capital Outlays	NA	28,000	6,000	6,000	(22,000)	-78.6%
55 - Interfund / Interdept	NA	1,324,742	1,013,880	1,072,616	(252,126)	-19.0%
Total	-	9,801,991	10,918,235	9,805,488	3,497	0.0%

Cost Centers	FY16 Act	FY17 Bdgt	FY18 Req	FY18 App	Change	Change
Keep DeKalb Beautiful (05810)	NA	5,622,733	6,313,046	5,200,299	(422,434)	-7.5%
Code Compliance (05820)	NA	4,179,258	4,605,189	4,605,189	425,931	10.2%
Total	-	9,801,991	10,918,235	9,805,488	3,497	0.0%

Position History	FT Positions
Pos Filled as of 12/31/2016	NA
Pos Funded as of MY17	128
Pos Req to be Funded FY18	148
Funded Position Recommend	FT Positions
Positions Filled as of 9/1	112
Positions (In Process)	16
Recommended Funded Pos.	128
FY16 Final Expenditures	NA
FY17 Projected Expenditures	8,616,897
FY18 Approved Budget	9,805,488

Beautification was created in FY17. These functions were in Sanitation and Planning departments before that time.

Salary savings taken at Midyear 2017 of \$32,899 restored.

Beautification (05800)
Unincorporated Fund (272)
FY18 Budget Process

Base Budget	FY17 Bdgt	FY18 Req	FY18 Rec	FY18 App
51 - Personal Services. Base salary budgets 112 positions; 128 funded at MY17.	7,352,653	6,694,834	6,694,834	6,694,834
51A - Fund 12 positions filled in Code Compliance (cost center 05820) since the base salary budget was calculated. (Ten Code Compliance Officers, one Code Compliance Officer Sr., and one Code Compliance Supervisor)	NA	NA	506,137	506,137
51B - Fund 4 positions filled in Keep DeKalb Beautiful (cost center 05810) since the base salary budget was calculated. (Four Refuse Collectors)	NA	NA	158,492	158,492
52 - Purchased / Contracts. Department requested \$525K increase in other professional services for continuation of Operating Clean Sweep. [Rec: Moved increase in other professional services to enhancements below.]	803,268	1,404,378	879,378	879,378
53 - Supplies. Includes \$184K in operating supplies and \$102K in uniforms and clothing.	293,328	293,328	293,328	293,328
54 - Capital Outlays. Covers 30 licenses and ten hours of support for work request management tool and two licenses for Adobe.	28,000	6,000	6,000	6,000
55 - Interfund / Interdept. Vehicle additions to the fleet decreased by \$327K due to no new vehicle additions this year. [Rec: Added \$59K of vehicle insurance charges misapplied in former Mowing & Herbicide cost center in Sanitation.]	1,324,742	1,013,880	1,072,616	1,072,616
Changes to Base Budget	9,801,991	9,412,420	9,610,785	9,610,785
Operating Enhancements	FY17 Bdgt	FY18 Req	FY18 Rec	FY18 App
1A. Fund 12 positions filled in Code Compliance (05820) since the base salary budget was calculated. (Ten Code Compliance Officers, one Code Compliance Officer Sr., and one Code Compliance Supervisor) [Recommended in base above.]	NA	506,137	Rec in 51A in base above.	Rec in 51A in base above.
1B. Fund four positions filled in Keep DeKalb Beautiful (05810) since the base salary budget was calculated. (Four Refuse Collectors (Pos # 03277, 03338, 03408, and 05335) [Recommended in base above.]	NA	158,492	Rec in 51B in base above.	Rec in 51B in base above.

2. Fund 20 vacant positions in cost center 5810. (13 Grounds Maintenance Workers Sr. (Pos # 02816, 02844, 03947, 03948, 15025, 15026, 15028, 15031, 15032, 15035, 9513, 9518, 9520), one Ground Maintenance Worker (Pos # 15034), one Customer Support Assistant (Pos #), one Refuse Collector (Pos # 05163), two Crew Workers (Pos # 05769), one Crew Leader (Pos # 9509))  3. Increase other professional services by \$525K for Operation Clean Sweep. Moved from 52 in base above. Base budget includes \$300K for continuation of Operation Clean Sweep.  Total Operating Enhancements  FY17 Bdgt FY18 Req FY18 Rec FY18 App  1. None  NA Total Capital Enhancements - Total Capital Enhancements - Total Capital Enhancements - Total Capital Enhancements - Total Dayles Fy18 Req FY18 Rec FY18 App  1. None NA Total Capital Enhancements - Total Budget - Sy801,991 10,918,235 9,610,785 9,610,785 9,610,785 9,801,793 Final Budget - Sy805,488						
02844, 03947, 03948, 15025, 15026, 15028, 15031,         15032, 15035, 9513, 9518, 9520), one Ground         Maintenance Worker (Pos # 15034), one Customer       NA       841,186       -       -         Support Assistant (Pos #), one Refuse Collector (Pos # 05163), two Crew Workers (Pos # 15021, 15023), one Equipment Operator (Pos # 05769), one Crew Leader (Pos # 9509))       -	2. Fund 20 vacant positions in cost center 5810. (13					
15032, 15035, 9513, 9518, 9520), one Ground  Maintenance Worker (Pos # 15034), one Customer Support Assistant (Pos #), one Refuse Collector (Pos # 05163), two Crew Workers (Pos # 15021, 15023), one Equipment Operator (Pos # 05769), one Crew Leader (Pos # 9509))  3. Increase other professional services by \$525K for Operation Clean Sweep. Moved from 52 in base above. Base budget includes \$300K for continuation of Operation Clean Sweep.  Total Operating Enhancements  FY17 Bdgt FY18 Req FY18 Rec FY18 App  1. None NA Total Capital Enhancements	Grounds Maintenance Workers Sr. (Pos # 02816,					
Maintenance Worker (Pos # 15034), one Customer Support Assistant (Pos #), one Refuse Collector (Pos # 05163), two Crew Workers (Pos # 15021, 15023), one Equipment Operator (Pos # 05769), one Crew Leader (Pos # 9509)) 3. Increase other professional services by \$525K for Operation Clean Sweep. Moved from 52 in base above. Base budget includes \$300K for continuation of Operation Clean Sweep.  Total Operating Enhancements  FY17 Bdgt FY18 Req FY18 Rec FY18 App  1. None NA Total Capital Enhancements	02844, 03947, 03948, 15025, 15026, 15028, 15031,					
Support Assistant (Pos #), one Refuse Collector (Pos # 05163), two Crew Workers (Pos # 15021, 15023), one Equipment Operator (Pos # 05769), one Crew Leader (Pos # 9509))  3. Increase other professional services by \$525K for Operation Clean Sweep. Moved from 52 in base above. Base budget includes \$300K for continuation of Operation Clean Sweep.  Total Operating Enhancements  FY17 Bdgt FY18 Req FY18 Rec FY18 Rec FY18 App  1. None NA Total Capital Enhancements Total Capital Enhancements	15032, 15035, 9513, 9518, 9520), one Ground					
05163), two Crew Workers (Pos # 15021, 15023), one Equipment Operator (Pos # 05769), one Crew Leader (Pos # 9509))  3. Increase other professional services by \$525K for Operation Clean Sweep. Moved from 52 in base above. Base budget includes \$300K for continuation of Operation Clean Sweep.  Total Operating Enhancements  - 1,505,815   Capital Enhancements  FY17 Bdgt FY18 Req FY18 Rec FY18 App  1. None  NA  Total Capital Enhancements   Total Capital Enhancements  NA	Maintenance Worker (Pos # 15034), one Customer	NA	841,186	-	-	
Equipment Operator (Pos # 05769), one Crew Leader (Pos # 9509))  3. Increase other professional services by \$525K for Operation Clean Sweep. Moved from 52 in base above. Base budget includes \$300K for continuation of Operation Clean Sweep.  Total Operating Enhancements  - 1,505,815   Capital Enhancements  FY17 Bdgt FY18 Req FY18 Rec FY18 App  1. None  NA  Total Capital Enhancements   Total Capital Enhancements  NA  Total Capital Enhancements  NA  Total Capital Enhancements  NA  Total Sudget  9,801,991 10,918,235 9,610,785 9,610,785 Compensation Adjustment Estimate	Support Assistant (Pos #), one Refuse Collector (Pos #					
(Pos # 9509))  3. Increase other professional services by \$525K for Operation Clean Sweep. Moved from 52 in base above. Base budget includes \$300K for continuation of Operation Clean Sweep.  Total Operating Enhancements  FY17 Bdgt FY18 Req FY18 Rec FY18 App  1. None NA Total Capital Enhancements - Total Capital Enhancements - Total Budget  9,801,991 10,918,235 9,610,785 9,610,785 Compensation Adjustment Estimate NA NA 181,500 194,703	05163), two Crew Workers (Pos # 15021, 15023), one					
3. Increase other professional services by \$525K for Operation Clean Sweep. Moved from 52 in base above. Base budget includes \$300K for continuation of Operation Clean Sweep.  Total Operating Enhancements  - 1,505,815  Capital Enhancements  FY17 Bdgt FY18 Req FY18 Rec FY18 App  1. None  NA  Total Capital Enhancements  Total Capital Enhancements  Total Budget  9,801,991 10,918,235 9,610,785 9,610,785 Compensation Adjustment Estimate  NA NA NA NA NA NA 181,500 194,703	Equipment Operator (Pos # 05769), one Crew Leader					
Operation Clean Sweep. Moved from 52 in base above.  Base budget includes \$300K for continuation of Operation Clean Sweep.  Total Operating Enhancements  - 1,505,815   Capital Enhancements  FY17 Bdgt FY18 Req FY18 Rec FY18 App  1. None NA  Total Capital Enhancements   Total Capital Enhancements   Total Budget  9,801,991 10,918,235 9,610,785 9,610,785 Compensation Adjustment Estimate  NA NA 181,500 194,703	(Pos # 9509))					
NA         NA         NA         NA         NA         NA         NA         - <th c<="" td=""><td>3. Increase other professional services by \$525K for</td><td></td><td></td><td></td><td>_</td></th>	<td>3. Increase other professional services by \$525K for</td> <td></td> <td></td> <td></td> <td>_</td>	3. Increase other professional services by \$525K for				_
Base budget includes \$300K for continuation of Operation Clean Sweep.           Total Operating Enhancements         -         1,505,815         -         -           Capital Enhancements         FY17 Bdgt         FY18 Req         FY18 Rec         FY18 App           1. None         NA         -         -         -           Total Capital Enhancements         -         -         -         -           Total Budget         9,801,991         10,918,235         9,610,785         9,610,785           Compensation Adjustment Estimate         NA         NA         NA         181,500         194,703	Operation Clean Sweep. Moved from 52 in base above.	NΙΔ	NΙΔ			
Total Operating Enhancements         -         1,505,815         -         -           Capital Enhancements         FY18 Bdgt         FY18 Req         FY18 Rec         FY18 App           1. None         NA         -         -         -           Total Capital Enhancements         -         -         -         -           Total Budget         9,801,991         10,918,235         9,610,785         9,610,785           Compensation Adjustment Estimate         NA         NA         181,500         194,703	Base budget includes \$300K for continuation of	INA	IVA	-	-	
Capital Enhancements         FY17 Bdgt         FY18 Req         FY18 Rec         FY18 App           1. None         NA         -         -         -           Total Capital Enhancements         -         -         -         -           Total Budget         9,801,991         10,918,235         9,610,785         9,610,785           Compensation Adjustment Estimate         NA         NA         181,500         194,703	Operation Clean Sweep.					
1. None         NA         -         -         -           Total Capital Enhancements         -         -         -         -           Total Budget         9,801,991         10,918,235         9,610,785         9,610,785           Compensation Adjustment Estimate         NA         NA         181,500         194,703	Total Operating Enhancements	-	1,505,815	-	-	
1. None         NA         -         -         -           Total Capital Enhancements         -         -         -         -           Total Budget         9,801,991         10,918,235         9,610,785         9,610,785           Compensation Adjustment Estimate         NA         NA         181,500         194,703						
Total Capital Enhancements         -         -         -         -         -           Total Budget         9,801,991         10,918,235         9,610,785         9,610,785           Compensation Adjustment Estimate         NA         NA         181,500         194,703	Capital Enhancements	FY17 Bdgt	FY18 Req	FY18 Rec	FY18 App	
Total Budget         9,801,991         10,918,235         9,610,785         9,610,785           Compensation Adjustment Estimate         NA         NA         181,500         194,703	1. None	NA	-	-	-	
Compensation Adjustment Estimate NA NA 181,500 194,703	Total Capital Enhancements	-	-	-	-	
Compensation Adjustment Estimate NA NA 181,500 194,703						
	Total Budget	9,801,991	10,918,235	9,610,785	9,610,785	
Final Budget 9,801,991 10,918,235 9,792,285 9,805,488	Compensation Adjustment Estimate	NA	NA	181,500	194,703	
	Final Budget	9,801,991	10,918,235	9,792,285	9,805,488	

Board of Commissioners (00200) General Fund (100) FY18 Budget Process

Common Objects	FY16 Act	FY17 Bdgt	FY18 Req	FY18 App	Change	Change
51 - Personal Services	2,197,057	3,110,343	3,171,278	3,237,211	126,868	4.1%
52 - Purch Srvcs / Contracts	266,579	442,991	537,275	537,275	94,284	21.3%
53 - Supplies	75,269	75,520	84,801	84,801	9,281	12.3%
54 - Capital Outlays	14,149	13,809	13,413	13,413	(396)	-2.9%
55 - Interfund / Interdept	350	-	-	-	-	#DIV/0!
57 - Other Costs	325	-	-	-	-	#DIV/0!
Total	2,553,729	3,642,663	3,806,767	3,872,700	230,037	6.3%

Cost Centers	FY16 Act	FY17 Bdgt	FY18 Req	FY18 App	Change	Change
District 1 (00201)	209,437	317,982	338,777	338,777	20,795	6.5%
District 2 (00202)	277,844	330,859	338,288	338,288	7,429	2.2%
District 3 (00203)	217,014	322,034	338,055	338,055	16,021	5.0%
District 4 (00204)	283,341	322,986	338,534	338,534	15,548	4.8%
District 5 (00205)	247,663	318,287	338,481	338,481	20,194	6.3%
District 6 (00206)	256,018	317,982	338,358	338,358	20,376	6.4%
District 7 (00207)	81,002	323,810	338,271	338,271	14,461	4.5%
BOC Administration (00210)	594,395	816,443	842,201	864,844	48,401	5.9%
Clerk's Office (00211)	387,017	572,280	595,802	639,092	66,812	11.7%
Total	2,553,729	3,642,663	3,806,767	3,872,700	230,037	6.3%

Position History	FT Positions
Pos Filled as of 12/31/3016	32
Pos Funded as of MY17	34
Pos Req to be Funded FY18	32
Funded Position Recommend	FT Positions
Positions Filled as of 9/1	31
Positions (Hire in process.)	1
Positions (Previously filled.)	2
Recommended Funded Pos.	34
FY16 Final Expenditures	2,553,729
FY17 Projected Expenditures	3,210,556
FY18 Approved Budget	3,872,700

#### Notes:

In addition to funding the requested one vacant Management Analyst vacant on 9/1/2017, two previously vacant positions (District 2 Commission Aide and Office of the Clerk Office Aide), are funded as full-time positions.

Board of Commissioners (00200) General Fund (100) FY18 Budget Process

Base Budget	FY17 Bdgt	FY18 Req	FY18 Rec	FY18 App
51 - Personal Services. 31 positions funded in base salary budget; 34 funded at MY17. Salaries decr from \$2.2M to \$2.1M. Benefits decr from \$852K to \$822K. [Rec: As requested.]	3,110,343	3,090,312	3,090,312	3,090,312
51a - Fund vacant Mgt Analyst, in hiring process at time of base salary budget run. (See Enhancement #1).	-	-	80,966	80,966
51b - Fund 2 previously filled positions #10899 District 2 Commission Office Aide, #9623 Office of the Clerk Office Assistant. [Rec: Move \$60K District 2 part-time salaries to full-time; add \$43K to Clerk's Office.]	NA	NA	43,290	43,290
52 - Purchased / Contracts. \$224K - Other Prof Svcs - website maintenance and other constituent communication efforts. [Rec: As requested.]	442,991	537,275	537,275	537,275
53 - Supplies.	75,520	84,801	84,801	84,801
54 - Capital Outlays.	13,809	13,413	13,413	13,413
Changes to Base Budget	3,642,663	3,725,801	3,850,057	3,850,057
Operating Enhancements	FY17 Bdgt	FY18 Req	FY18 Rec	FY18 App
1. Fund vacant position #07742 Management Analyst I. See 51a above.	NA	80,966	Recommende I d, see 51a o above. a	d, see 51a
Total Operating Enhancements	-	80,966	-	-
Capital Enhancements  1. NA  Total Capital Enhancements	FY17 Bdgt NA	FY18 Req - -	FY18 Rec - -	FY18 App - -
Total Budget Compensation Adjustment Estimate Final Budget	3,642,663 NA 3,642,663	3,806,767 NA 3,806,767	3,850,057 25,773 3,875,830	3,850,057 22,643 3,872,700
Tillar badget	3,072,003	3,000,707	3,073,030	3,072,700

Budget (02200) General Fund (100) FY18 Budget Process

Common Objects	FY16 Act	FY17 Bdgt	FY18 Req	FY18 App	Change	Change
51 - Personal Services	875,583	1,020,042	1,011,812	911,293	(108,749)	-10.7%
52 - Purch Srvcs / Contracts	23,952	84,617	91,212	209,041	124,424	147.0%
53 - Supplies	7,591	10,000	10,500	10,500	500	5.0%
54 - Capital Outlays	1,479	8,000	4,000	4,000	(4,000)	-50.0%
Total	908,605	1,122,659	1,117,524	1,134,834	12,175	1.1%

Cost Centers	FY16 Act	FY17 Bdgt	FY18 Req	FY18 App	Change	Change
Budget (OMB) (02210)	908,605	1,122,659	1,117,524	1,134,834	12,175	1.1%
Total	908,605	1,122,659	1,117,524	1,134,834	12,175	1.1%

Position History	FT Positions
Pos Filled as of 12/31/2016	7
Pos Funded as of MY17	10
Pos Req to be Funded FY18	10
Funded Position Recommend	FT Positions
Positions Filled as of 9/1	8
Other (None)	-
Recommended Funded Pos.	8
FY16 Final Expenditures	908,605
FY17 Projected Expenditures	995,004
FY18 Approved Budget	1,134,834

Notes: Budget was spun off as it's own office in FY15. It was originally staffed for 10 positions, but has operated at eight since inception. The two positions were to be filled in early FY18 to handle efforts related to getting the new budget system online this summer and expansion of monthly monitoring; however, upon review, one time contracting services will be used.

Budget (02200) General Fund (100) FY18 Budget Process

Base Budget	FY17 Bdgt	FY18 Reg	FY18 Rec	FY18 App
51 - Personal Services. 8 positions funded in base	0.	1-0 1104	120.130	. =
salary; 10 positions funded at MY17. Salaries decr from \$702K to \$648K. Benefits decr from \$318K to \$246K.	1,020,042	893,983	893,983	893,983
[Rec: As requested.]				
52 - Purchased / Contracts. [Rec: As requested.]	84,617	91,212	91,212	91,212
53 - Supplies. [Rec: As requested.]	10,000	10,500	10,500	10,500
54 - Capital Outlays. [Rec: As requested.]	8,000	4,000	4,000	4,000
Changes to Base Budget	1,122,659	999,695	999,695	999,695
Operating Enhancements	FY17 Bdgt	FY18 Req	FY18 Rec	FY18 App
1. Fund 2 Budget & Management Analyst positions Salary and benefits 10 months. [Rec: Revised to use contracted services during FY18 to assist in replacement of the budget system.]	NA	117,829	117,829	117,829
Total Operating Enhancements	-	117,829	117,829	117,829
Capital Enhancements	FY17 Bdgt	FY18 Req	FY18 Rec	FY18 App
1. NA	NA	-	-	-
Total Capital Enhancements	-	-	-	-
Total Budget	1,122,659	1,117,524	1,117,524	1,117,524
Compensation Adjustment Estimate	NA	NA	10,986	17,310
Final Budget	1,122,659	1,117,524	1,128,510	1,134,834

CEO (00100) General Fund (100) FY18 Budget Process

Common Objects	FY16 Act	FY17 Bdgt	FY18 Req	FY18 App	Change	Change
51 - Personal Services	664,545	2,866,787	3,275,535	3,240,826	374,039	13.0%
52 - Purchased / Contracts	305,828	943,738	815,031	815,031	(128,707)	-13.6%
53 - Supplies	5,782	61,727	38,450	38,450	(23,277)	-37.7%
54 - Capital Outlays	-	7,500	65,000	65,000	57,500	766.7%
55 - Interfund / Interdept	9,798	9,516	4,579	4,579	(4,937)	-51.9%
Total	985,953	3,889,268	4,198,595	4,163,886	274,618	7.1%

Cost Centers	FY16 Act	FY17 Bdgt	FY18 Req	FY18 App	Change	Change
Chief Exec Officer (00110)	625,765	440,958	534,311	568,978	128,020	29.0%
Operations (00112)	13,855	25,296	20,465	20,465	(4,831)	-19.1%
Staff (00114)	283,995	302,979	489,342	501,342	198,363	65.5%
Executive Assistant (00120)	456	1,687,970	1,535,308	1,464,982	(222,988)	-13.2%
Public Information (00150)	5,770	1,242,489	1,424,264	1,413,214	170,725	13.7%
Office Of Process Imp (00160)	56,111	189,576	194,605	194,605	5,029	2.7%
Community Relations (00140)	-	-	300	300	300	#DIV/0!
Total	985,953	3,889,268	4,198,595	4,163,886	274,618	7.1%

Position History	FT Positions
Pos Filled as of 12/31/2016	6
Pos Funded as of MY17	24
Pos Req to be Funded FY18	28
	_
Funded Position Recommend	FT Positions
Positions Filled as of 9/1	23
Pos (Translator, Int Aff Coord)	2
Pos (Producer, PR Spec)	2
Pos (Asst to COO, Mgt Analyst)	2
Pos (Producer DCTV)	1
Recommended Funded Pos.	30
FY16 Final Expenditures	985,953
FY17 Projected Expenditures	3,038,465
FY18 Approved Budget	4,163,886
,	

Notes: The Public Information and Executive Assistant cost centers were added to the CEO's Budget in FY17.

4:04 PM 3/1/2018

CEO (00100) General Fund (100) FY18 Budget Process

Base Budget	FY17 Bdgt	FY18 Req	FY18 Rec	FY18 App
51 - Personal Services. Base salary budget funds 23 positions; 24 positions funded at MY17. Salaries inc \$132K from \$1.83M to \$1.97M; salary adjustment dec from \$232K to \$0. Benefits dec \$15K from \$763K to \$748K; automobile allowance dec from \$21K to \$0. [Rec: Added \$33K for automobile allowance.]	2,866,787	2,714,360	2,747,360	2,747,360
51A - Fund two positions currently in hiring process in Public Information (00150) for 12 months. One Producer position (Pos # 06699) and one Public Relation Specialist position (Pos # 15133). Request was for \$120K in salaries only. [Rec: Adjust salaries to match supporting documentation and add in benefits.]	NA	NA	133,546	133,546
52 - Purchased / Contracts. Includes \$150K in management services and \$451K in other professional services. [Rec: As requested.]	943,738	815,031	815,031	815,031
53 - Supplies. Operating supplies dec from \$48K to \$27K. [Rec: As requested.]	61,727	38,450	38,450	38,450
54 - Capital Outlays. [Rec: As requested.]	7,500	65,000	65,000	65,000
55 - Interfund / Interdept. [Rec: As requested.]	9,516	4,579	4,579	4,579
Changes to Base Budget	3,889,268	3,637,420	3,803,966	3,803,966
Operating Enhancements	FY17 Bdgt	FY18 Req	FY18 Rec	FY18 App
1. Fund two new positions (One Translator/Interpreter and one International Affairs Coordinator) in Public Information (00150) for 12 months. Request was for salaries only. [Rec: Fund salaries and benefits for eight months.]	NA	120,000	116,435	116,435
2. Fund two positions in Executive Assistant (00120) for eight months. One Assistant to the COO (Pos # 15265) and one Management Analyst III (Pos # 15110). [Rec: Fund for eight months. Recommended figure reflects partial year salary. Request reflected full year.]	NA	243,644	167,318	167,318
3. Fund one new Producer position in Public Information (00150) for 12 months. [Rec: Fund for eight months. Recommended figure reflects partial year salary. Request is for full year.]	NA	63,985	45,100	45,100


4. Fund two positions currently in hiring process in Public Information (00150) for 12 months. One Producer position (Pos # 06699) and one Public Relation Specialist position (Pos # 15133). Request was for \$120K in salaries only. [Rec: Moved to 51A in base above.]	NA	133,546	Rec in 51A in base above. I	
Total Operating Enhancements	-	561,175	328,853	328,853
Capital Enhancements	FY17 Bdgt	FY18 Req	FY18 Rec	FY18 App
1. None.	NA	-	-	-
Total Capital Enhancements	-	-	-	-
Total Budget	3,889,268	4,198,595	4,132,819	4,132,819
Compensation Adjustment Estimate	NA	NA	31,573	31,067
Final Budget	3,889,268	4,198,595	4,164,392	4,163,886
	·		·	

CEO (00100)
PEG Fund (203)
FY18 Budget Process

Common Objects	FY16 Act	FY17 Bdgt	FY18 Req	FY18 App	Change	Change
51 - Personal Services	58,759	68,921	72,033	72,033	3,112	4.5%
52 - Purch Srvcs / Contracts	129,978	315,116	323,434	323,434	8,318	2.6%
53 - Supplies	52,403	150,607	150,607	150,607	-	0.0%
54 - Capital Outlays	15,480	72,435	80,000	80,000	7,565	10.4%
55 - Interfund / Interdept	-	30,104	-	-	(30,104)	-100.0%
57 - Other Costs	-	560,874	560,874	-	(560,874)	-100.0%
Total	256,620	1,198,057	1,186,948	626,074	(571,983)	-47.7%

Cost Centers	FY16 Act	FY17 Bdgt	FY18 Req	FY18 App	Change	Change
PEG Fund Support (00170)	256,620	1,198,057	1,186,948	626,074	(571,983)	-47.7%
Total	256,620	1,198,057	1,186,948	626,074	(571,983)	-47.7%

Position History	FT Positions
Pos Filled as of 12/31/2016	1
Pos Funded as of MY17	1
Pos Req to be Funded FY18	1
Funded Position Recommend	FT Positions
Positions Filled as of 9/1	1
None	-
Recommended Funded Pos.	1
FY16 Final Expenditures	256,620
FY17 Projected Expenditures	846,816
FY18 Approved Budget	626,074
	· ·



CEO (00100)
PEG Fund (203)
FY18 Budget Process

Base Budget	FY17 Bdgt	FY18 Req	FY18 Rec	FY18 App
51 - Personal Services. [Rec: As requested.]	68,921	72,033	72,033	72,033
52 - Purchased / Contracts. [Rec: As requested.]	315,116	323,434	323,434	323,434
53 - Supplies. [Rec: As requested.]	150,607	150,607	150,607	150,607
54 - Capital Outlays. [Rec: As requested.]	72,435	80,000	80,000	80,000
55 - Interfund / Interdept. [Rec: As requested.]	30,104	-	-	-
57 - Other Costs. \$561K was autoloaded in the base				
budget due to encumbrances that were carried over				
from FY16. These were one-time costs that the	560,874	560,874	-	-
department should not incur again. [Rec: Remove this				
line item for FY18.]				
Changes to Base Budget	1,198,057	1,186,948	626,074	626,074
Operating Enhancements	FY17 Bdgt	FY18 Req	FY18 Rec	FY18 App
1. None.	NA	-	-	-
Total Operating Enhancements	-	-	-	-
Capital Enhancements	FY17 Bdgt	FY18 Req	FY18 Rec	FY18 App
1. None.	NA	-	-	-
Total Capital Enhancements	-	-	-	-
Total Budget	1,198,057	1,186,948	626,074	626,074

Child Advocacy Center (04000) General Fund (100) FY18 Budget Process

Common Objects	FY16 Act	FY17 Bdgt	FY18 Req	FY18 App	Change	Change
51 - Personal Services	2,345,247	2,525,394	2,630,768	2,626,997	101,603	4.0%
52 - Purchased / Contracts	178,942	179,812	169,693	169,693	(10,119)	-5.6%
53 - Supplies	18,278	21,069	30,600	30,600	9,531	45.2%
54 - Capital Outlays	7,259	-	44,000	44,000	44,000	#DIV/0!
55 - Interfund / Interdept	4,953	5,129	12,827	12,827	7,698	150.1%
Total	2,554,679	2,731,404	2,887,888	2,884,117	152,713	5.6%

Cost Centers	FY16 Act	FY17 Bdgt	FY18 Req	FY18 App	Change	Change
Child Advocate's Ofc (04010)	2,554,679	2,731,404	2,887,888	2,884,117	152,713	5.6%
Total	2,554,679	2,731,404	2,887,888	2,884,117	152,713	5.6%

Position History	FT Positions
Pos Filled as of 12/31/2016	25
Pos Funded as of MY17	28
Pos Req to be Funded FY18	28
Funded Position Recommend	FT Positions
Positions Filled as of 9/1	25
Positions (In Process)	3
Recommended Funded Pos.	28
FY16 Final Expenditures	2,554,679
FY17 Projected Expenditures	2,585,039
FY18 Approved Budget	2,884,117

Notes: Child Advocate was funded at 28 positions MY17. Three positions were in the hiring process at time of budget submittal and are fully funded in the recommendation.

Child Advocacy Center (04000) General Fund (100) FY18 Budget Process

Base Budget	FY17 Bdgt	FY18 Req	FY18 Rec	FY18 App
51 - Personal Services. Base budget funds 25 positions; 28 funded at MY17. [Rec: As requested.]	2,525,394	2,338,497	2,338,497	2,338,497
51A -Fund three positions currently in the hiring process (two Attorney III and one Investigator) for 12 months. [Rec: Moved from 1. in operating enhancements below.]	NA	NA	257,771	257,771
52 - Purchased / Contracts. Includes \$61K in personal vehicle mileage and \$53K in other professional services.	179,812	169,693	169,693	169,693
53 - Supplies. Includes \$18K in operating supplies and \$13K in books & subscriptions.	21,069	30,600	30,600	30,600
55 - Interfund / Interdept. Vehicle insurance charge inc \$5K due to full year funding of vehicle added in previous year.	5,129	10,427	10,427	10,427
Changes to Base Budget	2,731,404	2,549,217	2,806,988	2,806,988
Operating Enhancements	FY17 Bdgt	FY18 Req	FY18 Rec	FY18 App
1. Fund three positions currently in the hiring process (two Attorney III and one Investigator) for 12 months. [Rec: Moved to 51A in base above.]	NA	257,771	Rec in 51A in base above.	Rec in 51A in base above.
2. Salary adjustments. Adjustments for employees whose salaries fall below pay range for similarly qualified employees. [Rec: Not recommended at this time.]	NA	34,500	-	-
3. Vehicles for field investigations. Department requested this item as a capital enhancement below. [Rec: As requested in capital enhancements below.]	NA	NA	46,400	46,400
Total Operating Enhancements	-	292,271	46,400	46,400
Capital Enhancements	FY17 Bdgt	FY18 Req	FY18 Rec	FY18 App
1. Vehicles for field investigations. Request for two vehicles for field investigations. [Rec: Moved to operating enhancements.]	NA	46,400	Rec in operating enhancements above.	Rec in operating enhancements above.
Total Capital Enhancements	-	46,400	-	-
Total Budget Compensation Adjustment Estimate Final Budget	2,731,404 NA 2,731,404	2,887,888 NA 2,887,888	2,853,388 31,674 2,885,062	2,853,388 30,729 2,884,117
	. ,	,	, ,	. ,

Citizen Help Center (07800) General Fund (100) FY18 Budget Process

Common Objects	FY16 Act	FY17 Bdgt	FY18 Req	FY18 App	Change	Change
51 - Personal Services	27,526	299,569	-	154,523	(145,046)	-48.4%
52 - Purchased / Contracts	103,804	235,370	260,070	260,070	24,700	10.5%
53 - Supplies	94	5,000	7,000	7,000	2,000	40.0%
57 - Other Costs	-	9,000	-	-	(9,000)	-100.0%
Total	131,423	548,939	267,070	421,593	(127,346)	-23.2%

Cost Centers	FY16 Act	FY17 Bdgt	FY18 Req	FY18 App	Change	Change
Citizens Help Center (07801)	131,423	548,939	267,070	421,593	(127,346)	-23.2%
Total	131,423	548,939	267,070	421,593	(127,346)	-23.2%

Position History	FT Positions
Pos Filled as of 12/31/2016	-
Pos Funded as of MY17	7
Pos Req to be Funded FY18	-
<b>Funded Position Recommend</b>	FT Positions
Positions Filled as of 9/1	-
Other (Maintain FY17 funding)	2
Recommended Funded Pos.	2
FY16 Final Expenditures	131,423
FY17 Projected Expenditures	175,777
FY18 Approved Budget	421,593

Notes: Citizen Help Center (311) is developing an operations plan for FY18. Personal services recommendation maintains FY17 funding level until Funding levels for FY18 do not reflect the the CRM Cloud Migration Phase III capital project for \$300,000.

Citizen Help Center (07800) General Fund (100) FY18 Budget Process

Base Budget	FY17 Bdgt	FY18 Req	FY18 Rec	FY18 App
51 - Personal Services. Zero positions funded in base salary budget; seven funded at MY17. Department is reviewing operating model and may request positions at a later time. [Rec: Maintain funding level for two positions as passed in Feb17 budget until a permanent staffing model is determined.]	299,569	-	154,523	154,523
52 - Purchased / Contracts. \$224K for temporary personnel services. [Rec: As requested.]	235,370	260,070	260,070	260,070
53 - Supplies. [Rec: As requested.]	5,000	7,000	7,000	7,000
57 - Other Costs. [Rec: As requested.]	9,000	-	-	-
Changes to Base Budget	548,939	267,070	421,593	421,593
Operating Enhancements	FY17 Bdgt	FY18 Req	FY18 Rec	FY18 App
1. None.	NA	<u>-</u>	-	-
Total Operating Enhancements	-	-	-	-
Capital Enhancements	FY17 Bdgt	FY18 Req	FY18 Rec	FY18 App
1. Department had a planned capital project for CRM Cloud Migration Phase III for \$300,000. [Funded by BOC on Dec 12th (Agenda# 2017-1198)]	NA	NA	Funded in 2017	Funded in 2017
Total Capital Enhancements	-	-	-	-
Total Budget	548,939	267,070	421,593	421,593

Clerk Superior Court (03600) General Fund (100) FY18 Budget Process

**Position History** 

Common Objects	FY16 Act	FY17 Bdgt	FY18 Req	FY18 App	Change	Change
51 - Personal Services	6,302,324	6,385,714	6,574,955	6,526,590	140,876	2.2%
52 - Purch Srvcs / Contracts	977,806	1,122,643	1,001,283	942,763	(179,880)	-16.0%
53 - Supplies	111,799	110,386	109,625	109,625	(761)	-0.7%
54 - Capital Outlays	8,570	12,000	3,000	3,000	(9,000)	-75.0%
57 - Other Costs	11,206	11,206	11,206	11,206	-	0.0%
61 - Other Financing Uses	-	-	537,782	-	-	#DIV/0!
Total	7,411,704	7,641,949	8,237,851	7,593,184	(48,765)	-0.6%

Cost Centers	FY16 Act	FY17 Bdgt	FY18 Req	FY18 App	Change	Change
Clerk Superior Court (03601)	6,945,118	7,182,748	7,745,210	7,100,543	(82,205)	-1.1%
Clerk Superior Court (03610)	8	-	-	-	-	#DIV/0!
Board of Equalization (03611)	466,578	459,201	492,641	492,641	33,440	7.3%
Total	7,411,704	7,641,949	8,237,851	7,593,184	(48,765)	-0.6%

Pos Filled as of 12/31/2016	87
Pos Funded as of MY17	87
Pos Req to be Funded FY18	89
Funded Position Recommend	FT Positions
Positions Filled as of 9/1	89
Recommended Funded Pos.	87
FY15 Final Expenditures	7,634,664
FY16 Final Expenditures	7,411,704
FY17 Projected Expenditures	7,454,747
FY18 Approved Budget	7,593,184

**FT Positions** 

Notes: The Clerk's Office generally maintains 87 positions filled, but on occasion fills to 89 within available funding.

Department has \$538K of additional new funding related to Year 4 of 5 on upgrading their case management system. This is the amount under Other Financing Uses in their request. The recommendation shows on the CIP schedule.

Clerk Superior Court (03600) General Fund (100) FY18 Budget Process

Base Budget	FY17 Bdgt	FY18 Req	FY18 Rec	FY18 App
51 - Personal Services. Base salary budget fund 89 filled positions; 87 funded at MY17. Salaries increased from \$4.3M to \$4.5M. [Rec: This line shows the amount for 89 positions at time of salary run. 51a shows the reduction for the two positions now vacant.]	6,385,714	6,574,955	6,574,955	6,574,955
51a - Department overfilled positions (89) at time of base salary budget run. As of 9/17, 87 positions were filled. This brings back to FY17 funding level.	NA	NA	(121,707)	(121,707)
52 - Purchased / Contracts. Department requested reductions in temporary personnel services from \$100K to \$52K, rental of equipment from \$73K to \$51K, decreased postage from \$122K to \$90K, and decreased other miscellaneous from \$150K to \$120K to offset increase in positions given adjustment since comp and class.	1,122,643	942,763	942,763	942,763
53 - Supplies.	110,386	109,625	109,625	109,625
54 - Capital Outlays.	12,000	3,000	3,000	3,000
57 - Other Costs.	11,206	11,206	11,206	11,206
Changes to Base Budget	7,641,949	7,641,549	7,519,842	7,519,842
Operating Enhancements	FY17 Bdgt	FY18 Req	FY18 Rec	FY18 App
1. No operating enhancements requested.	NA	<u>.</u> -	-	-
Total Operating Enhancements	-	-	-	-
Capital Enhancements	FY17 Bdgt	FY18 Req	FY18 Rec	FY18 App
Odyssey case management system (year 4 of 5).	NA	537,782	Recommende d, see CIP.	Recommende d, see CIP.
2. Replace carpet.	NA	58,520	To be reviewed with SPLOST.	To be reviewed with SPLOST.
Total Capital Enhancements	-	596,302	-	-
Total Budget	7,641,949	8,237,851	7,519,842	7,519,842
Compensation Adjustment Estimate	NA	NA	68,005	73,342
Final Budget	7,641,949	8,237,851	7,587,847	7,593,184

Community Service Board (07200) General Fund (100) FY18 Budget Process

Common Objects	FY16 Act	FY17 Bdgt	FY18 Req	FY18 App	Change	Change
57 - Other Costs	1,984,057	2,084,057	2,084,057	2,134,057	50,000	2.4%
61 - Other Financing Uses	-	-	739,700	-		
Total	1,984,057	2,084,057	2,823,757	2,134,057	50,000	2.4%
Cost Contors	EV16 Act	EV17 Ddat	EV10 Dog	EV10 Ann	Chango	Chango

Cost Centers	FY16 Act	FY17 Bdgt	FY18 Req	FY18 App	Change	Change
Community Svc Board (07201)	1,984,057	2,084,057	2,823,757	2,134,057	50,000	2.4%
Total	1,984,057	2,084,057	2,823,757	2,134,057	50,000	2.4%

Position History	FT Positions
Pos Filled as of 12/31/2016	-
Pos Funded as of MY17	-
Pos Req to be Funded FY18	-
Funded Position Recommend	FT Positions
No Positions	NA
FY16 Final Expenditures	2,084,057

2,084,052

2,084,057

FY17 Projected Expenditures

FY18 Approved Budget

Notes: This agency is subsidized by the county. DeKalb provides about 7% of their total funding. The rest comes from state (43%), federal (3%), fee-for-services (43%), and other sources (4%).

The request under Other Financing Uses represents capital projects.

Community Service Board (07200) General Fund (100) FY18 Budget Process

Base Budget	FY17 Bdgt	FY18 Req	FY18 Rec	FY18 App
57 - Other Costs. Monthly agency funding payments.	2,084,057	2,084,057	2,084,057	2,084,057
[Rec: As requested.]	2,004,037	2,004,037	2,004,037	2,004,037
Changes to Base Budget	2,084,057	2,084,057	2,084,057	2,084,057
Operating Enhancements	FY17 Bdgt	FY18 Req	FY18 Rec	FY18 App
1. Substance abuse funding. Added by BOC on 2/27.	NA	NA	NA	50,000
Total Operating Enhancements	-	-	-	50,000
Capital Enhancements	FY17 Bdgt	FY18 Req	FY18 Rec	FY18 App
			To be	To be
1. Roof replacement at the Fox Center	NA	229,700	reviewed with	reviewed with
			SPLOST.	SPLOST.
			To be	To be
2. Exterior wall repair at the Fox Center	NA	60,000	reviewed with	reviewed with
			SPLOST.	SPLOST.
			To be	To be
3. Roof replacement at the Crisis Center	NA	150,000	reviewed with	reviewed with
			SPLOST.	SPLOST.
			To be	To be
4. Restroom renovation - MRC	NA	120,000	reviewed with	reviewed with
			SPLOST.	SPLOST.
			To be	To be
5. Roof replacement at Kirkwood facility	NA	150,000	reviewed with	reviewed with
			SPLOST.	SPLOST.
			To be	To be
6. HVAC replacement	NA	30,000	reviewed with	reviewed with
•			SPLOST.	SPLOST.
Total Capital Enhancements	-	739,700	-	-
Total Budget	2,084,057	2,823,757	2,084,057	2,134,057

Contribution (09043)
Designated Fund (271)
FY18 Budget Process

Common Objects	FY16 Act	FY17 Bdgt	FY18 Req	FY18 Rec	Change	Change
61 - Other Financing Uses	-	-	-	-	-	#DIV/0!
Total	-	-	-	-	-	#DIV/0!

Cost Centers	FY16 Act	FY17 Bdgt	FY18 Req	FY18 Rec	Change	Change
Contribution to Capital (09043)	-	-	-	-	-	#DIV/0!
Total	-	-	-	-	-	#DIV/0!

Position History	FT Positions
Pos Filled as of 12/31/2016	NA
Pos Funded as of MY17	NA
Pos Req to be Funded FY18	NA
Funded Position Recommend	FT Positions
No Positions	NA
FY16 Final Expenditures	-
FY17 Projected Expenditures	-

Notes: For clarity, Contributions to Capital were moved out of Non-Departmental for FY18. Parks & Recreation and Roads & Drainage are covered with SPLOST for FY18. There are no additional projects recommended from this fund.

Contribution (09043)
Designated Fund (271)
FY18 Budget Process

Budget	FY17 Bdgt	FY18 Req	FY18 Rec	FY18 App
A. No projects. Roads and Park covered by SPLOST.	-	-	-	
Budget	-	-	-	-

Contributions (09042)
Fire Fund (270)
FY18 Budget Process

Common Objects	FY16 Act	FY17 Bdgt	FY18 Req	FY18 Rec	Change	Change
61 - Other Financing Uses	-	-	-	74,899	74,899	#DIV/0!
Total	-	-	-	74,899	74,899	#DIV/0!

Cost Centers	FY16 Act	FY17 Bdgt	FY18 Req	FY18 Rec	Change	Change
Contribution to Capital (09042)	-	-	-	74,899	74,899	#DIV/0!
Total	-	-	-	74,899	74,899	#DIV/0!

Position History	FT Positions
Pos Filled as of 12/31/2016	NA
Pos Funded as of MY17	NA
Pos Req to be Funded FY18	NA
Funded Position Recommend	FT Positions
No Positions	NA
FY16 Final Expenditures	-
FY17 Projected Expenditures	-
FY18 Recommended Budget	74,899

Notes: For clarity, Contributions to Capital were moved out of Non-Departmental for FY18. Also, most Fire related capital is now covered in the SPLOST Fund.

Contributions (09042)
Fire Fund (270)
FY18 Budget Process

Budget	FY17 Bdgt	FY18 Req	FY18 Rec	FY18 App
A. Year Four of Project Dox (Permitting Tool)	-	-	74,899	
Budget	-	-	74,899	-

Contributions (09041)
General Fund (100)
FY18 Budget Process

Common Objects	FY16 Act	FY17 Bdgt	FY18 Req	FY18 Rec	Change	Change
61 - Other Financing Uses	-	-	-	1,552,782	1,552,782	#DIV/0!
Total	-	-	-	1,552,782	1,552,782	#DIV/0!

Cost Centers	FY16 Act	FY17 Bdgt	FY18 Req	FY18 Rec	Change	Change
Contributions to Capital (09041	-	-	-	1,552,782	1,552,782	#DIV/0!
Total	-	-	-	1,552,782	1,552,782	#DIV/0!

Position History	FT Positions
Pos Filled as of 12/31/2016	NA
Pos Funded as of MY17	NA
Pos Req to be Funded FY18	NA
	_
Funded Position Recommend	FT Positions
No Positions	NA
FY16 Final Expenditures	-
FY17 Projected Expenditures	
FY18 Recommended Budget	1,552,782

Notes: For clarity, Contributions to Capital were moved out of Non-Departmental for FY18. These projects (on the next page) are not associated with SPLOST.

Contributions (09041) General Fund (100) FY18 Budget Process

Budget	FY17 Bdgt	FY18 Req	FY18 Rec	FY18 App
A. Clerk of Court's Case Management System (Year 4 of 5).	-	-	537,782	
C. IT Customer Resource Management Cloud.	-	-	290,000	
D. IT Active Directory Replacement.	-	-	525,000	
F. Library Parking Lot (Chamblee, for State match).	-	-	200,000	
Budget	-	-	1,552,782	-

Contributions (09045)
Police Fund (274)
FY18 Budget Process

Common Objects	FY16 Act	FY17 Bdgt	FY18 Req	FY18 Rec	Change	Change
61 - Other Financing Uses	-	-	-	-	-	#DIV/0!
Total	-	-	-	-	-	#DIV/0!

Cost Centers	FY16 Act	FY17 Bdgt	FY18 Req	FY18 Rec	Change	Change
Contribution to Capital (09045)	-	-	-	-	-	#DIV/0!
Total	-	-	-	-	-	#DIV/0!

Position History	FT Positions
Pos Filled as of 12/31/2016	NA
Pos Funded as of MY17	NA
Pos Req to be Funded FY18	NA
	-
Funded Position Recommend	FT Positions
No Positions	NA
FY16 Final Expenditures	-
FY17 Projected Expenditures	-
FY18 Recommended Budget	-

Notes: For clarity, Contributions to Capital were moved out of Non-Departmental for FY18. SPLOST covers all Police requests.

Contributions (09045)
Police Fund (274)
FY18 Budget Process

Budget	FY17 Bdgt	FY18 Req	FY18 Rec	FY18 App
A. Police requests covered by SPLOST.	-	-	-	
Budget	-	-	-	-

Contributions (09044)
Unincorporated Fund (272)
FY18 Budget Process

Common Objects	FY16 Act	FY17 Bdgt	FY18 Req	FY18 Rec	Change	Change
61 - Other Financing Uses	-	-	-	328,814	328,814	#DIV/0!
Total	-	-	-	328,814	328,814	#DIV/0!

Cost Centers	FY16 Act	FY17 Bdgt	FY18 Req	FY18 Rec	Change	Change
Contribution to Capital (09044)	-	-	-	328,814	328,814	#DIV/0!
Total	-	-	-	328,814	328,814	#DIV/0!

Position History	FT Positions		
Pos Filled as of 12/31/2016	NA		
Pos Funded as of MY17	NA		
Pos Req to be Funded FY18	NA		
Funded Position Recommend	FT Positions		
No Positions	NA		
FY16 Final Expenditures	-		
FY17 Projected Expenditures	-		
FY18 Recommended Budget	328,814		

Notes: For clarity, Contributions to Capital were moved out of Non-Departmental for FY18.

Contributions (09044)
Unincorporated Fund (272)
FY18 Budget Process

Budget	FY17 Bdgt	FY18 Req	FY18 Rec	FY18 App
A. Year Four of Project Dox (Permitting Tool)	-	-	328,814	
Budget	-	-	328,814	-

Cooperative Extension Service (06900) General Fund (100) FY18 Budget Process

Common Objects	FY16 Act	FY17 Bdgt	FY18 Req	FY18 App	Change	Change
51 - Personal Services and Emp	637,815	730,408	693,750	807,400	76,992	10.5%
52 - Purchased / Contracted Se	43,381	69,881	85,169	71,937	2,056	2.9%
53 - Supplies	48,251	58,328	132,228	132,228	73,900	126.7%
55 - Interfund / Interdepartme	13,721	25,466	31,980	31,980	6,514	25.6%
57 - Other Costs	844	21,300	21,800	21,800	500	2.3%
Total	744,011	905,383	964,927	1,065,345	159,962	17.7%

Cost Centers	FY16 Act	FY17 Bdgt	FY18 Req	FY18 App	Change	Change
Administration (06901)	419,232	414,004	387,073	451,023	37,019	8.9%
Youth Program (06910)	146,495	176,945	196,479	212,486	35,541	20.1%
Family & Consumer Sc (06930)	55,264	154,462	236,234	233,634	79,172	51.3%
Horticulture & Lands (06935)	123,017	159,972	145,141	168,202	8,230	5.1%
Community Dev.&Progr (06940	3	-	-	-	-	#DIV/0!
Total	744,011	905,383	964,927	1,065,345	159,962	17.7%

Position History	FT Positions
Pos Filled as of 12/31/2016	11
Pos Funded as of MY17	13
Pos Req to be Funded FY18	13
Funded Position Recommend	FT Positions
Positions Filled as of 9/1	8
Positions (In Process)	5
Recommended Funded Pos.	13
FY16 Final Expenditures	744,011
FY17 Projected Expenditures	829,333
FY18 Approved Budget	1,065,345

Notes: County had previously operated the Mobile Farmers Market via grant funding from the Centers for Disease Control and Prevention. \$70K recommended for the continuing operations since the grant has run out.

Department had five funded vacancies at the time of the base salary run that were filled afterwards.

Cooperative Extension Service (06900) General Fund (100) FY18 Budget Process

Base Budget	FY17 Bdgt	FY18 Req	FY18 Rec	FY18 App
51 - Personal Services. Base salary budget funds eight positions; 13 positions funded at MY17. Salaries dec \$142K from \$454K to \$312K. Benefits dec \$69K from \$265K to \$196K.	730,408	519,940	519,940	519,940
51A - Fund Human Services Director, Senior Services Administrator, Youth Services Coordinator, Sr., and Special Projects Coordinator positions in hiring process when base salary budget was run.	NA	NA	276,105	276,105
52 - Purchased / Contracts. Request includes \$18K for other professional services, \$19K for telephone service, \$13K for mileage, and \$19K for training & conferences. [Rec: Reduced telephone service and training & conferences to FY17 budget levels. Reduced mileage by \$2,700.]	69,881	85,169	71,937	71,937
53 - Supplies. Request includes \$121K for operating supplies. Increase is related to funding the mobile farmers market program that was previously grantfunded. [Rec: Moved \$70K in operating supplies related to the Mobile Farmers Market to enhancements.]	58,328	132,228	62,228	62,228
55 - Interfund / Interdept.	25,466	31,980	31,980	31,980
57 - Other Costs.	21,300	21,800	21,800	21,800
Changes to Base Budget	905,383	791,117	983,990	983,990
Operating Enhancements	FY17 Bdgt	FY18 Req	FY18 Rec	FY18 App
1. Fund Extension Agent (Pos # 04914) filled after base salary budget was generated for 12 months in Horticulture & Land cost center (06935). Request included only salary. [Rec: Added \$72,061 to base above including salary and benefits.]	NA	48,000	Rec in 51A in base above.	Rec in 51A in base above.
2. Fund three positions (two Administrative Specialists (Pos # 00213, 00214) and one Office Assistant (Pos # 00290)) filled after base salary budget was generated for 12 months in Administration cost center (06901). Request included only salary. [Rec: Added \$164,027 to base above including salary and benefits.]	NA	103,000	Rec in 51A in base above.	Rec in 51A in base above.

3. Fund ES Public Education Specialist (Pos # 10912) vacated in June in Youth Program cost center (06910). Request included only salary. [Rec: Added \$40,017 to base above including salary and benefits.]	NA	22,810	Rec in 51A in base above.	Rec in 51A in base above.
4. Fund the Fresh on DeK Mobile Farmers Market. This program was previously funded by a CDC grant which has expired. [Rec: Moved from base request above.]	NA	NA	70,000	70,000
Total Operating Enhancements	-	173,810	70,000	70,000
Capital Enhancements	FY17 Bdgt	FY18 Req	FY18 Rec	FY18 App
1. None.	NA	-	-	-
Total Capital Enhancements	-	-	-	-
Total Budget	905,383	964,927	1,053,990	1,053,990
Compensation Adjustment Estimate	NA	NA	6,947	11,355
Final Budget	905,383	964,927	1,060,937	1,065,345
<u>-                                    </u>				

County Jail (10000)
County Jail Fund (204)
FY18 Budget Process

Common Objects	FY16 Act	FY17 Bdgt	FY18 Req	FY18 App	Change	Change
53 - Supplies	(158)	-	-	-	-	#DIV/0!
61 - Other Financing Uses	1,626,980	1,269,500	1,270,000	1,242,000	(27,500)	-2.2%
Total	1,626,822	1,269,500	1,270,000	1,242,000	(27,500)	-2.2%

Cost Centers	FY16 Act	FY17 Bdgt	FY18 Req	FY18 App	Change	Change
County Jail (10204)	1,626,822	1,269,500	1,270,000	1,242,000	(27,500)	-2.2%
Total	1,626,822	1,269,500	1,270,000	1,242,000	(27,500)	-2.2%

Position History	FT Positions
Pos Filled as of 12/31/2016	-
Pos Funded as of MY17	-
Pos Req to be Funded FY18	-
Funded Position Recommend	FT Positions
No positions	NA
FY16 Final Expenditures	1,626,822
FY17 Projected Expenditures	1,269,500
E)(40 A	
FY18 Approved Budget	1,242,000

Note: This amount is used to subsidize jail operations and is transferred to the General Fund.

County Jail (10000)
County Jail Fund (204)
FY18 Budget Process

Base Budget	FY17 Bdgt	FY18 Req	FY18 Rec	FY18 App
53 - Supplies.	-	-	-	-
61 - Other Financing Uses.	1,269,500	1,270,000	1,242,000	1,242,000
Changes to Base Budget	1,269,500	1,270,000	1,242,000	1,242,000
Operating Enhancements	FY17 Bdgt	FY18 Req	FY18 Rec	FY18 App
1. NA	NA	-	-	
Total Operating Enhancements	-	-	-	-
Capital Enhancements	FY17 Bdgt	FY18 Req	FY18 Rec	FY18 App
1. NA	NA	-	-	
Total Capital Enhancements	-	-	-	-
Total Budget	1,269,500	1,270,000	1,242,000	1,242,000

Drug Abuse Treatment (02500) DATE Fund (209) FY18 Budget Process

Common Objects	FY16 Act	FY17 Bdgt	FY18 Req	FY18 App	Change	Change
52 - Purch Srvcs / Contracts	130,870	305,080	290,160	290,160	(14,920)	-4.9%
53 - Supplies	27,244	-	-	-	-	#DIV/0!
57 - Other Costs	-	42,244	-	6,987	(35,257)	-83.5%
Total	158,114	347,324	290,160	297,147	(50,177)	-14.4%

Cost Centers	FY16 Act	FY17 Bdgt	FY18 Req	FY18 App	Change	Change
Coop Extension (02562)	13,138	91,332	21,540	28,527	(62,805)	-68.8%
Juvenile/Rebound (02565)	29,772	46,930	35,620	35,620	(11,310)	-24.1%
Magistrate/Diversion (02566)	30,095	54,900	43,000	43,000	(11,900)	-21.7%
Superior/Adult Felony (02567)	62,794	70,300	68,000	68,000	(2,300)	-3.3%
State/DUI Court (02570)	75,457	78,000	73,000	73,000	(5,000)	-6.4%
Superior/Mental Hlth (02577)	23,558	28,850	25,000	25,000	(3,850)	-13.3%
Superior/Veterans (02578)	-	26,100	24,000	24,000	(2,100)	-8.0%
Total	234,815	396,412	290,160	297,147	(99,265)	-25.0%

Position History	FT Positions
Pos Filled as of 12/31/2016	-
Pos Funded as of MY17	-
Pos Req to be Funded FY18	-
	_
Funded Position Recommend	FT Positions
No positions	NA
FY16 Final Expenditures	234,815
FY17 Projected Expenditures	318,067
FY18 Approved Budget	297,147

Note: The revenue for the Drug Abuse Treatment and Education Fund is collected under a Georgia law that allows for additional penalties, in certain controlled substance cases, amounting up to 50% of the original fine.

Drug Abuse Treatment (02500)
DATE Fund (209)
FY18 Budget Process

Base Budget	FY17 Bdgt	FY18 Req	FY18 Rec	FY18 App
52 - Purchased / Contracts. Decrease due to decline in	396,412	290,160	297,147	297,147
revenue.	390,412	290,160	297,147	297,147
Changes to Base Budget	396,412	290,160	297,147	297,147
Operating Enhancements	FY17 Bdgt	FY18 Req	FY18 Rec	FY18 App
1. No operating enhancements requested.	NA	-	-	-
Total Operating Enhancements	-	-	-	-
Capital Enhancements	FY17 Bdgt	FY18 Req	FY18 Rec	FY18 App
1. No capital enhancements requested.	NA	-	-	-
Total Capital Enhancements	-	-	-	-
Total Budget	396.412	290.160	297.147	297.147

Debt Service - Building Authority (09300) Building Authority Debt Service (412) FY18 Budget Process

Common Objects	FY16 Act	FY17 Bdgt	FY18 Req	FY18 App	Change	Change
52 - Purch Srvcs / Contracts	-	6,000	12,000	12,000	6,000	100.0%
58 - Debt Services	3,672,682	3,722,754	3,720,483	3,720,483	(2,271)	-0.1%
Total	3,672,682	3,728,754	3,732,483	3,732,483	3,729	0.1%

Cost Centers	FY16 Act	FY17 Bdgt	FY18 Req	FY18 App	Change	Change
Debt Service (09340)	3,672,682	3,728,754	3,732,483	3,732,483	3,729	0.1%
Total	3,672,682	3,728,754	3,732,483	3,732,483	3,729	0.1%

Pos Filled as of 12/31/2016	-
Pos Funded as of MY17	-
Pos Req to be Funded FY18	-
<b>Funded Position Recommend</b>	FT Positions
No positions	NA
No positions	NA
No positions  FY16 Final Expenditures	NA 3,672,682

FT Positions

Position History

Notes: Series 2013: Principal = \$1,079,550. Interest = \$134,550. Arbitrage Services = \$5,000. The outstanding principal balance on 1/1/18 will be \$5,980,000. The outstanding interest balance will be \$479,587.50 if allowed to go to maturity. This bond series will mature in 2023. Series 2015: Principal = \$2,270,000. Interest = \$360,933. Arbitrage = \$5,000. The outstanding principal balance on 1/1/18 will be \$18,675,000 while the outstanding interest balance will be \$1,659,027 if allowed to go to maturity. This bond series will mature in 2025.

Debt Service - Building Authority (09300) Building Authority Debt Service (412) FY18 Budget Process

Base Budget	FY17 Bdgt	FY18 Req	FY18 Rec	FY18 App
52 - Purchased / Contracts. Arbitrage = \$10,000	6,000	12,000	12,000	12,000
58 - Debt Services. Principal = \$3,215,000. Interest = \$495,483. Paying Agent = \$10,000	3,722,754	3,720,483	3,720,483	3,720,483
Changes to Base Budget	3,728,754	3,732,483	3,732,483	3,732,483
Operating Enhancements	FY17 Bdgt	FY18 Reg	FY18 Rec	FY18 App
1. NA	NA NA	NA	NA	NΑ
Total Operating Enhancements	-	-	-	-
Capital Enhancements	FY17 Bdgt	FY18 Req	FY18 Rec	FY18 App
1. NA	NA	NA	NA	NA
Total Capital Enhancements	-	-	-	-
Total Budget	3,728,754	3,732,483	3,732,483	3,732,483

Debt Service - Countywide Debt (09300) Countywide Debt (410) FY18 Budget Process

Common Objects	FY16 Act	FY17 Bdgt	FY18 Req	FY18 App	Change	Change
52 - Purch Srvcs / Contracts	-	90,000	13,600	13,600	(76,400)	-84.9%
58 - Debt Services	11,606,169	11,689,200	11,747,500	11,747,500	58,300	0.5%
Total	11,606,169	11,779,200	11,761,100	11,761,100	(18,100)	-0.2%

Cost Centers	FY16 Act	FY17 Bdgt	FY18 Req	FY18 App	Change	Change
Debt Service (09310)	11,606,169	11,779,200	11,761,100	11,761,100	(18,100)	-0.2%
Total	11,606,169	11,779,200	11,761,100	11,761,100	(18,100)	-0.2%

Position History	FT Positions
Pos Filled as of 12/31/2016	-
Pos Funded as of MY17	-
Pos Req to be Funded FY18	-
	_
Funded Position Recommend	FT Positions
No positions	-
FY16 Final Expenditures	11,606,169
FY17 Projected Expenditures	11,699,200
FY18 Approved Budget	11.779.100

Notes: Principal = \$10,400,000. Interest = \$1,337,500, Paying Agent = \$10,000. Arbitrage Services = \$13,600. The 2013 Refunding Series is the only outstanding Countywide Debt. The outstanding principal balance on 1/1/18 will be \$32,990,000 while the outstanding interest balance will be \$2,484,000 if allowed to go to maturity. This bond series will mature in 2020.

Debt Service - Countywide Debt (09300) Countywide Debt (410) FY18 Budget Process

Base Budget	FY17 Bdgt	FY18 Req	FY18 Rec	FY18 App
52 - Purchased / Contracts. Arbitrage = \$13,600	90,000	13,600	13,600	13,600
58 - Debt Services. Principal = \$10,400,000. Interest = \$1,337,500. Paying Agent = \$10,000.	11,689,200	11,747,500	11,747,500	11,747,500
Changes to Base Budget	11,779,200	11,761,100	11,761,100	11,761,100
Operating Enhancements	FY17 Bdgt	FY18 Req	FY18 Rec	FY18 App
1. NA	NA	NA	NA	NA
Total Operating Enhancements	-	-	-	-
Capital Enhancements	FY17 Bdgt	FY18 Req	FY18 Rec	FY18 App
1. NA	NA	NA	NA	NA
Total Capital Enhancements	-	-	-	-
Total Budget	11.779.200	11.761.100	11.761.100	11.761.100

Debt Service (09300)
Designated Fund (271)
FY18 Budget Process

Common Objects	FY16 Act	FY17 Bdgt	FY18 Req	FY18 App	Change	Change
52 - Purch Srvcs / Contracts	-	31,534	132,106	132,106	100,572	318.9%
Total	-	31,534	132,106	132,106	100,572	318.9%

Cost Centers	FY16 Act	FY17 Bdgt	FY18 Req	FY18 App	Change	Change
Debt Service-Fire Fund (09375)	-	31,534	132,106	132,106	100,572	318.9%
Total	-	31,534	132,106	132,106	100,572	318.9%

Position History	FT Positions
Pos Filled as of 12/31/2016	-
Pos Funded as of MY17	-
Pos Req to be Funded FY18	-
Funded Position Recommend	FT Positions
No positions	-
FY16 Final Expenditures	-
FY17 Projected Expenditures	31,534
FY18 Approved Budget	132,106

The Designated Fund is responsible for paying 4.96 % of the Public Safety and Judicial Facilities Authority debt service. The increase from 2017 to 2018 reflects the refinancing of the previous bond series. For 2016 and 2017, there was not a principal component to the debt service. Beginning in 2018, a principal payment is now due. For 2018, this principal payment is \$1,045,000.

Debt was created in FY17 as a department level expenditure to create transparency.

Debt Service (09300)
Designated Fund (271)
FY18 Budget Process

Base Budget	FY17 Bdgt	FY18 Req	FY18 Rec	FY18 App
52 - Purchased / Contracts.	31,534	132,106	132,106	132,106
Changes to Base Budget	31,534	132,106	132,106	132,106
Operating Enhancements	FY17 Bdgt	FY18 Req	FY18 Rec	FY18 App
1.	NA	NA	NA	NA
Total Operating Enhancements	-	-	-	-
Capital Enhancements	FY17 Bdgt	FY18 Req	FY18 Rec	FY18 App
1.	NA	NA	NA	NA
Total Capital Enhancements	-	-	-	-
Total Budget	31,534	132,106	132,106	132,106

Debt Service (09300) Fire Fund (270) FY18 Budget Process

Common Objects	FY16 Act	FY17 Bdgt	FY18 Req	FY18 App	Change	Change
52 - Purch Srvcs / Contracts	-	280,941	782,994	681,770	400,829	142.7%
Total	-	280,941	782,994	681,770	400,829	142.7%

Cost Centers	FY16 Act	FY17 Bdgt	FY18 Req	FY18 App	Change	Change
Debt Service-Fire Fund (09375)	-	280,941	782,994	681,770	400,829	142.7%
Total	-	280,941	782,994	681,770	400,829	142.7%

Position History	FT Positions
Pos Filled as of 12/31/2016	-
Pos Funded as of MY17	-
Pos Req to be Funded FY18	-
Funded Position Recommend	FT Positions
No positions	-
FY16 Final Expenditures	-
FY17 Projected Expenditures	280,941
FY18 Approved Budget	681,770

Notes: The Fire Fund is responsible for paying 25.60% of the Public Safety and Judicial Facilities Authority debt service. The increase from 2017 to 2018 reflects the refinancing of the previous bond series. For 2016 and 2017, there was not a principal component to the debt service. Beginning in 2018, a principal payment is now due. For 2018, this principal payment is \$1,045,000.

Debt Service (09300)
Fire Fund (270)
FY18 Budget Process

Base Budget	FY17 Bdgt	FY18 Req	FY18 Rec	FY18 App
52 - Purchased / Contracts.	280,941	782,994	681,770	681,770
Changes to Base Budget	280,941	782,994	681,770	681,770
Operating Enhancements	FY17 Bdgt	FY18 Req	FY18 Rec	FY18 App
NA	NA	NA	NA	NA
Total Operating Enhancements	-	-	-	-
Capital Enhancements	FY17 Bdgt	FY18 Req	FY18 Rec	FY18 App
NA	NA	NA	NA	NA
Total Capital Enhancements	-	-	-	-
	_		_	
Total Budget	280,941	782,994	681,770	681,770

Debt Service - General Fund Debt (09300) General Fund (100) FY18 Budget Process

Common Objects	FY16 Act	FY17 Bdgt	FY18 Req	FY18 App	Change	Change
52 - Purch Srvcs / Contracts	2,382,504	3,728,754	-	-	(3,728,754)	-100.0%
58 - Debt Services	2,074,715	4,271,316	3,683,538	8,385,449	4,114,133	96.3%
Total	4,457,219	8,000,070	3,683,538	8,385,449	385,379	4.8%

Cost Centers	FY16 Act	FY17 Bdgt	FY18 Req	FY18 App	Change	Change
DS - Gen Fund to Bldg (09360)	2,382,504	3,728,754	3,732,483	3,732,483	3,729	0.1%
DS - Gen Fund Other (09370)	2,074,715	4,271,316	4,607,966	4,652,966	381,650	8.9%
Total	4,457,219	8,000,070	8,340,449	8,385,449	385,379	4.8%

Position History	FT Positions
Pos Filled as of 12/31/2016	-
Pos Funded as of MY17	-
Pos Req to be Funded FY18	-
	_
Funded Position Recommend	FT Positions
No positions	-
FY16 Final Expenditures	4,457,219
FY17 Projected Expenditures	8,000,070
FY18 Approved Budget	8,385,449

"Debt Service" is a department level unit to make debt payments transparent and also separate this funding from normal operations or non-departmental units.

In the General Fund, it pays for TAN interest, Building Fund, COPs, Urban Redevelopment Agency, and Public Safety & Judicial Facilities Authority debt service. The monies for the Building Fund (412), Urban Redevelopment Fund (414), and PS&JFA Fund (413) are transferred to those funds then paid out. The TAN interest and COPs are paid from the General Fund (100).

Debt Service - General Fund Debt (09300) General Fund (100) FY18 Budget Process

Base Budget	FY17 Bdgt	FY18 Req	FY18 Rec	FY18 App
52 - Purchased / Contracts.				
58 - Debt Services.	NA	NA	NA	NA
Urban Redevelopment Agency - Series 2010; recorders court and magistrate court; police precinct; and neighborhood justice protection center. Transferred to Urban Redevelopment Fund 414.	585,094	714,073	714,073	714,073
Urban Redevelopment Agency - Series 2010: Paying Agent Fees. Transferred to URA Fund (412).	-	1,000	1,000	1,000
Building Authority: Series 2013 Refunding (Series 2003) - Juvenile Court Building Parking Deck. Transferred to Building Authority Fund (412).	1,075,250	1,079,550	1,079,550	1,079,550
Building Authority: Series 2015 Refunding (Series 2005) - Juvenile Court Building. Transferred to Building Authority Fund (412).	2,637,504	2,630,933	2,630,933	2,630,933
Building Authority: Paying Agent Fees / Other Professional Services. Transferred to Building Authority Fund (412).	16,000	22,000	22,000	22,000
Public Safety & Judicial Facilities Authority (PS&JFA): Series 2015 Refunding (Series 2004) - West Exchange Buildings. Transferred to PS&JFA Fund (413). This is the allocation (9.55%) of General Fund functions at West Exchange.	-	254,355	254,355	254,355
COPs: Series 2013 (Prepay Series 2003 - 6-story office building, adjacent parking deck, and 9-story courthouse. Paid directly from General Fund (100).	1,951,475	1,953,900	1,953,900	1,953,900
COPs: Series 2016 - Animal Shelter. Paid Directly from General Fund (100).	1,374,747	1,327,238	1,372,238	1,372,238
Tax Anticipation Notes (TANs). Series 2018 - Issuance / Interest. Paid directly from General Fund (100).	350,000	350,000	350,000	350,000
COPs / TANs: Paying Agent Fees.	10,000	7,400	7,400	7,400
Changes to Base Budget	8,000,070	8,340,449	8,385,449	8,385,449
Operating Enhancements	FY17 Bdgt	FY18 Req	FY18 Rec	FY18 App
1. NA	NA	NA	NA	NA
Total Operating Enhancements	-	-	-	-
Capital Enhancements	FY17 Bdgt	FY18 Req	FY18 Rec	FY18 App

1. NA	NA	NA	NA	NA
Total Capital Enhancements	-	-	-	-
Total Budget	8,000,070	8,340,449	8,385,449	8,385,449

Debt Service (09300) Police Fund (274) FY18 Budget Process

Common Objects	FY16 Act	FY17 Bdgt	FY18 Req	FY18 App	Change	Change
52 - Purch Srvcs / Contracts	-	474,532	1,304,148	1,304,148	829,616	174.8%
Total	-	474,532	1,304,148	1,304,148	829,616	174.8%

Cost Centers	FY16 Act	FY17 Bdgt	FY18 Req	FY18 App	Change	Change
Debt Service - Police (09385)	-	474,532	1,304,148	1,304,148	829,616	174.8%
Total	-	474,532	1,304,148	1,304,148	829,616	174.8%

Position History	FT Positions
Pos Filled as of 12/31/2016	-
Pos Funded as of MY17	-
Pos Req to be Funded FY18	-
Funded Position Recommend	FT Positions
No positions	-
FY16 Final Expenditures	-
FY17 Projected Expenditures	474,532
FY18 Approved Budget	1,304,148

The Designated Fund is responsible for paying 48.97% of the Public Safety and Judicial Facilities Authority debt service. The increase from 2017 to 2018 reflects the refinancing of the previous bond series. For 2016 and 2017, there was not a principal component to the debt service. Beginning in 2018, a principal payment is now due. For 2018, this principal payment is \$1,045,000.

The departmental level Debt entity was created in FY17 to make debt payments more transparent.

Debt Service (09300)
Police Fund (274)
FY18 Budget Process

Base Budget	FY17 Bdgt	FY18 Req	FY18 Rec	FY18 App
52 - Purchased / Contracts.	474,532	1,304,148	1,304,148	1,304,148
Changes to Base Budget	474,532	1,304,148	1,304,148	1,304,148
Operating Enhancements	FY17 Bdgt	FY18 Req	FY18 Rec	FY18 App
1. NA	NA	NA	NA	NA
Total Operating Enhancements	-	-	-	-
Capital Enhancements	FY17 Bdgt	FY18 Req	FY18 Rec	FY18 App
1. NA	NA	NA	NA	NA
Total Capital Enhancements	-	-	-	-
	·	·		
Total Budget	474,532	1,304,148	1,304,148	1,304,148

Debt Service - Public Safety & Judicial Facilities (09300)
Public Safety & Judicial Facilities Authority (413)
FY18 Budget Process

Common Objects	FY16 Act	FY17 Bdgt	FY18 Req	FY18 App	Change	Change
51 - Personal Services	-	-	-	-	-	#DIV/0!
52 - Purch Srvcs / Contracts	600	1,612,807	15,400	15,400	(1,597,407)	-99.0%
58 - Debt Services	1,608,421	-	1,602,844	2,647,844	2,647,844	#DIV/0!
61 - Other Financing Uses	-	-	-	-	-	#DIV/0!
Total	1,609,021	1,612,807	1,618,244	2,663,244	1,050,437	65.1%

Cost Centers	FY16 Act	FY17 Bdgt	FY18 Req	FY18 App	Change	Change
Debt Service (09340)	1,609,021	1,612,807	1,618,244	2,663,244	1,050,437	65.1%
Total	1,609,021	1,612,807	1,618,244	2,663,244	1,050,437	65.1%

Position History	FT Positions
Pos Filled as of 12/31/2016	-
Pos Funded as of MY17	-
Pos Req to be Funded FY18	-
	_
<b>Funded Position Recommend</b>	FT Positions
No positions	NA
No positions	NA
No positions	NA
No positions  FY16 Final Expenditures	NA 1,609,021

Notes: Principal = \$1,045,000. Interest = \$1,062,843.76. Arbitrage Services = \$15,400. Departmental contributions are based upon the floor space occupied by the department: Fire (25.6%), Transportation/Parks & Recreation (4.96%), Police (48.97%), E911 (10.92%) and General (9.55%). The 2015 Refunding Series is the only outstanding PS&JFA Debt. The outstanding principal balance on 1/1/18 will be \$36,395,000 while the outstanding interest balance will be \$15,720,869 if allowed to go to maturity. This bond series will mature in 2034.

Debt Service - Public Safety & Judicial Facilities (09300)
Public Safety & Judicial Facilities Authority (413)
FY18 Budget Process

Base Budget	FY17 Bdgt	FY18 Req	FY18 Rec	FY18 App
52 - Purchased / Contracts. Arbitrage = \$15,400	1,612,807	15,400	15,400	15,400
58 - Debt Services. Principal = \$1,045,000. Interest =	1 612 907	1 602 944	2 647 944	2647944
\$1,602,844.	1,612,807	1,602,844	2,647,844	2,647,844
61 - Other Financing Uses.	-	-	-	
Changes to Base Budget	3,225,614	1,618,244	2,663,244	2,663,244
Operating Enhancements	FY17 Bdgt	FY18 Req	FY18 Rec	FY18 App
1. NA	NA	NA	NA	NA
Total Operating Enhancements	-	-	-	-
Capital Enhancements	FY17 Bdgt	FY18 Req	FY18 Rec	FY18 App
1. NA	NA	NA	NA	NA
Total Capital Enhancements	-	-	-	-
Total Budget	3,225,614	1,618,244	2,663,244	2,663,244

Debt Service - Unincorporated Debt (09300) Unincorporated Debt (411) FY18 Budget Process

Common Objects	FY16 Act	FY17 Bdgt	FY18 Req	FY18 App	Change	Change
52 - Purch Srvcs / Contracts	-	100,000	1,800	1,800	(98,200)	-98.2%
58 - Debt Services	4,015,651	6,579,788	6,579,788	10,279,788	3,700,000	56.2%
Total	4,015,651	6,679,788	6,581,588	10,281,588	3,601,800	53.9%
Cost Centers	FY16 Act	FY17 Bdgt	FY18 Req	FY18 App	Change	Change
Debt Service (09310)	4,015,651	6,679,788	6,581,588	10,281,588	3,601,800	53.9%
Total	4,015,651	6,679,788	6,581,588	10,281,588	3,601,800	53.9%

Position History	FT Positions
Pos Filled as of 12/31/2016	-
Pos Funded as of MY17	-
Pos Req to be Funded FY18	-
Funded Position Recommend	FT Positions
No positions	NA
FY16 Final Expenditures	4,015,651
FY17 Projected Expenditures	6,589,788
FY18 Approved Budget	10,281,588

Notes: Principal = \$3,700,000. Interest = \$6,569,787.50, Paying Agent = \$10,000. Arbitrage Services = \$1,500. The first principal payment for this refinancing series is 2018. The 2018 principal payment underlies the increase in this fund from 2017 to 2018. The 2016 Refunding Series is the only outstanding Unincorporated Debt. The outstanding principal balance on 1/1/18 will be \$143,335,000 while the outstanding interest balance will be \$50,046,813.50 if allowed to go to maturity. This bond series will mature in 2030.

Debt Service - Unincorporated Debt (09300) Unincorporated Debt (411) FY18 Budget Process

Base Budget	FY17 Bdgt	FY18 Req	FY18 Rec	FY18 App
52 - Purchased / Contracts. Arbitrage = \$1,800	100,000	1,800	1,800	1,800
58 - Debt Services. Principal = \$3,700,000. Interest = \$6,569,787.50. Paying Agent = \$10,000.	4,015,651	6,579,788	10,279,788	10,279,788
Changes to Base Budget	4,115,651	6,581,588	10,281,588	10,281,588
Operating Enhancements	FY17 Bdgt	FY18 Req	FY18 Rec	FY18 App
1. NA	NA	NA	NA	NA
Total Operating Enhancements	-	-	-	-
Capital Enhancements	FY17 Bdgt	FY18 Req	FY18 Rec	FY18 App
1. NA	NA	NA	NA	NA
Total Capital Enhancements	-	-	-	-
Total Budget	4.115.651	6.581.588	10.281.588	10.281.588

Debt Service - URA (09300) Urban Redevelopment Agency Debt (414) FY18 Budget Process

Total

Common Objects	FY16 Act	FY17 Bdgt	FY18 Req	FY18 app	Change	Change
58 - Debt Services	736,744	726,709	715,073	715,073	(11,636)	-1.6%
61 - Other Financing Uses	-	-	-	-	-	#DIV/0!
Total	736,744	726,709	715,073	715,073	(11,636)	-1.6%
Cost Centers	FY16 Act	FY17 Bdgt	FY18 Req	FY18 App	Change	Change
Debt Service (09310)	736,744	726,709	715,073	715,073	(11,636)	-1.6%

726,709

715,073

736,744

Position History	FT Positions
Pos Filled as of 12/31/2016	-
Pos Funded as of MY17	-
Pos Req to be Funded FY18	-
	_
Funded Position Recommend	FT Positions
No positions	NA
No positions	NA
No positions	NA NA
No positions  FY16 Final Expenditures	736,744

Notes: Principal = \$370,000. Interest = \$344,072.50, Paying Agent = \$1,000. The 2010 Series is the only outstanding URA Debt. This debt is used to finance urban redevelopment projects within the county. The current bond projects are 1) renovating the traffic court and magistrates court, 2) constructing a police precinct, and 3) constructing a neighborhood justice protection center. These bonds are federally taxable Recovery Zone Economic Development Bonds (RZDB) where the IRS subsidizes 45% of the interest. Since the Great Recession, the IRS payments have been subject to sequestration reductions. The outstanding principal balance on 1/1/18 will be \$5,725,000 while the outstanding interest balance will be \$2,545,235 if allowed to go to maturity. This bond series will mature in 2030.

715,073

(11,636)

-1.6%

Debt Service - URA (09300) Urban Redevelopment Agency Debt (414) FY18 Budget Process

Base Budget	FY17 Bdgt	FY18 Req	FY18 Rec	FY18 App
58 - Debt Services. Principal = \$370,000. Interest = \$344,072.50. Paying Agent = \$1,000.	726,709	715,073	715,073	715,073
61 - Other Financing Uses.	-	-	-	
Changes to Base Budget	726,709	715,073	715,073	715,073
Operating Enhancements	FY17 Bdgt	FY18 Req	FY18 Rec	FY18 App
1. NA	NA	NA	NA	NA
Total Operating Enhancements	-	-	-	-
Capital Enhancements	FY17 Bdgt	FY18 Req	FY18 Rec	FY18 App
1. NA	NA	NA	NA	NA
Total Capital Enhancements	-	-	-	-
Total Budget	726,709	715,073	715,073	715,073

DEMA (04400) General Fund (100) FY18 Budget Process

Common Objects	FY16 Act	FY17 Bdgt	FY18 Req	FY18 App	Change	Change
51 - Personal Services	17,834	98,419	259,003	261,945	163,526	166.2%
52 - Purch Srvcs / Contracts	102,404	162,889	192,283	192,283	29,394	18.0%
53 - Supplies	9,389	19,800	478,169	478,169	458,369	2315.0%
54 - Capital Outlays	13,428	22,000	9,920	9,920	(12,080)	-54.9%
55 - Interfund / Interdept	-	20,800	556,815	442,815	422,015	2028.9%
61 - Other Financing Uses	122,500	110,500	102,500	71,426	(39,074)	-35.4%
Total	265,555	434,408	1,598,690	1,456,558	1,022,150	235.3%

Cost Centers	FY16 Act	FY17 Bdgt	FY18 Req	FY18 App	Change	Change
Emergency Mgmt (04410)	265,555	434,408	1,598,690	1,456,558	1,022,150	235.3%
Total	265,555	434,408	1,598,690	1,456,558	1,022,150	235.3%

Position History	FT Positions
Pos Filled as of 12/31/2016	-
Pos Funded as of MY17	1
Pos Req to be Funded FY18	4
Funded Position Recommend	FT Positions
Positions Filled as of 9/1	1
Other Positions.	1
Enhancements	2
Recommended Funded Pos.	4
FY16 Final Expenditures	265,555
FY17 Projected Expenditures	294,566
FY18 Approved Budget	1,456,558

Notes: DEMA (DeKalb Emergency Management Agency) was separated as an independent department in FY16.

An expected retirement in late FY17 created a situation with an unauthorized positions being added and funding being absorbed within he current budget. FY18 funds the position entirely within DEMA. Due to pension rules with public safety, grandfathered positions will stay in their departments instead of moving to DEMA. Upon vacancy, new hires will have to be in DEMA.

DEMA (04400) General Fund (100) FY18 Budget Process

Base Budget	FY17 Bdgt	FY18 Req	FY18 Rec	FY18 App
51 - Personal Services. Base salary budget funds 1 position; 1 position funded at MY17. Salaries decreased from \$72K to \$55K due to new hire at base salary rate. OT added @ \$5K for unforeseen events. Benefits stay flat. [Rec: As is]	98,419	86,983	86,983	86,983
52 - Purchased / Contracts. Dept decreased maint & repair by \$28K. Budget request includes subscription for the county's citizen alert system and software service plans for various emergency operation activates because it costs less. [Rec: As is]	162,889	134,350	134,350	134,350
53 - Supplies. Increased by \$8K, request includes uniforms and general provisions/supplies for disaster events. [Rec: As is]	19,800	28,730	28,730	28,730
54 - Capital Outlays. Decreased of \$12K is for one-time software cost. Purchase 10 desktop computers for use at the EOC (Emergency Operations Ctr). [Rec: As is]	22,000	9,920	9,920	9,920
55 - Interfund / Interdept. Vehicle replacement charge[Rec: As is]	20,800	23,160	23,160	23,160
61 - Other Financing Uses. Grant match from State Performance Partnership Award. [Rec: As is]	110,500	102,500	102,500	102,500
61a - Other Financing Uses. Dept submitted amendment on 10/19 to decrease anticipated grant need [Rec: As is]	-	-	(31,074)	(31,074)
Changes to Base Budget	434,408	385,643	354,569	354,569
Operating Enhancements	FY17 Bdgt	FY18 Req	FY18 Rec	FY18 App
1. Fund 1-FTE Emergency Mgmt Spec (#49020) @ 12 months. Position originally in Fire, transferred @ MY17 with \$0 recommended.	NA	81,816	81,816	81,816
2. Fund 2-FTE Emergency Mgmt Spec (#49020) @ 8 months. Req includes telecom and uniform.	NA	92,704	92,704	92,704
3. VEH: Replace existing command bus and equipment for disaster operations that was purchase in FY2005.	NA	859,000	859,000	859,000
4. Fund satellite radios as an alternative to cell phones in case cell towers are down.	NA	4,013	4,013	4,013

5. Fund Community Emergency Response Teams (CERT) training (disaster preparedness for homes), request amount due to decrease in grant funds.	NA	3,620	3,620	3,620
6. VEH: Fund Tahoes (2), to replace borrowed pooled cars from Fire and Police dept.	NA	114,000	-	-
7. Fund contracted services for EOP tabletop exercise	NA	49,000	49,000	49,000
8. Fund radio scanners (10), to monitor multiple radio channels and frequencies used by various depts.	NA	5,000	5,000	5,000
9. Fund misting fans (5)/cooling stations during festivals and outdoor events.	NA	3,894	3,894	3,894
Total Operating Enhancements	-	1,213,047	1,099,047	1,099,047
Control Follows and the	5)/47 D.L.I	EV4.0. D	EV4.0. D	EV4.0. A
Capital Enhancements	FY17 Bdgt	FY18 Req	FY18 Rec	FY18 App
1. NA	NA	<u>-</u>	<u>-</u>	-
Total Capital Enhancements	-	-	-	-
Total Budget	434,408	1,598,690	1,453,616	1,453,616
Compensation Adjustment Estimate	NA	NA	1,037	2,942
Final Budget	434,408	1,598,690	1,454,653	1,456,558
	· ·	· ·	· ·	

DFACS (07400) General Fund (100) FY18 Budget Process

Common Objects	FY16 Act	FY17 Bdgt	FY18 Req	FY18 App	Change	Change
57 - Other Costs	1,278,220	1,278,220	1,278,220	1,278,220	-	0.0%
Total	1,278,220	1,278,220	1,278,220	1,278,220	-	0.0%

Cost Centers	FY16 Act	FY17 Bdgt	FY18 Req	FY18 App	Change	Change
General Assistance (07420)	303,148	303,148	303,148	303,148	-	0.0%
Child Welfare (07430)	288,096	288,096	288,096	288,096	-	0.0%
Administration (07440)	686,976	686,976	686,976	686,976	-	0.0%
Total	1,278,220	1,278,220	1,278,220	1,278,220	-	0.0%

FT Positions
-
-
-
_
FT Positions
-
1,278,220
1,278,216
1,278,220

Notes: This is a county subsidized operation. DeKalb funds approximately 3% of the total costs.

DFACS (07400)
General Fund (100)
FY18 Budget Process

Base Budget	FY17 Bdgt	FY18 Req	FY18 Rec	FY18 App
57 - Other Costs. Agency funding monthly payments.	1 270 220	1 270 220	1 270 220	1 270 220
[Rec: As requested.]	1,278,220	1,278,220	1,278,220	1,278,220
Changes to Base Budget	1,278,220	1,278,220	1,278,220	1,278,220
Operating Enhancements	FY17 Bdgt	FY18 Req	FY18 Rec	FY18 App
1. NA	NA	NA	NA	NA
Total Operating Enhancements	-	-	-	-
Capital Enhancements	FY17 Bdgt	FY18 Req	FY18 Rec	FY18 App
1. NA	NA	NA	NA	NA
Total Capital Enhancements	-	-	-	-
Total Budget	1,278,220	1,278,220	1,278,220	1,278,220

District Attorney (03900) General Fund (100) FY18 Budget Process

**Position History** 

Common Objects	FY16 Act	FY17 Bdgt	FY18 Req	FY18 App	Change	Change
51 - Personal Services and Emp	12,262,431	12,688,418	15,100,519	13,574,217	885,799	7.0%
52 - Purchased / Contracts	712,629	886,741	950,488	886,741	-	0.0%
53 - Supplies	168,354	197,296	197,296	197,296	-	0.0%
54 - Capital Outlays	7,975	13,893	36,478	13,893	-	0.0%
55 - Interfund / Interdepartme	320,229	301,007	724,819	342,733	41,726	13.9%
61 - Other Financing Uses	862,738	971,763	971,763	971,763	-	0.0%
Total	14,334,357	15,059,118	17,981,363	15,986,643	927,525	6.2%

Cost Centers	FY16 Act	FY17 Bdgt	FY18 Req	FY18 App	Change	Change
District Attorney (03910)	11,765,669	12,012,869	15,174,377	13,179,657	1,166,788	9.7%
Child Supt Recovery (03920)	2,283		5,040	5,040	5,040	#DIV/0!
Victim / Witness Asst (03930)	1,010,013	1,369,999	1,256,247	1,256,247	(113,752)	-8.3%
Solicitor Juv Court (03940)	1,556,392	1,676,250	1,545,699	1,545,699	(130,551)	-7.8%
Total	14,334,357	15,059,118	17,981,363	15,986,643	927,525	6.2%

Pos Filled as of 12/31/2016	138
Pos Funded as of MY17	143
Pos Req to be Funded FY18	158
	_
Funded Position Recommend	FT Positions
Positions Filled as of 9/1	147
Other (Reduce to FY17 Level.)	(4)
Recommended Funded Pos.	143
FY16 Final Expenditures	14,334,357
FY17 Projected Expenditures	15,952,535
FY18 Approved Budget	15,986,643

FT Positions

Notes: Department currently has positions above the funding levels from FY17. Those figures autoloaded in the request, but were adjusted back to FY17 levels. Recommendation does however fund the equivalent number of positions from last year at current salaries.

District Attorney (03900) General Fund (100) FY18 Budget Process

Base Budget	FY17 Bdgt	FY18 Req	FY18 Rec	FY18 App
51 - Personal Services. Base salary budget funds 147 positions; 143 funded at MY17; 147 filled as of 9/30. Base salaries increase \$1.3M from FY2017. Request also includes \$455K in salary adjustments and \$56K in part-time salaries. [Rec: Removes \$455K requested in salary adjustments. This amount was funded in FY17 for salary supplements that are now incorporated in base salaries and not needed to be requested separately anymore. Also, adjust for four positions currently filled over FY17 funding.]	12,688,418	14,260,823	13,428,053	13,428,053
52 - Purchased / Contracts. Includes \$120K in rental of real estate, \$140K in other professional services for expert witnesses, court reporter services, graphic artist services.	886,741	886,741	886,741	886,741
<ul><li>53 - Supplies. \$123K for office supplies, \$72K for books</li><li>&amp; subscriptions.</li></ul>	197,296	197,296	197,296	197,296
54 - Capital Outlays.	13,893	13,893	13,893	13,893
55 - Interfund / Interdept. \$343K in vehicle charges.	301,007	342,733	342,733	342,733
61 - Other Financing Uses. \$972K in grant matching funds.	971,763	971,763	971,763	971,763
Changes to Base Budget	15,059,118	16,673,249	15,840,479	15,840,479
Operating Enhancements	FY17 Bdgt	FY18 Req	FY18 Rec	FY18 App
1. Fund five vacant positions (one Attorney II, two Investigator II, and two Administrative Specialists) in District Attorney (03910). Twelve months of funding requested.	NA	415,820	-	-
2. Rental of real estate. Expenses for leased office space was incurred in past budgets but not budgeted.	NA	63,747	-	-
3. Fund three additional Attorney III positions for twelve months in cost center 03910.	NA	423,876	-	
Total Operating Enhancements	-	903,443	-	-
Capital Enhancements	FY17 Bdgt	FY18 Req	FY18 Rec	FY18 App
1. Purchase of 18 vehicles to replace pool vehicles that have exceeded their useful lives.	NA	382,086	-	-
2. Purchase of 15 computers to replace older models.	NA	22,585	-	-
Total Capital Enhancements		404,671		

Total Budget	15,059,118	17,981,363	15,840,479	15,840,479
Compensation Adjustment Estimate	NA	NA	133,230	146,164
Final Budget	15,059,118	17,981,363	15,973,709	15,986,643

## E-911 (02600)

Emergency Telephone System Fund (215)

FY18 Budget Process

Common Objects	FY16 Act	FY17 Bdgt	FY18 Req	FY18 App	Change	Change
51 - Personal Services and Emp	8,097,279	9,213,687	10,278,773	9,468,392	254,705	2.8%
52 - Purchased / Contracted Se	1,670,306	2,798,793	2,757,837	1,575,137	(1,223,656)	-43.7%
53 - Supplies	133,162	315,768	313,000	172,000	(143,768)	-45.5%
54 - Capital Outlays	444,819	251,600	739,000	120,000	(131,600)	-52.3%
55 - Interfund / Interdepartme	95,052	126,606	153,039	153,039	26,433	20.9%
61 - Other Financing Uses	228,000	2,883,621	1,284,898	1,575,763	(1,307,858)	-45.4%
70 - Retirement Services	13,738	18,508	13,738	13,738	(4,770)	-25.8%
Total	10,682,356	15,608,583	15,540,285	13,078,069	(2,530,514)	-16.2%

Cost Centers	FY16 Act	FY17 Bdgt	FY18 Req	FY18 App	Change	Change
E-911 Wired (02646)	10,682,356	15,608,583	15,540,285	13,078,069	(2,530,514)	-16.2%
Total	10,682,356	15,608,583	15,540,285	13,078,069	(2,530,514)	-16.2%

Position History	FT Positions
Pos Filled as of 12/31/2016	114
Pos Funded as of MY17	123
Pos Req to be Funded FY18	139
Fundad Dasitian Dasamana	FT Danitiana

Funded Position Recommend	FT Positions
Positions Filled as of 9/1	111
Positions (In Process)	13
Recommended Funded Pos.	124
FY16 Final Expenditures	10,682,356
FY17 Projected Expenditures	13,718,786
FY18 Approved Budget	13,078,069

Notes: Staffing level is proposed at 124 due to constraints in revenue.

## E-911 (02600) Emergency Telephone System Fund (215) FY18 Budget Process

Base Budget	FY17 Bdgt	FY18 Req	FY18 Rec	FY18 App
51 - Personal Services. Base salary budgets 111 positions; 123 funded MY17. Salaries dec \$400K from \$5.2M to \$4.8M. Request includes \$250K for salary adjustments for leave payouts for anticipated retirements. Benefits dec \$200K from \$2.8M to \$2.6M. [Rec: Remove \$250K for leave payouts.]	9,213,687	8,848,017	8,598,017	8,598,017
52 - Purchased / Contracts. Request includes \$179K for other professional services, \$672K for maintenance & repair services, \$231K for rental of real estate, \$700K for telephone service, \$800K for other telecommunications services. [Reduce telephone service to \$400K and other telecommunications services to \$400K to reflect historical expenditure levels. Reduced other professional services by \$20K and maintenance and repair services by \$160K.]	2,798,793	2,697,837	1,617,837	1,575,137
53 - Supplies. Request includes \$111K for operating supplies and \$100K for uniforms & clothing. [Rec: Reduce operating supplies to \$65K, uniforms & clothing to \$30K, and electricity to \$35K to reflect historical expenditure levels.]	315,768	313,000	172,000	172,000
54 - Capital Outlays. Request includes \$120K for other equipment under \$5K.	251,600	120,000	120,000	120,000
55 - Interfund / Interdept.	126,606	153,039	153,039	153,039
61 - Other Financing Uses. Transfer to CIP dec \$1.4M from \$2.7M to \$1.3M. [Rec: Fund \$291K for transfer to Public Safety & Judicial Facilities Authority to pay E-911's share of debt service.]	2,883,621	1,284,898	1,575,763	1,575,763
70 - Retirement Services.	18,508	13,738	13,738	13,738
Changes to Base Budget	15,608,583	13,430,529	12,250,394	12,207,694
Operating Enhancements	FY17 Bdgt	FY18 Req	FY18 Rec	FY18 App
1. Fund 13 positions currently in the hiring process for 12 months. One Systems Administrator (Pos # 11103), one Enterprise Tech (Pos # 07949) title changed to Dept IT Specialist, two Communications Officer II (Pos # 05799, 07208), four Communications Officer III (Pos # 01386,01392,10243,11433), four Communications Officer I (Pos # 01376, 05797, 05800, 11428), one Admin Specialist (Pos # 11464).	NA	762,744	762,744	762,744

2. Fund 15 vacant positions. 15 Communications Officer I (Pos # 01380, 05268, 05487, 05488, 05489, 05490, 05794, 05796, 05798, 07936, 07937, 07944, 07947, 07952, 10235)	NA	668,012	-	-
Total Operating Enhancements	-	1,430,756	762,744	762,744
		•	•	, in the second
Capital Enhancements	FY17 Bdgt	FY18 Req	FY18 Rec	FY18 App
1. Upgrade phone system at back-up E-911 Center. Originally requested as an operational enhancement.	NA	273,000	-	-
2. Priority dispatch system for Police and Fire. Originally requested as an operational enhancement.	NA	230,000	-	-
3. Replace network switches. Originally requested as an operational enhancement.	NA	105,000	-	-
4. Upgrade of Netmotion environment. Originally requested as an operational enhancement.	NA	71,000	-	-
Total Capital Enhancements	-	679,000	-	-
Total Budget	15,608,583	15,540,285	13,013,138	12,970,438
Compensation Adjustment Estimate	NA	NA	11,587	107,631
Final Budget	15,608,583	15,540,285	13,024,725	13,078,069

Economic Development (05600) General Fund (100) FY18 Budget Process

Common Objects	FY16 Act	FY17 Bdgt	FY18 Req	FY18 App	Change	Change
52 - Purch Srvcs / Contracts	773,842	205,000	205,000	1,465,290	1,260,290	614.8%
Total	773,842	205,000	205,000	1,465,290	1,260,290	614.8%

Cost Centers	FY16 Act	FY17 Bdgt	FY18 Req	FY18 App	Change	Change
Economic Dev (05610)	1,186,937	205,000	205,000	1,465,290	1,260,290	614.8%
Total	1,186,937	205,000	205,000	1,465,290	1,260,290	614.8%

Position History	FT Positions
Pos Filled as of 12/31/2016	-
Pos Funded as of MY17	-
Pos Req to be Funded FY18	-
	_
Funded Position Recommend	FT Positions
No positions	
No positions	-
No positions  FY15 Final Expenditures	808,756
	808,756 1,186,937
FY15 Final Expenditures	

For FY17, the payments for Decide DeKalb and other related projects were paid primarily out of the Unincorporated Fund. Upon review, the service area was countywide.

FY17 total county funding was \$1,365,290.

Economic Development (05600) General Fund (100) FY18 Budget Process

Base Budget	FY17 Bdgt	FY18 Req	FY18 Rec	FY18 App
52 - Purchased / Contracts. Film Commission. [Rec: Reflects moving funding from Unincorporated Fund.]	205,000	205,000	1,365,290	1,365,290
Changes to Base Budget	205,000	205,000	1,365,290	1,365,290
Operating Enhancements	FY17 Bdgt	FY18 Req	FY18 Rec	FY18 App
1. BOC Amendment 2-27-18 (Film Comm)	-	-	-	100,000
Total Operating Enhancements	-	-	-	100,000
Capital Enhancements	FY17 Bdgt	FY18 Req	FY18 Rec	FY18 App
1. NA	-	-	-	
Total Capital Enhancements	-	-	-	-
Total Budget	205,000	205,000	1,365,290	1,465,290

Economic Development (05600) Unincorporated Fund (272) FY18 Budget Process

Common Objects	FY16 Act	FY17 Bdgt	FY18 Req	FY18 App	Change	Change
52 - Purch Srvcs / Contracts	-	1,160,290	1,000,000	-	(1,160,290)	-100.0%
61 - Other Financing Uses	-	-	349,000	-	-	#DIV/0!
Total	-	1,160,290	1,349,000	-	(1,160,290)	-100.0%

Cost Centers	FY16 Act	FY17 Bdgt	FY18 Req	FY18 App	Change Change
Economic Dev (05610)	-	1,160,290	1,349,000	-	(1,160,290) -100.09
Total	-	1,160,290	1,349,000	-	(1,160,290) -100.09

Position History	FT Positions
Pos Filled as of 12/31/2016	-
Pos Funded as of MY17	-
Pos Req to be Funded FY18	-
Fundad Dasition Dasamand	FT Donitions
Funded Position Recommend	FT Positions
No positions	-
FY16 Final Expenditures	-
FY17 Projected Expenditures	612,090
FY18 Approved Budget	-

Payments for Decide DeKalb and related countywide efforts recommended in General Fund for FY18.

Economic Development (05600)
Unincorporated Fund (272)
FY18 Budget Process

Base Budget	FY17 Bdgt	FY18 Req	FY18 Rec	FY18 App
52 - Purchased / Contracts. Decreased by \$160K in a one-time cost for demolition of blighted homes.  Request associated with IGA w/Decide DeKalb,  Economic Development Strategic Plan, and other initiatives	1,160,290	1,000,000	Moved to General Fund.	Moved to General Fund.
Changes to Base Budget	1,160,290	1,000,000	-	-
Operating Enhancements	FY17 Bdgt	FY18 Req	FY18 Rec	FY18 App
1. Transfer to Community Development for Land Bank Authority.	NA	349,000	-	-
Total Operating Enhancements	-	349,000	-	-
Capital Enhancements	FY17 Bdgt	FY18 Req	FY18 Rec	FY18 App
1. NA	NA	-	-	-
Total Capital Enhancements	-	-	-	-
Total Budget	1,160,290	1,349,000	-	-

Elections (02900) General Fund (100) FY18 Budget Process

Common Objects	FY16 Act	FY17 Bdgt	FY18 Req	FY18 App	Change	Change
51 - Personal Services	3,351,514	2,116,442	3,342,608	3,278,774	1,162,332	54.9%
52 - Purch Srvcs / Contracts	1,035,787	603,855	840,040	840,040	236,185	39.1%
53 - Supplies	222,913	99,000	150,000	150,000	51,000	51.5%
54 - Capital Outlays	24,234	36,234	60,500	60,500	24,266	67.0%
55 - Interfund / Interdept	7,245	12,299	5,784	5,784	(6,515)	-53.0%
Total	4,641,693	2,867,830	4,398,932	4,335,098	1,467,268	51.2%

Cost Centers	FY16 Act	FY17 Bdgt	FY18 Req	FY18 App	Change	Change
Registrar (02910)	1,526,208	1,402,372	1,526,259	1,462,425	60,053	4.3%
Elections (02920)	1,290,399	854,376	1,116,538	1,116,538	262,162	30.7%
Election Workers (02922)	1,825,085	611,082	1,756,135	1,756,135	1,145,053	187.4%
Total	4,641,693	2,867,830	4,398,932	4,335,098	1,467,268	51.2%

Position History	FT Positions
Pos Filled as of 12/31/2016	14
Pos Funded as of MY17	15
Pos Req to be Funded FY18	16
<b>Funded Position Recommend</b>	FT Positions
Positions Filled as of 9/1	14
Recommended Funded Pos.	14
FY15 Final Expenditures	1,788,368
FY16 Final Expenditures	4,641,693
FY17 Projected Expenditures	2,664,644
FY18 Approved Budget	4,335,098

Notes: Budget increased due to upcoming elections in 2018. One extra funded position in FY17 was temporary to allow for transition during election year.

Elections (02900) General Fund (100) FY18 Budget Process

Base Budget	FY17 Bdgt	FY18 Req	FY18 Rec	FY18 App
51 - Personal Services. Base salary budget funds 14 positions; 15 funded at MY17. Temporary increased from \$829K to \$2M and overtime increased from \$73K to \$173K to prepare and execute six elections (four guaranteed and two potential). [Retain at 14.]	2,116,442	3,261,792	3,261,792	3,261,792
52 - Purchased / Contracts. Increase in temporary services from \$90K to \$200K for peak registration times. Maintenance & repairs increased from \$251K to \$305K due to voting equipment maintenance contract. Postage increased from \$83K to \$160K due to precinct cards and absentee ballot mail outs.	603,855	840,040	840,040	840,040
53 - Supplies.	99,000	150,000	150,000	150,000
54 - Capital Outlays.	36,234	60,500	60,500	60,500
55 - Interfund / Interdept.	12,299	5,784	5,784	5,784
Changes to Base Budget	2,867,830	4,318,116	4,318,116	4,318,116
Operating Enhancements	FY17 Bdgt	FY18 Req	FY18 Rec	FY18 App
1. Fund two new requisition technician positions to process voter registration applications and to add a fulltime front desk receptionist.	NA	80,816	-	-
Total Operating Enhancements	-	80,816	-	-
Capital Enhancements  1. NA  Total Capital Enhancements	FY17 Bdgt NA -	FY18 Req - -	FY18 Rec - -	FY18 App - -
Total Budget	2,867,830	4,398,932	4,318,116	4,318,116
Compensation Adjustment Estimate	NA	NA	9,610	16,982
Final Budget	2,867,830	4,398,932	4,327,726	4,335,098

Ethics (00700) General Fund (100) FY18 Budget Process

Common Objects	FY16 Act	FY17 Bdgt	FY18 Req	FY18 App	Change	Change
51 - Personal Services	149,855	382,369	435,281	421,713	39,344	10.3%
52 - Purch Srvcs / Contracts	72,799	118,660	143,110	107,140	(11,520)	-9.7%
53 - Supplies	600	1,000	900	900	(100)	-10.0%
54 - Capital Outlays	1,178	2,000	-	-	(2,000)	-100.0%
Total	224,432	504,029	579,291	529,753	25,724	5.1%

Cost Centers	FY16 Act	FY17 Bdgt	FY18 Req	FY18 App	Change	Change
Ethics Board (00701)	224,432	504,029	579,291	529,753	25,724	5.1%
Total	224,432	504,029	579,291	529,753	25,724	5.1%

Position History	FT Positions
Pos Filled as of 12/31/2016	1
Pos Funded as of MY17	3
Pos Req to be Funded FY18	3
Funded Position Recommend	FT Positions
Positions Filled as of 9/1	3
Other (None)	-
Recommended Funded Pos.	3
FY16 Final Expenditures	224,432
FY17 Projected Expenditures	430,748
FY18 Approved Budget	529,753

Notes: Department had to absorb the cost of the Ethics Hotline previously paid by the Executive Assistant's Office but overseen by the Ethics Officer.

Ethics (00700) General Fund (100) FY18 Budget Process

Base Budget	FY17 Bdgt	FY18 Req	FY18 Rec	FY18 App
51 - Personal Services. Base salary budget funds 3 positions; 3 funded at MY17. [Rec: Retain at 3.]	382,369	412,281	412,383	412,383
51a - Personal Services. Requested \$23K increase in salary and benefits for Attorney IV position.	NA	23,000	-	-
52 - Purchased / Contracts. Department voluntarily decreased investigation services by \$60K and reallocated funds. Legal fees increased from \$20K to \$40K and training increased from \$17K to \$34K. Increased by \$9,030 to handle Ethics Hotline cost.	118,660	98,110	107,140	107,140
53 - Supplies.	1,000	900	900	900
54 - Capital Outlays.	2,000	-	-	-
Changes to Base Budget	504,029	534,291	520,423	520,423
Operating Enhancements	FY17 Bdgt	FY18 Req	FY18 Rec	FY18 App
1. Fund web education for ethics training.	NA	45,000	-	-
Total Operating Enhancements	-	45,000	-	-
Capital Enhancements	FY17 Bdgt	FY18 Req	FY18 Rec	FY18 App
1. No capital enhancements requested.	NA	-	-	-
Total Capital Enhancements	-	-	-	-
Total Budget	504,029	579,291	520,423	520,423
Compensation Adjustment Estimate	NA	NA	5,591	9,330
Final Budget	504,029	579,291	526,014	529,753

Facilities (01100) General Fund (100) FY18 Budget Process

Common Objects	FY16 Act	FY17 Bdgt	FY18 Req	FY18 App	Change	Change
51 - Personal Services	3,465,026	3,514,590	4,758,912	3,733,741	219,151	6.2%
52 - Purch Srvcs / Contracts	4,786,242	7,100,534	15,596,600	8,601,555	1,501,021	21.1%
53 - Supplies	5,370,064	4,566,665	5,094,400	4,559,345	(7,320)	-0.2%
54 - Capital Outlays	5,183	3,000	205,000	5,000	2,000	66.7%
55 - Interfund / Interdept	572,752	654,136	701,858	701,858	47,722	7.3%
Total	14,199,267	15,838,925	26,356,770	17,601,499	1,762,574	11.1%

Cost Centers	FY16 Act	FY17 Bdgt	FY18 Req	FY18 App	Change	Change
Administration (01110)	1,035,478	274,975	1,491,087	493,856	218,881	79.6%
Gen Maint & Constr (01120)	5,172,779	7,417,938	16,744,025	8,070,321	652,383	8.8%
Env Services (01130)	1,728,786	1,945,951	3,123,532	2,745,126	799,175	41.1%
Utilities & Insurance (01140)	5,829,422	5,819,621	4,532,377	5,863,118	43,497	0.7%
Architectural & Eng (01170)	432,802	380,440	465,749	429,078	48,638	12.8%
Total	14,199,267	15,838,925	26,356,770	17,601,499	1,762,574	11.1%

Position History	FT Positions
Pos Filled as of 12/31/2016	43
Pos Funded as of MY17	49
Pos Req to be Funded FY18	52
	_
Funded Position Recommend	FT Positions
Positions Filled as of 9/1	44
Position (Dep Dir / Interim)	1
Positions (Technicians)	4
Positions (Ground Maint)	3
Recommended Funded Pos.	52
	_
FY16 Final Expenditures	14,199,267
FY17 Projected Expenditures	15,293,623
FY18 Approved Budget	17,601,499

## Notes:

Department will assume grounds maintenance of all county buildings to include mowing, tree cutting/removal, irrigation, and fertilization. These responsibilities were previously done in Parks & Recreation.

Facilities (01100) General Fund (100) FY18 Budget Process

Base Budget	FY17 Bdgt	FY18 Req	FY18 Rec	FY18 App
51 - Personal Services. Base number based on 44 filled positions. [Rec: Retain at 44.]	3,514,590	3,140,018	3,150,019	3,150,019
51a - Department requested funding for unidentified salary adjustments.	NA	271,192	-	-
51b. Fund Deputy Dir, Architectural & Engineering (pos #9618) position, 12-month funding. [Rec: Fund, current deputy filling director position on interim.]	NA	NA	153,879	153,879
51c. Fund two additional electrician, two plumber, and two HVAC technician positions. [Rec: 1 Electrician (pos# 03086), 1 plumber (pos #03126, and 2 HVAC (pos #02287, #05574). Twelve months funding. Will try to hire 4Q FY17.]	NA	NA	232,036	232,036
52 - Purchased / Contracts. \$1.4M for custodial services and \$3.95M for maintenance & repair. \$1.6M added to recommendation for rental of real estate (Memorial Dr / Clark Harrison) left out of request.	7,100,534	5,593,330	7,099,210	7,099,210
53 - Supplies. \$3.6 million of this is for electricity.	4,566,665	4,799,973	4,561,690	4,561,690
54 - Capital Outlays.	3,000	5,000	5,000	5,000
55 - Interfund / Interdept. Vehicle charges.	654,136	701,858	701,858	701,858
Changes to Base Budget	15,838,925	14,511,371	15,903,691	15,903,691
Operating Enhancements	FY17 Bdgt	FY18 Req	FY18 Rec	FY18 App
1a. Fund two additional electrician, two plumber, and two HVAC technician positions. [Rec: 1 Electrician (pos# 03086), 1 plumber (pos #03126, and 2 HVAC (pos #02287, #05574). Twelve months funding. Will try to hire 4Q FY17.]	NA	294,978	See 51c above.	See 51c above.

1b. Fund administrative specialist position (new				
position).	NA	68,245	-	-
1c. Fund in grade salary adjustments.	NA	558,052	-	-
1d. Fund increase in overtime for maintenance and	NIA	100.000		
repairs.	NA	100,000	-	<u>-</u>
1e. Fund increase in overtime in base budget for	NA	120,600		
SPLOST renovation and upgrades.	INA	120,000		
2. Salary adjustments for environmental staff.	NA	10,000	-	
3. Fund new Work Order System.	NA	200,000	-	<u>-</u>
4a. Fund Deputy Dir, Architectural & Engineering (pos	NA	153,879	See 51b	See 51b
#9618) position.			above.	above.
4b. Department requested additional compensation	NA	41,948	_	_
above base salary budget.	147.	41,540		_
5. Custodial services increased \$800K due to change in				
scope of services for custodian contract. Cleaning				
floors/carpet every six months will change to monthly	NA	800,000	800,000	800,000
and added animal shelter to list of buildings.				
6. Increase in maintenance and repair by \$529K and				
additional \$721K for HVAC, roofing, building repairs,	NA	1,249,770	-	_
plumbing issues, and electrical repairs. Some repairs are		, ,		
SPLOST eligible.				
7. Fund conversion of nine buildings from gas to				
electric. Re-lamp 16 library parking lots and 25 office	NA	294,427	-	-
building parking lots.				_
8. Fund new facility supervisor position (12 month				
funding) and two grounds maintenance workers (8				
months funding) to manage the grounds maintenance	• • •	•••	447.540	447.540
contract for all county buildings. Parks & Recreations	NA	NA	147,519	147,519
previously managed grounds maintenance for county				
buildings. Request made after budget submittal.				
O Find any address into any account of the all any attention				
9. Fund grounds maintenance contract for all county buildings (approximately 96 facilities).	NA	NA	700,000	700,000
Total Operating Enhancements		3,891,899	1,647,519	1,647,519
Total Operating Emiancements		3,631,633	1,047,313	1,047,313
Capital Enhancements	FY17 Bdgt	FY18 Req	FY18 Rec	FY18 App
			To be address	To be address
1. Countywide repairs and maintenance (SPLOST).	NA	7,953,500	To be address in SPLOST.	in SPLOST.
			III SPLUST.	III SPLOST.
Total Capital Enhancements	-	7,953,500	-	-
	4. 00	00055		
Total Budget	15,838,925	26,356,770	17,551,210	17,551,210
Compensation Adjustment Estimate	NA 15 030 035	NA	47,900	50,289
Final Budget	15,838,925	26,356,770	17,599,110	17,601,499

Finance (02100) General Fund (100) FY18 Budget Process

Common Objects	FY16 Act	FY17 Bdgt	FY18 Req	FY18 App	Change	Change
51 - Personal Services	6,007,595	5,264,932	6,273,798	5,860,084	595,152	11.3%
52 - Purch Srvcs / Contracts	696,119	1,390,797	2,227,910	1,390,204	(593)	0.0%
53 - Supplies	77,406	119,549	117,199	94,024	(25,525)	-21.4%
54 - Capital Outlays	70,248	65,626	35,029	30,529	(35,097)	-53.5%
55 - Interfund / Interdept	20,083	23,836	31,922	31,922	8,086	33.9%
61 - Other Financing Uses	205,500	205,500	205,500	-	(205,500)	-100.0%
Total	7,076,950	7,070,240	8,891,358	7,406,763	336,523	4.8%

Cost Centers	FY16 Act	FY17 Bdgt	FY18 Req	FY18 App	Change	Change
Office Of The Director (02110)	809,844	1,224,560	2,121,913	1,394,888	170,328	13.9%
Accounting Services (02120)	1,526,259	1,618,600	2,519,520	1,922,088	303,488	18.8%
Treasury (02122)	797,747	998,694	1,196,774	1,071,774	73,080	7.3%
Records And Microfilming (021	328,976	435,614	344,539	339,039	(96,575)	-22.2%
Revenue Collections - Gen. Fun	205,500	205,500	206,099	-	(205,500)	-100.0%
Internal Audit (02140)	980,639	1,086,748	796,062	779,019	(307,729)	-28.3%
Budget & Grants (02150)	551,253	542,646	725,886	725,886	183,240	33.8%
Risk Management (02160)	1,876,733	957,878	980,565	1,174,069	216,191	22.6%
Total	7,076,950	7,070,240	8,891,358	7,406,763	336,523	4.8%

Position History	FT Positions
Pos Filled as of 12/31/2016	71
Pos Funded as of MY17	69
Pos Req to be Funded FY18	74
Funded Position Recommend	FT Positions
Positions Filled as of 9/1.	58
Positions (Previously Filled)	10
Positions (Transfer out)	(1)
Positions (Enhancement)	1
Recommended Funded Pos.	68
FY16 Final Expenditures	7,076,950
FY17 Projected Expenditures	6,437,818
FY18 Approved Budget	7,406,763
•	

Notes: For FY17, 15 positions were transferred from Finance in the General Fund to the Risk Management Fund (12) and the Workers Compensation Fund (3). This eliminates confusion on funding source of those positions.

Finance (02100) General Fund (100) FY18 Budget Process

Base Budget	FY17 Bdgt	FY18 Req	FY18 Rec	FY18 App
51 - Personal Services. Base salary budget funds 58 positions; 69 funded at MY17. Salaries inc from \$3.4M to \$3.8M. Benefits decr from \$1.8M to \$1.7M.	5,264,932	4,744,390	4,744,390	4,744,390
51b - Funding for Dir of Finance position in cost center 02110. See enhancement #2.	NA	NA	269,237	269,237
51c - Funding for 5 Internal Audit positions recently vacated in cost center 02140. See enhancement #4.	NA	NA	451,347	451,347
51d - Funding for Pension Admin (#07018) & Cust Care Rep (#00189) for the Pension function in cost center 02160.	NA	NA	165,748	165,748
51e - Funding for 2 audit-related positions in 02150; #00492 Accountant Sr, #15119 Mgt Analyst II. See enhancement #1.	NA	NA	147,564	147,564
52 - Purchased / Contracts. \$1M: Other prof svcs & temp labor. External auditor, consultants, temps for reconciliations. [Rec: Reduced \$520K.]	1,390,797	1,955,810	1,390,204	1,390,204
53 - Supplies. [Rec: Reduced by \$18K.]	119,549	111,199	94,024	94,024
54 - Capital Outlays.	65,626	28,129	30,529	30,529
55 - Interfund / Interdept.	23,836	31,922	31,922	31,922
61 - Other Financing Uses. Interfund no longer assessed.	205,500	205,500	-	-
Changes to Base Budget	7,070,240	7,076,950	7,324,965	7,324,965
Operating Enhancements	FY17 Bdgt	FY18 Req	FY18 Rec	FY18 App
1. Fund 2 vacant positions for which candidates have been interviewed: Pos #00492 Accountant Sr, Pos #15119 Management Analyst II (Grants - 02150)	NA	160,964	See 51e above.	See 51e above.
2. Fund 3 vacant positions: Pos #00528 Dir of Finance. Pos #00527 Fiscal Officer Sr, Pos #15096 Bus. Proc. Consultant. (Dir's Office - 02110)	NA	513,155	Only Dir of Finance recommended ; see 51b above.	Finance
3. Add 6 new positions to address CAFR production and compliance issues: 1 Accounting Svcs Mgr, 4 Accountant Sr., 1 Accounting Tech. Sr. (Accounting - 02120)	NA	440,230	-	-

4. Fund 5 vacant Internal Audit positions: Pos #05793, #15118, #14546 Internal Auditor Sr; #00498 Asst. Dir. Internal Audit; #08483 Internal Auditor Princ. to address trust and agency audits. (Int Audit - 02140)	NA	451,347	See 51c above	See 51c above
5. Reallocate 1 Internal Auditor to Internal Auditor Principal, and funds for increase.	NA	17,043	-	-
6. Transfer 1 position from the Risk Mgt unit in Finance General Fund to the Records unit in Finance General Fund. This is an unnecessary request.	NA	(35,431)	-	-
7. Oracle reconciliation process improvements - Phase I	NA	267,100	-	-
8. Transfer out Pos #00188 (99015 Admin Specialist) to Workers Comp Fund (01010), from cost center 02160 Risk Mgt.	NA	NA	(66,838)	(66,838)
9. Fund position added (and filled) since Base Salary Budget published. Pos #99909, 99005 - Office Assistant in cost center 02160 Risk Mgt.	NA	NA	66,838	66,838
Total Operating Enhancements	-	1,814,408	-	-
Capital Enhancements	FY17 Bdgt	FY18 Req	FY18 Rec	FY18 App
1. No capital requests.	NA	-	-	-
Total Capital Enhancements	-	-	-	-
Total Budget	7,070,240	8,891,358	7,324,965	7,324,965
Compensation Adjustment Estimate	NA	NA	54,101	81,798
Final Budget	7,070,240	8,891,358	7,379,066	7,406,763

Finance (02100)
Water & Sewer Fund (511)
FY18 Budget Process

Common Objects	FY16 Act	FY17 Bdgt	FY18 Req	FY18 App	Change	Change
51 - Personal Services	2,995,246	4,421,458	5,928,886	4,569,691	148,233	3.4%
52 - Purch Srvcs / Contracts	4,395,136	6,262,132	7,252,223	6,848,944	586,812	9.4%
53 - Supplies	120,524	150,513	178,000	103,000	(47,513)	-31.6%
54 - Capital Outlays	5,068	65,361	54,500	54,500	(10,861)	-16.6%
55 - Interfund / Interdept	264,346	272,823	241,044	241,044	(31,779)	-11.6%
Total	7,780,320	11,172,287	13,654,653	11,817,179	644,892	5.8%

Cost Centers	FY16 Act	FY17 Bdgt	FY18 Req	FY18 App	Change	Change
Rev Collections-W&S (02132)	7,780,320	9,672,286	10,544,958	9,212,555	(459,731)	-4.8%
Billing Resolution (02134)		1,500,001	3,109,695	2,604,624	1,104,623	73.6%
Total	7,780,320	11,172,287	13,654,653	11,817,179	644,892	5.8%

5 1.1 1.11	
Position History	FT Positions
Pos Filled as of 12/31/2016	41
Pos Funded as of MY17	71
Pos Req to be Funded FY18	92
Funded Position Recommend	FT Positions
Positions Filled as of 9/1.	54
Positions (Previously Filled)	3
Positions (Vacancies)	7
Positions (Enhancements)	1
Recommended Funded Pos.	65
FY16 Final Expenditures	7,780,320
FY17 Projected Expenditures	10,301,356
FY18 Approved Budget	11,817,179

Notes: Increases from FY16 actual expenses to FY17 budget and FY18 recommended budget due mainly to unfilled funded positions and increased activity in temporary labor and other professional services due to billing issues.

Finance (02100) Water & Sewer Fund (511) FY18 Budget Process

Base Budget	FY17 Bdgt	FY18 Req	FY18 Rec	FY18 App
51 - Personal Services. Base salary budget funds 54		•		· · ·
positions; 71 funded at MY17. Salaries inc from \$2.8M	4 424 450	2 765 746	2 765 746	2 765 746
to \$3.1M. Benefits decr from \$1.5M to \$1.2M. [Rec: As	4,421,458	3,765,716	3,765,716	3,765,716
requested with adjustments below.]				
52 - Purchased / Contracts.	C 2C2 122	C 212 F20	C 142 F20	C 142 F20
[Rec: with adjustments.]	6,262,132	6,312,520	6,142,520	6,142,520
52a - Miscellaneous operating items requested as	NΙΔ	NIA	8,670	9.670
enhancements	NA	NA	8,670	8,670
52b - Additional postage and mileage; see	NA	NA	20,500	20,500
enhancements #15 & #17 below	IVA	IVA	20,300	20,300
53 - Supplies.	150,513	153,000	78,000	78,000
[Rec: with adjustment.]	150,515	133,000	78,000	78,000
53a - Miscellaneous operating items requested as	NA	NA	15,000	15,000
enhancements	IVA	IVA	15,000	15,000
54 - Capital Outlays.	65,361	44,500	44,500	44,500
[Rec: As requested.]			44,500	
55 - Interfund / Interdept.	272,823	241,044	241,044	241,044
[Rec: As requested.]			<u>,                                      </u>	·
Changes to Base Budget	11,172,287	10,516,780	10,315,950	10,315,950
		<b>5</b> 1440 D	50/40 B	<b>5</b> )// 0 . 4
Operating Enhancements	FY17 Bdgt	FY18 Req	FY18 Rec	FY18 App
1. PCI Awareness Training	NA	8,670	See 52a	See 52a
			above	above
2. Employee engagement incentives	NA	7,500	See 53a	See 53a
			above	above
3. Quarterly recognition events	NA	7,500	See 53a	See 53a
			above	above
4. Third-party collections costs.	NA	162,000	162,000	162,000
[Rec: As requested.]				
5. Add 2 Accounting Tech Sr. positions for accounting			Not	Not
functions transferred to the UCO.	NA	138,252	Recommende	Recommende
			d.	<u>d.</u>
6. Fund 7 vacant positions #s: 15334, 15060, 15335,				
15245, 15332, 00184, 00254.				
[Rec: Fund 4 positions: 2 vacant (15060, 15565), 2 filled	NA	307,222	259,409	259,409
post-BSB (00184, 00254). The remaining 3 positions are				
already in the base request.]				
7. Fund 9 vacant positions: #s 15228, 15229, 15230,				
7. Fund 9 vacant positions: #s 15228, 15229, 15230, 15231, 15232, 15233, 15241, 15242, 15243.				
•	NA	557,933	299,154	299,154
15231, 15232, 15233, 15241, 15242, 15243. Increases for 3 positions: #s 15336, 15337, 15338.	NA	557,933	299,154	299,154
15231, 15232, 15233, 15241, 15242, 15243.	NA	557,933	299,154	299,154

8. Fund 10 vacant positions on a time-limited basis for the UCO Contact Center Top Performer program. 8 for 6 months, 2 for 8 months. Pos #s: 00539, 00540, 03156, 03159, 03160, 03162, 03163, 05975, 05976, 07878.	NA	284,702	Not Recommende d.	Not Recommende d.
9. Interns	NA	5,400	Not Recommende d. Can be funded from existing base.	Not Recommende d. Can be funded from existing base.
10. Fund vacant position #15256.	NA	93,687	Not Recommende d.	Not Recommende d.
11. Add 2 Training Coordinator, Water positions to address larger operations.	NA	171,243	Not Recommende d.	Not Recommende d.
12. Add 2 Utility Mgt/QA positions.  1 to serve as project mgr for CIS implementation (12 mos.)  1 as project manager for IVR enhancements (time-limited 6 mos.)	NA	150,071	Not Recommende d.	Not Recommende d.
13. Add 1 Collections Analyst position to address increased disconnection activity and to assist with write-offs an other A/R analysis.	NA	78,422	78,422	78,422
14. Full-year New Day temporary labor funding. [Rec: 1/2 requested; review at Mid-Year.]	NA	466,558	233,279	233,279
15. Postage associated with additional communications (New Day, CEO letters, etc.).	NA	20,000	See 52b above	See 52b above
16. Training associated with New Day. [Rec: As requested.]	NA	10,000	10,000	10,000
17. Mileage reimbursement	NA	500	See 52b above	See 52b above
18. Supplies associated with New Day. [Rec: As requested.]	NA	10,000	10,000	10,000
19. Computers associated with New Day. [Rec: As requested.]	NA	10,000	10,000	10,000
20. IVR Post-Call Survey and Solution implementation. [Rec: As requested.]	NA	96,000	96,000	96,000
21. Workforce Management implementation.	NA	113,475	113,475	113,475
22. Event Notification implementation.	NA	62,500	62,500	62,500

23. Fund 4 vacant positions #s: 15234, 15235, 10571, 15245.

Fund 1 time-limited position as regular, #15245.

Fund increase for #15247. NA 376,238 126,606 126,606

[Fund 1 filled position (15234) & increase for pos

15247. 1 of the positions is filled and already funded in

the base (15245).]

Total Operating Enhancements	-	3,137,873	1,460,845	1,460,845
Total Operating Elitaricements		3, 23, , 3, 3	±, .00,0 .0	±, .00,0 .0

Capital Enhancements	FY17 Bdgt	FY18 Req	FY18 Rec	FY18 App
1. NA	NA	-	-	-
Total Capital Enhancements	-	-	-	-
Total Budget	11,172,287	13,654,653	11,776,795	11,776,795
Compensation Adjustment Estimate	NA	NA	41,282	40,384
Final Budget	11,172,287	13,654,653	11,818,077	11,817,179

Fire (04900)
Fire Fund (270)
FY18 Budget Process

Common Objects	FY16 Act	FY17 Bdgt	FY18 Req	FY18 App	Change	Change
51 - Personal Services	39,063,606	48,802,437	54,257,675	49,566,161	763,724	1.6%
52 - Purchased / Contracts	1,512,943	1,797,743	8,051,648	1,851,648	53,905	3.0%
53 - Supplies	2,256,079	2,425,412	3,415,380	2,353,380	(72,032)	-3.0%
54 - Capital Outlays	252,602	239,302	307,200	230,000	(9,302)	-3.9%
55 - Interfund / Interdept	5,287,789	6,635,716	7,050,297	7,050,297	414,581	6.2%
61 - Other Financing Uses	-	-	664,538	664,538	664,538	#DIV/0!
Total	48,373,020	59,900,610	73,746,738	61,716,024	1,815,414	3.0%

Cost Centers	FY16 Act	FY17 Bdgt	FY18 Req	FY18 App	Change	Change
Training (04922)	30	-	-	-	-	#DIV/0!
Administration (04923)	21,769	42,356	1,776	-	(42,356)	-100.0%
Operations (04925)	48,351,221	59,858,254	73,744,962	61,716,024	1,857,770	3.1%
Total	48,373,020	59,900,610	73,746,738	61,716,024	1,815,414	3.0%

Position History	FT Positions		
Pos Filled as of 12/31/2016	608		
Pos Funded as of MY17	657		
Pos Req to be Funded FY18	681		
Funded Position Recommend	FT Positions		
Positions Filled as of 9/1.	586		
Positions (Late FY17 Class)	40		
Positions (Enhancement)	-		
Recommended Funded Pos.	626		
Projected Attrition (FTE)	(12)		
Net Positions Recommended	614		
Additional Grant Positions	45		
FY16 Final Expenditures	48,373,020		
FY17 Projected Expenditures	57,630,797		
FY18 Approved Budget	61,716,024		

Notes: FY17 Budget for Fire had significant increase to correctly align all Fire District costs with the Fire Fund. There was direct reduction of the same amount in the General Fund that same year.

Position listing shows figures for FY16 as if those individuals were in the Fire Fund on that date.

4:05 PM 3/1/2018 3/1/2018 Fire (04900)
Fire Fund (270)
FY18 Budget Process

Base Budget	FY17 Bdgt	FY18 Req	FY18 Rec	FY18 App
51 - Personal Services. Base salary budget funds 586 positions; 657 funded at MY17. [Rec: Keep 586 position figure, however remove COLA requested in base to enhancements below; reduce OT for quick response vehicle from \$500K to \$250K until purchase of SPLOST related vehicles. Moved \$169,843 of Work Comp from Gen Fund.]	48,802,437	48,846,254	46,989,620	46,989,620
51a - Attrition. Estimated true up cost of loss of two filled positions per month at \$38,150 per position.	NA	NA	(707,409)	(707,409)
52 - Purchased / Contracts. Req was for \$1M of repair and maint; \$250K of contract support services; \$300K of misc maint; remainder amongst various line items. [Rec: Reduced major repairs from \$1M to \$250K due to SPLOST.]	1,797,743	2,351,648	1,601,648	1,601,648
53 - Supplies. Req was for \$1M of operating supplies; \$1.5M of uniforms. [Rec: Reduced operating supplies to \$750K and uniforms to \$750K based on ability to spend.]	2,425,412	2,578,380	1,578,380	1,578,380
54 - Capital Outlays. Primarily specialty software for department.	239,302	230,000	230,000	230,000
55 - Interfund / Interdept.	6,635,716	7,050,297	7,050,297	7,050,297
Changes to Base Budget	59,900,610	61,056,579	56,742,536	56,742,536
Operating Enhancements	FY17 Bdgt	FY18 Req	FY18 Rec	FY18 App
A. Moved base request of COLA for 652 positions at 3.5% to enhancement.	NA	NA	-	-
1. Fund an additional 71 positions for twelve months. Department intends to hire in late 2017. [Rec: Clarified to fund expected 40 filled cadet positions on January 1, to be hired in late 2017.]	NA	4,226,739	2,381,261	2,381,261
2. Match funding for SAFER grant. Grant covers first year of three year \$3,056,874 commitment for 45 Firefighter positions. No additional commitment after grant expiration. [Rec as is, plus \$500K of uniform funding in Enhancement #6.	NA	664,538	1,164,538	1,164,538
3. Expand number Firefighter Inspectors from 6 to 10 starting in April.	NA	169,578	-	-
U I <sup>-</sup>	NA	248,419		

5. Misc additional increases: \$200K promotion testing and certification; \$275K emergency medical supplies; \$500K uniforms for SAFER grant; \$139K in other capital supplies. [Rec: \$200K for promotional testing and \$275K in emergency medical supplies; \$500K of uniforms for grant in Enhancement 2.]	NA	1,114,200	475,000	475,000
7. Create floating register of 20 Firefighter positions				
related to SAFER grant. [Department withdrew	NA	766,685	-	-
request.]				
8. Program to Reach Immigrant Communities about Fire	NIA	NIA	FO 000	F0.000
Safety.	NA	NA	50,000	50,000
Total Operating Enhancements	-	7,190,159	4,070,799	4,070,799
Capital Enhancements	FY17 Bdgt	FY18 Req	FY18 Rec	FY18 App
			To be address	To be address
1. SPLOST Funding.	NA	5,500,000	in SPLOST.	in SPLOST.
Total Capital Enhancements	-	5,500,000	-	-
Total Budget	59,900,610	73,746,738	60,813,335	60,813,335
Compensation Adjustment Estimate	NA	NA	251,777	902,689
Final Budget	59,900,610	73,746,738	61,065,112	61,716,024

Fire (04900) General Fund (100) FY18 Budget Process

Common Objects	FY16 Act	FY17 Bdgt	FY18 Req	FY18 App	Change	Change
51 - Personal Services	6,161,412	-	169,843	-	-	#DIV/0!
52 - Purchased / Contracts	49,900	-	-	-	-	#DIV/0!
53 - Supplies	91,442	-	2,000	-	-	#DIV/0!
54 - Capital Outlays	63,680	-	-	-	-	#DIV/0!
55 - Interfund / Interdept	489,492	-	50,935	50,935	50,935	#DIV/0!
61 - Other Financing Uses	-	141,249	-	530,557	389,308	275.6%
Total	6,855,926	141,249	222,778	581,492	440,243	311.7%

Cost Centers	FY16 Act	FY17 Bdgt	FY18 Req	FY18 App	Change	Change
Rescue Services (04930)	6,780,816	141,249	222,778	581,492	440,243	311.7%
DeKalb Emergency Mgt Agency	75,110	-	-	-	-	#DIV/0!
Total	6,855,926	141,249	222,778	581,492	440,243	311.7%

Position History	FT Positions
Pos Filled as of 12/31/2016	NA
Pos Funded as of MY17	NA
Pos Req to be Funded FY18	NA
	_
Funded Position Recommend	FT Positions
No positions	NA
FY16 Final Expenditures	6,855,926
FY17 Projected Expenditures	141,248
FY18 Approved Budget	581.492

Notes: FY17 Budget for Fire (General Fund) had significant decrease to correctly align all Fire District costs with the Fire Fund. There was direct increase of the same amount in the General Fund that same year.

The current cost of running one rescue unit (as required to keep our license) was reviewed at the end of FY17 and found to be lower than the actual cost. It is adjusted in the FY18 recommendation.

Fire (04900)
General Fund (100)
FY18 Budget Process

Base Budget	FY17 Bdgt	FY18 Req	FY18 Rec	FY18 App
51 - Personal Services. Autoloaded Workers		160.942		
Compensation Cost. Moved to Fire Fund.	-	169,843	_	
55 - Interfund / Interdept. Vehicle charges now		50,935	50,935	50,935
correctly aligned.	-	50,955	50,955	50,955
61 - Other Financing Uses. Transfers the equivalent of	141,249	90,314	530,557	530,557
nine FTEs to staff on rescue.	141,249	90,314	330,337	330,337
Changes to Base Budget	141,249	311,092	581,492	581,492
Operating Enhancements	FY17 Bdgt	FY18 Req	FY18 Rec	FY18 App
NA	NA	NA	NA	NA
Total Operating Enhancements	-	-	-	-
Capital Enhancements	FY17 Bdgt	FY18 Req	FY18 Rec	FY18 App
NA	NA	NA	NA	NA
Total Capital Enhancements	-	-	-	-
Total Budget	141,249	311,092	581,492	581,492

Fleet Management (01200) Vehicle Maintenance Fund (611) FY18 Budget Process

Common Objects	FY16 Act	FY17 Bdgt	FY18 Req	FY18 App	Change	Change
51 - Personal Services	9,218,461	9,900,600	10,945,632	10,843,706	943,106	9.5%
52 - Purch Srvcs / Contracts	5,041,660	5,207,966	5,212,620	3,927,652	(1,280,314)	-24.6%
53 - Supplies	11,940,105	13,337,720	13,301,760	12,848,318	(489,402)	-3.7%
54 - Capital Outlays	3,369	15,655	15,655	15,655	-	0.0%
55 - Interfund / Interdept	3,102,980	2,084,086	2,073,074	2,073,074	(11,012)	-0.5%
57 - Other Costs		116,718		-	(116,718)	-100.0%
61 - Other Financing Uses		195,000		-	(195,000)	-100.0%
70 - Retirement Services	31,595	31,744	31,595	31,595	(149)	-0.5%
Total	29,338,170	30,889,489	31,580,336	29,740,000	(1,149,489)	-3.7%

Cost Centers	FY16 Act	FY17 Bdgt	FY18 Req	FY18 App	Change	Change
Fleet Maintenance (01210)	29,282,845	30,873,458	31,571,202	29,730,866	(1,142,592)	-3.7%
Motor Pool (01220)	55,325	16,031	9,134	9,134	(6,897)	-43.0%
Total	29,338,170	30,889,489	31,580,336	29,740,000	(1,149,489)	-3.7%

Position History	FT Positions
Pos Filled as of 12/31/2016	134
Pos Funded as of MY17	141
Pos Req to be Funded FY18	152
Funded Position Recommend	FT Positions
Positions Filled as of 11/17	134
Positions (Flexible)	18
Recommended Funded Pos.	152
FY16 Final Expenditures	29,338,170
FY17 Projected Expenditures	29,318,728
FY18 Approved Budget	29,751,090

Notes: The enhancement is recommended for funding 18 additional fleet technicians, with offsetting reductions in overtime and outside repair costs. This funding mix will be evaluated at Mid-Year. Internal labor and parts costs tend to be significantly lower than outside repairs.

Fleet Management (01200)
Vehicle Maintenance Fund (611)
FY18 Budget Process

Base Budget	FY17 Bdgt	FY18 Req	FY18 Rec	FY18 App
51 - Personal Services. Base salary budget funds 134		'		
positions; 141 funded at MY17. Salaries level at \$6.5M.	0.000.600	10 217 710	10 217 710	10 217 710
Benefits decr from \$3.2M to \$3M.	9,900,600	10,217,719	10,217,719	10,217,719
[Rec: As requested with OT adjustment.]				
51a - Reduction in OT (in addition to amount taken in			(100,000)	(100,000)
enhancement).			(100,000)	(100,000)
52 - Purchased / Contracts.				
\$4M - Maintenance; outside repairs. Down \$638K due				
to increased in-house repairs. (See also enhancement	F 207 066	F 212 620	F 10F 630	F 10F 620
#1 for additional reductions pending additional	5,207,966	5,212,620	5,195,620	5,195,620
staffing).				
[Rec: request adjusted for reduced outside repairs.]				
52b - Reduction in Outside Repair per trending (in			(637,423)	(637,423)
addition to amount taken in enhancement).			(037,423)	(037,423)
52c - Adjustment for three percent change.				(5,545)
53 - Supplies.				
\$262K - Shop supplies.				
\$5.8M - Parts.				
\$255K - Maint material.	13,337,720	13,301,760	12,848,318	12,848,318
\$101K - Propane.	13,337,720	13,301,700	12,010,010	12,010,010
\$3.2M - Gasoline.				
\$3.1M - Diesel Fuel.				
[Rec: with reductions per trending.]				
54 - Capital Outlays.	15,655	15,655	15,655	15,655
55 - Interfund / Interdept.				
\$1.5M - Gen Fund OH charge.	2,084,086	2,073,074	2,073,074	2,073,074
[Rec: As requested.]				
57 - Other Costs. Reserves for appropriation.	116,718	_	_	_
[Not requested.]				
61 - Other Financing Uses. Transfer to CIP Fund.	195,000	_	_	_
[Not requested.]				
70 - Retirement Services.	31,744	31,595	31,595	31,595
[Rec: As requested.]				
Changes to Base Budget	30,889,489	30,852,423	29,644,558	29,639,013
Operating Enhancements	FY17 Bdgt	FY18 Req	FY18 Rec	FY18 App
	0-			

1. Fund 18 vacant positions - Pos #s 03704, 15779, 03637, 03641, 03643, 03660, 03662, 03663, 03664, 03665, 03685, 04672, 04674, 03595, 00412, 03687, 03693, 03698

[Rec: With offsetting amounts in Overtime (-\$103K) and

Maint/Outside Repair (-\$625K).

Rec with Rec with offsetting offsetting reductions of reductions of OT & Outside OT & Outside Repairs Repairs

Total Operating Enhancements	-	727,913	-	-
Capital Enhancements	FY17 Bdgt	FY18 Req	FY18 Rec	FY18 App
1. NA	NA	-	-	
Total Capital Enhancements	-	-	-	-
Total Budget	30,889,489	31,580,336	29,644,558	29,639,013
Compensation Adjustment Estimate	NA	NA	95,442	100,987
Final Budget	30,889,489	31,580,336	29,740,000	29,740,000

NA

727,913

GIS (00800) General Fund (100) FY18 Budget Process

Common Objects	FY16 Act	FY17 Bdgt	FY18 Req	FY18 App	Change	Change
51 - Personal Services	1,674,615	1,786,162	1,885,830	1,826,188	40,026	2.2%
52 - Purch Srvcs / Contracts	231,127	453,274	443,920	443,920	(9,354)	-2.1%
53 - Supplies	44,952	31,639	30,595	30,595	(1,044)	-3.3%
54 - Capital Outlays	290,085	343,291	340,321	340,321	(2,970)	-0.9%
55 - Interfund / Interdept	-	-	3,644	3,644	3,644	#DIV/0!
61 - Other Financing Uses	-	4,777	-	-	(4,777)	-100.0%
Total	2,240,779	2,619,143	2,704,310	2,644,668	25,525	1.0%

Cost Centers	FY16 Act	FY17 Bdgt	FY18 Req	FY18 App	Change	Change
GIS (00801)	1,205,968	1,512,338	1,567,815	1,592,684	80,346	5.3%
Property Mapping (00803)	1,034,812	1,106,805	1,136,495	1,051,984	(54,821)	-5.0%
Total	2,240,780	2,619,143	2,704,310	2,644,668	25,525	1.0%

Position History	FT Positions
Pos Filled as of 12/31/2016	20
Pos Funded as of MY17	20
Pos Req to be Funded FY18	21
Funded Position Recommend	FT Positions
Positions Filled as of 11/17	21
Positions (Over FY17 Limit)	(1)
Net Position Recommended	20
FY16 Final Expenditures	2,240,779
FY17 Projected Expenditures	2,337,154
FY18 Approved Budget	2,644,668

Notes: Department hired one more than funding allowed in FY17. Department may let position attrit during FY18 to return to 20.

GIS (00800) General Fund (100) FY18 Budget Process

Base Budget	FY17 Bdgt	FY18 Req	FY18 Rec	FY18 App
51 - Personal Services. Base salary budget funds 21 positions; 20 funded at MY17. Salaries and Benefits increased see below 51a [Rec: As requested.]	1,786,162	1,863,595	1,863,595	1,863,595
51a. FY17 funded 20 positions FY18 autoloaded 21, 1 position higher than last years count. [Recommendation: Defund Admin Spec (#00170), Dept may use other funding.]	NA	NA	(62,276)	(62,276)
52 - Purchased / Contracts. Annual Maintenance Agreement; travel/training; & Licenses	453,274	443,920	443,920	443,920
53 - Supplies. General office supplies, books & subscriptions.	31,639	30,595	30,595	30,595
54 - Capital Outlays. Server and annual license agreement	343,291	340,321	340,321	340,321
55 - Interfund / Interdept. [Rec as is]	4,777	3,644	3,644	3,644
Changes to Base Budget	2,619,143	2,682,075	2,619,799	2,619,799
Operating Enhancements	FY17 Bdgt	FY18 Req	FY18 Rec	FY18 App
1. Hire 1 part-time GIS Spec (08140) @ 12 months. [Revisit at mid-year]	NA	22,235	-	-
Total Operating Enhancements	-	22,235	-	-
Capital Enhancements	FY17 Bdgt	FY18 Req	FY18 Rec	FY18 App
1. NA	NA	NA	NA	NA
Total Capital Enhancements	-	-	-	-
Total Budget	2,619,143	2,704,310	2,619,799	2,619,799
Compensation Adjustment Estimate	NA	NA	15,883	24,869
Final Budget	2,619,143	2,704,310	2,635,682	2,644,668

Grady (095000 Hospital Fund (273) FY18 Budget Process

Common Objects	FY16 Act	FY17 Bdgt	FY18 Req	FY18 App	Change	Change
52 - Purchased / Contracts	700	100,000	100,000	100,000	-	0.0%
57 - Other Costs	19,911,029	12,934,952	12,934,952	12,934,952	-	0.0%
58 - Debt Service	-	7,466,188	7,464,125	7,464,125	(2,063)	0.0%
Total	19,911,729	20,501,140	20,499,077	20,499,077	(2,063)	0.0%

Cost Centers	FY16 Act	FY17 Bdgt	FY18 Req	FY18 App	Change	Change
Debt Service-Fire Fund (09375)	19,911,729	20,501,140	20,499,077	20,499,077	(2,063)	0.0%
Total	19,911,729	20,501,140	20,499,077	20,499,077	(2,063)	0.0%

Position History	FT Positions
Pos Filled as of 12/31/2016	-
Pos Funded as of MY17	-
Pos Filled as of 9/30/2017	-
Pops Red to be Funded FY18	-
Funded Position Recommend	FT Positions
Funded Position Recommend No positions.	FT Positions -
	FT Positions -
	FT Positions - 19,911,729
No positions.	-

The recommendation for Grady keeps the subsidy stable in FY18 and adjusts for new debt service levels. It does not take into account current proposals concerning new debt service. Those decisions can be addressed at midyear when the tax levies are passed.

Grady (095000 Hospital Fund (273) FY18 Budget Process

Base Budget	FY17 Bdgt	FY18 Req	FY18 Rec	FY18 App
Other Professional Services	100,000	100,000	100,000	100,000
Grady Subsidy	12,934,952	12,934,952	12,934,952	12,934,952
Grady Debt	7,466,188	7,464,125	7,464,125	7,464,125
Changes to Base Budget	20,501,140	20,499,077	20,499,077	20,499,077
Operating Enhancements	FY17 Bdgt	FY18 Req	FY18 Rec	FY18 App
NA	NA	NA	NA	NA
Total Operating Enhancements	-	-	-	-
Capital Enhancements	FY17 Bdgt	FY18 Req	FY18 Rec	FY18 App
NA	NA	NA	NA	NA
Total Capital Enhancements	-	-	-	-
Total Budget	20,501,140	20,499,077	20,499,077	20,499,077

Health Board (07100) General Fund (100) FY18 Budget Process

Common Objects	FY16 Act	FY17 Bdgt	FY18 Req	FY18 App	Change	Change
57 - Other Costs	4,155,634	4,255,634	4,468,416	4,305,634	50,000	1.2%
Total	4,155,634	4,255,634	4,468,416	4,305,634	50,000	1.2%

Cost Centers	FY16 Act	FY17 Bdgt	FY18 Req	FY18 App	Change	Change
BoH - Cty Contribution (07101)	4,155,634	4,255,634	4,468,416	4,305,634	50,000	1.2%
Total	4,155,634	4,255,634	4,468,416	4,305,634	50,000	1.2%

FT Positions
-
-
-
-
FT Positions
-
4,155,634
4,255,632
4,305,634

Notes: This entity is subsidized by the county. DeKalb provides approximately 13% of the funding.

Health Board (07100) General Fund (100) FY18 Budget Process

Base Budget	FY17 Bdgt	FY18 Req	FY18 Rec	FY18 App
57 - Other Costs. Request reflects 5% increase. Not	4,255,634	4,468,416	4,255,634	4,255,634
recommended.				
Changes to Base Budget	4,255,634	4,468,416	4,255,634	4,255,634
Operating Enhancements	FY17 Bdgt	FY18 Req	FY18 Rec	FY18 App
1. BOC Amendment 2-27-18 (Infant Mortality)	NA	NA	NA	50,000
Total Operating Enhancements	-	-	-	50,000
Capital Enhancements	FY17 Bdgt	FY18 Req	FY18 Rec	FY18 App
1. NA	NA	NA	NA	NA
Total Capital Enhancements	-	-	-	-
Total Budget	4,255,634	4,468,416	4,255,634	4,305,634

HOST Contribution (09000) General Fund (100) FY18 Budget Process

Common Objects	FY16 Act	FY17 Bdgt	FY18 Req	FY18 App	Change	Change
61 - Other Financing Uses	4,891,824	1,393,050	-	982,453	(410,597)	-29.5%
Total	4,891,824	1,393,050	-	982,453	(410,597)	-29.5%

Cost Centers	FY16 Act	FY17 Bdgt	FY18 Req	FY18 App	Change	Change
Contribution to Capital (09XXX)	4,891,824	1,393,050	-	982,453	(410,597)	-29.5%
Total	4,891,824	1,393,050	-	982,453	(410,597)	-29.5%

Position History	FT Positions			
Pos Filled as of 12/31/2016	NA			
Pos Funded as of MY17	NA			
Pos Req to be Funded FY18	NA			
	_			
Funded Position Recommend	FT Positions			
No Positions	NA			
FY16 Final Expenditures	4,891,824			
FY17 Projected Expenditures	1,393,050			
FY18 Approved Budget	982.453			

Notes: HOST Contributions only applies until April 1, 2018.

HOST Contribution (09000) General Fund (100) FY18 Budget Process

Budget	FY17 Bdgt	FY18 Req	FY18 Rec	FY18 App
A. HOST Capital no longer applicable with EHOST and SPLOST.	1,393,050	-	982,453	982,453
Budget	1,393,050	-	982,453	982,453

Hotel / Motel Fund (10275) Hotel / Motel Fund (275) FY18 Budget Process

Common Objects	FY16 Act	FY17 Bdgt	FY18 Req	FY18 App	Change	Change
52 - Purchased/Contracted Svcs	-	-	-	50,000	50,000	#DIV/0!
57 - Other Costs	2,706,660	3,374,768	3,300,000	2,187,500	(1,187,268)	-35.2%
61 - Other Financing Uses	3,611,682	4,338,989	4,350,000	1,875,000	(2,463,989)	-56.8%
Total	6,318,343	7,713,757	7,650,000	4,112,500	(3,601,257)	-46.7%

Cost Centers	FY16 Act	FY17 Bdgt	FY18 Req	FY18 App	Change	Change
Hotel / Motel Tax Fund (10275)	6,318,343	7,713,757	7,650,000	4,112,500	(3,601,257)	-46.7%
Total	6,318,343	7,713,757	7,650,000	4,112,500	(3,601,257)	-46.7%

Position History	FT Positions
Pos Filled as of 12/31/2016	-
Pos Funded as of MY17	-
Pos Req to be Funded FY18	-
Funded Position Recommend	FT Positions
No positions.	-
FY16 Final Expenditures	6,318,343
FY17 Projected Expenditures	5,400,000
FY18 Approved Budget	4,062,500

Notes: Starting with FY18, the amount under Tourism Product Development will no longer be transferred to a capital project but will remain in the Hotel / Motel as fund balance. This will increase transparency in terms of the amount available for funding.

Hotel / Motel Fund (10275) Hotel / Motel Fund (275) FY18 Budget Process

Base Budget	FY17 Bdgt	FY18 Req	FY18 Rec	FY18 App
57- Other Costs.	3,374,768	3,300,000	2,187,500	2,187,500
61 - Other Financing Uses.	4,338,989	4,350,000	1,875,000	1,875,000
Changes to Base Budget	7,713,757	7,650,000	4,062,500	4,062,500
Operating Enhancements	FY17 Bdgt	FY18 Req	FY18 Rec	FY18 App
1. Other Professional Services - Civil War Markers. These memorials will identify, explain and memorialize the many events that happened during the Civil War in DeKalb County. [Recommended.]	NA	-	50,000	50,000
Total Operating Enhancements	-	-	50,000	50,000
Capital Enhancements	FY17 Bdgt	FY18 Req	FY18 Rec	FY18 App
1. None.	NA	-	-	-
Total Capital Enhancements	-	-	-	-
Total Budget	7,713,757	7,650,000	4,112,500	4,112,500
		·		

Human Resources (01500) General Fund (100) FY18 Budget Process

Common Objects	FY16 Act	FY17 Bdgt	FY18 Req	FY18 App	Change	Change
51 - Personal Services	2,642,835	2,885,281	3,051,452	3,036,660	151,379	5.2%
52 - Purchased / Contracts	645,237	1,041,069	1,135,914	1,225,914	184,845	17.8%
53 - Supplies	14,091	45,300	44,900	44,900	(400)	-0.9%
54 - Capital Outlays	1,695	5,000	6,232,970	4,000	(1,000)	-20.0%
55 - Interfund / Interdept	6,714	6,504	8,609	8,609	2,105	32.4%
Total	3,310,572	3,983,154	10,473,845	4,320,083	336,929	8.5%

Cost Centers	FY16 Act	FY17 Bdgt	FY18 Req	FY18 App	Change	Change
HR & Merit System (01510)	2,504,200	2,913,465	9,183,836	2,890,074	(23,391)	-0.8%
Emp Health Clinic (01520)	408,703	505,592	612,492	612,492	106,900	21.1%
Training & Dev (01525)	397,669	564,097	677,517	817,517	253,420	44.9%
Total	3,310,572	3,983,154	10,473,845	4,320,083	336,929	8.5%

Position History	FT Positions
Pos Filled as of 12/31/2016	31
Pos Funded as of MY17	32
Pos Req to be Funded FY18	33
Funded Position Recommend	FT Positions
Positions Filled as of 9/1.	32
Position (Consent Decree)	1
Recommended Funded Pos.	33
FY16 Final Expenditures	3,310,572
FY17 Projected Expenditures	3,753,217
FY18 Approved Budget	4,320,083

Notes: HR and Watershed will enter into an agreement to bill the Consent Decree for the efforts of one HR position on a monthly or quarterly basis for FY2018. In future years, this cost will be captured within the General Fund administrative charge, and the position will not be dedicated exclusively to Consent Decree efforts.

Human Resources (01500) General Fund (100) FY18 Budget Process

Base Budget	FY17 Bdgt	FY18 Req	FY18 Rec	FY18 App
51 - Personal Services. Base salary budget funds 32 positions; 32 funded at MY17; 33 positions filled as of 9/30/17. [Rec: Adjusted to current levels.]	2,885,281	2,963,011	2,963,011	2,963,011
52 - Purchased / Contracts. Other professional services decreased \$165K due to completion of pay & class study. [Rec: As requested.]	1,041,069	874,914	874,914	874,914
53 - Supplies. [Rec: As requested.]	45,300	44,900	44,900	44,900
54 - Capital Outlays. [Rec: As requested.]	5,000	4,000	4,000	4,000
55 - Interfund / Interdept. [Rec: As requested.]	6,504	8,609	8,609	8,609
Changes to Base Budget	3,983,154	3,895,434	3,895,434	3,895,434
Operating Enhancements	FY17 Bdgt	FY18 Req	FY18 Rec	FY18 App
Learning management system for use in employee training. Requested as CIP, moved to operating by Budget Office. [Not recommended.]	NA	50,000	-	-
2. Fund one HR Specialist position to focus on filling key Watershed Management positions related to the consent decree for 12 months. [Rec: Fund for eight months with reimbursement from Consent Decree administrative project. HR and Watershed will enter into agreement to jointly approve cost reimbursement monthly or quarterly.]	NA	63,441	48,349	48,349
3. Pre-employment drug and alcohol testing. BOC approved a new contract in October which increased the amount for pre-employment testing services. [Rec: As requested.]	NA	101,000	101,000	101,000
4. Pay & class study post-implementation support. [Not recommended.]	NA	50,000	-	-
5. Equity adjustments to address retention of staff. [Not recommended.]	NA	25,000	-	-
6. Additional funding for executive recruitment expenses including travel reimbursements, advertising, and printed materials. [Not recommended.]	NA	50,000	-	-

7. Customer service training space. Request for modular training rooms to replace classrooms lost in sale of Clark Harrison Building. Requested as CIP, moved to operating by Budget Office. Budget form requested \$60K; supporting documentation stated \$97K including \$60K for rent (\$5K per month) and \$37K for utilities connection and voice/data configuration. [Not recommended.]	NA	60,000	-	-
8. Improved customer experience training initiative. Funding to engage outside firm to conduct training to improve customer interactions and organizational culture.	NA	NA	250,000	250,000
Total Operating Enhancements	-	399,441	399,349	399,349
Capital Enhancements	FY17 Bdgt	FY18 Req	FY18 Rec	FY18 App
<ol> <li>Human resources information system (HRIS) upgrade.</li> </ol>	NA	6,178,970	-	
Total Capital Enhancements	-	6,178,970	-	-
Total Budget	3,983,154	10,473,845	4,294,783	4,294,783
Compensation Adjustment Estimate	NA	NA	21,925	25,300
Final Budget	3,983,154	10,473,845	4,316,708	4,320,083

Human Services (07500) General Fund (100) FY18 Budget Process

Common Objects	FY16 Act	FY17 Bdgt	FY18 Req	FY18 App	Change	Change
51 - Personal Services	2,225,671	2,358,699	2,643,033	2,640,565	281,866	12.0%
52 - Purchased / Contracts	1,105,595	1,411,124	1,476,314	1,526,314	115,190	8.2%
53 - Supplies	86,572	154,293	186,136	74,936	(79,357)	-51.4%
55 - Interfund / Interdept	134,480	23,880	46,227	56,227	32,347	135.5%
61 - Other Financing Uses	1,317,808	1,317,808	6,593,571	1,467,808	150,000	11.4%
Total	4,870,126	5,265,804	10,945,281	5,765,850	500,046	9.5%

Cost Centers	FY16 Act	FY17 Bdgt	FY18 Req	FY18 App	Change	Change
Administration (07510)	1,043,048	1,123,916	6,436,054	1,307,823	183,907	16.4%
Lou Walker Sr Center (07520)	1,079,945	1,286,170	1,235,899	1,124,699	(161,471)	-12.6%
Senior Citizens (07530)	1,861,537	1,806,556	1,979,787	2,074,787	268,231	14.8%
Central Center (07540)	340,627	375,527	432,996	397,996	22,469	6.0%
Office of Youth Svcs (07550)	545,077	673,635	860,545	860,545	186,910	27.7%
Total	4,870,235	5,265,804	10,945,281	5,765,850	500,046	9.5%

Position History	FT Positions
Pos Filled as of 12/31/2016	29
Pos Funded as of MY17	31
Pos Req to be Funded FY18	33
Funded Position Recommend	FT Positions

Funded Position Recommend	FT Positions
Positions Filled as of 9/1.	28
Positions (In process)	3
Position (Human Srvc. Dir.)	1
Net Positions Recommended	32
FY16 Final Expenditures	4,870,235
FY17 Projected Expenditures	5,098,826
FY18 Approved Budget	5,765,850

Notes: Increase in budget from FY17 is mostly due to funding the director position and an increase of \$150K in grant matching funds. The grant matching funds will be reviewed after ARC amounts are solidified.

Human Services (07500) General Fund (100) FY18 Budget Process

Base Budget	FY17 Bdgt	FY18 Req	FY18 Rec	FY18 App
51 - Personal Services. Base salary budget funds 28; 31 funded at MY17. Salaries dec \$75K from \$1.581M to \$1.506M. Benefits dec \$99K from \$778K to \$679K. [Rec: As requested, but see 51a below for positions in hiring process.]	2,358,699	2,184,815	2,184,815	2,184,815
51a - Fund Senior Services Administrator, Youth Services Coordinator, Sr., and Special Projects Coordinator positions in hiring process when base salary budget was run.	NA	NA	239,613	239,613
52 - Purchased / Contracts. Request includes \$911K for other professional services including \$350K for programs, instructors, and contracts at the Lou Walker Senior Center and \$271K for Office of Youth Services programming; \$261K for security services; and \$168K for maintenance & repair services. [Rec: As requested.]	1,411,124	1,476,314	1,476,314	1,476,314
53 - Supplies. Operating supplies dec \$78K from \$132K to \$54K. [Rec: As requested.]	154,293	74,936	74,936	74,936
55 - Interfund / Interdept. [Rec: As requested.]	23,880	11,227	11,227	11,227
61 - Other Financing Uses. Grant matching funds inc \$150K from \$1.32M to \$1.47M based on anticipated reduction in federal and state funding from the Atlanta Regional Commission. [Rec: As requested.]	1,317,808	1,467,808	1,467,808	1,467,808
Changes to Base Budget	5,265,804	5,215,100	5,454,713	5,454,713
	5V47.0.1.	E)/40 D	5)40.5	EV4.0. A
Operating Enhancements  1. Fund Human Services Director position hired in Oct 2017 in Administration cost center (07510). This position has been vacant for over a year and did not show in FY17 headcount.	FY17 Bdgt NA	FY18 Req 178,917	FY18 Rec 178,917	FY18 App 178,917
2. Fund Senior Services Administrator position omitted from base salary budget due to administrative error in Senior Citizens Services cost center (07530).	NA	93,539	Rec in 51A in base above.	Rec in 51A in base above.
3. Fund Youth Services Coordinator, Sr. position hired in Sep 2017 in Office of Youth Services cost center (07550).	NA	78,422	Rec in 51A in base above.	Rec in 51A in base above.
4. Fund Special Projects Coordinator position currently in hiring process for 12 months in Senior Citizens Services cost center (07530).	NA	67,652	Rec in 51A in base above.	Rec in 51A in base above.

5. Fund Administrative Coordinator position for eight	NA	39,688		
months in cost center 07510.	IVA	39,066	-	
6. Vehicle for Central DeKalb Senior Center.	NA	35,000	-	45,000
7. Replacement chairs.	NA	111,200	-	-
8. Programmatic funding for four senior centers.	NA	NA	-	50,000
Total Operating Enhancements	-	604,418	178,917	273,917
Capital Enhancements	FY17 Bdgt	FY18 Req	FY18 Rec	FY18 App
			Not	Not
1. District 4 Senior Center construction.	NA	5,123,763	recommended	recommended
Total Capital Enhancements	-	5,123,763	-	-
Total Budget	5,265,804	10,943,281	5,633,630	5,728,630
- · · · · · · · · · · · · · · · · · · ·		·		0= 000
Compensation Adjustment Estimate	NA	NA	30,857	37,220
Final Budget	NA 5,265,804	NA 10,943,281	30,857 5,664,487	5,765,850

Internal Audit (00500) General Fund (100) FY18 Budget Process

Common Objects	FY16 Act	FY17 Bdgt	FY18 Req	FY18 App	Change	Change
51 - Personal Services	51,605	1,045,523	1,384,643	1,409,603	364,080	34.8%
52 - Purchased / Contracts	36,044	236,668	248,800	248,800	12,132	5.1%
53 - Supplies	7	50,000	25,000	25,000	(25,000)	-50.0%
54 - Capital Outlays	-	26,000	12,500	12,500	(13,500)	-51.9%
57 - Other Costs	2,900	10,000	11,000	11,000	1,000	10.0%
Total	90,556	1,368,191	1,681,943	1,706,903	338,712	24.8%

Cost Centers	FY16 Act	FY17 Bdgt	FY18 Req	FY18 App	Change	Change
Internal Audit Office (00510)	90,556	1,368,191	1,681,943	1,706,903	338,712	24.8%
Total	90,556	1,368,191	1,681,943	1,706,903	338,712	24.8%

Position History	FT Positions
Pos Filled as of 12/31/2016	2
Pos Funded as of MY17	13
Pos Req to be Funded FY18	13
Funded Position Recommend	FT Positions
Positions Filled as of 9/1.	11
Positions (In process)	2
Recommended Funded Pos.	13
FY16 Final Expenditures	90,556
FY17 Projected Expenditures	1,066,083
FY18 Approved Budget	1,706,903

Notes: This office was fully funded at the beginning of FY17, but not all positions had been hired as of midyear so salary savings were taken. This budget represents full restoration.

Internal Audit (00500) General Fund (100) FY18 Budget Process

Base Budget	FY17 Bdgt	FY18 Req	FY18 Rec	FY18 App
51 - Personal Services. Base salary budget funds 11 positions; 13 funded at MY17. Salaries inc \$85K from \$739K to \$824K. Benefits \$47K inc from \$292K to \$339K. Request includes \$10K in salary adjustments for employees passing exams. [Rec: As requested.]	1,045,523	1,187,093	1,187,093	1,187,093
51A - Fund two positions currently in hiring process for 12 months (One Internal Auditor position and one Internal Auditor, Sr. position).	NA	NA	197,550	197,550
52 - Purchased / Contracts. Request includes \$130K in other professional services for staff augmentation, \$50K for attorney services, and \$46K for training and conferences. [Rec: As requested.]	236,668	248,800	248,800	248,800
53 - Supplies. [Rec: As requested.]	50,000	25,000	25,000	25,000
54 - Capital Outlays. Request is for computer and projector for conference room and additional monitors for staff. [Rec: As requested.]	26,000	12,500	12,500	12,500
57 -Other Costs. Request for liability insurance for Audit Oversight Committee. [Rec: As requested.]	10,000	11,000	11,000	11,000
Changes to Base Budget	1,368,191	1,484,393	1,681,943	1,681,943
Operating Enhancements	FY17 Bdgt	FY18 Req	FY18 Rec	FY18 App
1. Fund two positions currently in hiring process for 12 months (One Internal Auditor position and one Internal Auditor, Sr. position).	NA	197,550	Rec in 51A in base above.	Rec in 51A in base above.
Total Operating Enhancements	-	197,550	-	-
Capital Enhancements	FY17 Bdgt	FY18 Req	FY18 Rec	FY18 App
1. NA	NA	-	-	
Total Capital Enhancements	-	-	-	-
Total Budget	1,368,191	1,681,943	1,681,943	1,681,943
Compensation Adjustment Estimate	NA	NA	16,796	24,960
Final Budget	1,368,191	1,681,943	1,698,739	1,706,903
.0	, ,	, , - , -	, ,	, ==,===

IT (01600) General Fund (100) FY18 Budget Process

Common Objects	FY16 Act	FY17 Bdgt	FY18 Req	FY18 App	Change	Change
51 - Personal Services	7,285,850	7,619,783	8,062,577	7,616,546	(3,237)	0.0%
52 - Purch Srvcs / Contracts	12,708,938	14,338,709	16,381,994	16,381,994	2,043,285	14.3%
53 - Supplies	113,321	154,969	155,995	155,995	1,026	0.7%
54 - Capital Outlays	1,125,829	1,525,150	753,100	753,100	(772,050)	-50.6%
55 - Interfund / Interdept	31,398	31,061	51,524	51,524	20,463	65.9%
Total	21,265,336	23,669,672	25,405,190	24,959,159	1,289,487	5.4%

Cost Centers	FY16 Act	FY17 Bdgt	FY18 Req	FY18 App	Change	Change
Administration (01605)	21,354,635	23,669,672	25,384,554	24,959,159	1,289,487	5.4%
Telecommunications (01620)	(89,299)	-	20,636	-	-	#DIV/0!
Total	21,265,336	23,669,672	25,405,190	24,959,159	1,289,487	5.4%

Position History	FT Positions
Pos Filled as of 12/31/2016	69
Pos Funded as of MY17	71
Pos Req to be Funded FY18	78
	_
Funded Position Recommend	FT Positions
Positions Filled as of 9/1.	70
Back to MY17 strength.	1
Recommended Funded Pos.	71
FY16 Final Expenditures	21,265,336
FY17 Projected Expenditures	23,152,798
FY18 Approved Budget	24,959,159

Notes: The request in telecommunications was moved to the main cost center. It was autoloaded in error. Most of the operating increase is due to updating the licensing payments for Microsoft products throughout the county.

## IT (01600) General Fund (100) FY18 Budget Process

Base Budget	FY17 Bdgt	FY18 Req	FY18 Rec	FY18 App
51 - Personal Services. Base salary budget funds 70		-		
positions; 71 funded at MY17. Base salary budget				
funds 70 positions; 71 funded at MY17. Salaries decr	7,619,783	7,389,521	7,389,521	7,389,521
from \$5.4 to \$5.3M. Benefits decr from \$2.2M to	Is 70 et decr 7,619,783 7,389,521 7,389 oring 83 nce; ents. 1M. ting, /17. 14,338,709 15,319,531 15,319 (1-cated 50K - red.]  154,969 155,995 155 . [Rec: 1,525,150 753,100 753 31,061 51,524 51 23,669,672 23,669,671 23,753  FY17 Bdgt FY18 Req FY18 F NA 1,062,463 1,06 c: gth. NA 83,478 M			
\$2.1M. [Rec: With adjustments.]				
51a - Personal Services. Fund one additional to bring				
dept back to MY17 strength. Assignment to be			83,478	83,478
determined by department upon need.				
F2 Divishaged / Contracts (11 ANA Maintenance)				
52 - Purchased / Contracts. \$11.4M - Maintenance;				
software licenses and upgrade/support agreements.				
Up 5% from FY17. See also enhancement #1, +\$1M.				
\$1.7M - Other Prof Svcs; implementation consulting, high-level temporary services. Up \$317K from FY17.	14 229 700	15 210 521	15 210 521	15,319,531
\$800K Lease/Purch of Eqpt; server leases. \$429K -	14,556,709	15,519,551	15,519,551	15,519,551
Telephone; base/infrastructure services not allocated				
to depts. \$475K - Internet Svcs; access costs. \$250K -				
Wireless; base & infrastructure. [Rec: As requested.]				
wheless, base & illitastructure. [Nec. As requested.]				
53 - Supplies. [Rec: As requested.]	154,969	155,995	155,995	155,995
54 - Capital Outlays. \$680K - Computers; servers. [Rec:	1 525 150	752 100	752 100	752 100
As requested.]	1,525,150	755,100	753,100	753,100
55 - Interfund / Interdept. [Rec: As requested.]	31,061	51,524	51,524	51,524
Changes to Base Budget	23,669,672	23,669,671	23,753,149	23,753,149
2 5.1	5/47.5.1.1	5)// O D	5)440.5	5)/40 4
Operating Enhancements	FY17 Bdgt	FY18 Req	FY18 Rec	FY18 App
1. True-up for Microsoft software licensing and	NA	1,062,463	1,062,463	1,062,463
maintenance. Per contractual agreements.				
2. Fund 5 vacant Systems Analyst positions. [ Rec:			5	5
Fund one additional to bring back to MY17 strength.	NA	417,388	Rec in base,	Rec in base,
Assignment to be determined by department upon			see 51a.	see 51a.
need.]				
3. Add 1 Systems Analyst position to support	NA	83,478	-	-
enterprise billing system.		·		
4. Add 1 Systems Analyst position to support CRM	NA	83,478	-	-
system.				
5. Add 1 Systems Analyst position to support the	NA	88,712	-	-
·· ·		1 725 510	1.062.462	1.062.463
Total Operating Enhancements	-	1,/35,519	1,062,463	1,062,463
Capital Enhancements	FY17 Bdgt	FY18 Req	FY18 Rec	FY18 App
Hyperion system.  Total Operating Enhancements	-	1,735,519	1,062,463 FY18 Rec	1,062,463 FY18 App

1. CRM Cloud Migration - Phase II \$290,000 On behalf of: Citizens Help dept.	NA	Dept did not include CIP \$ amounts in request form.	Recommende d, see CIP.	Recommende d, see CIP.
2. Active Directory replacement \$525,000 On behalf of: enterprise-wide	NA	Dept did not include CIP \$ amounts in request form.	Recommende d, see CIP.	Recommende d, see CIP.
3. Human Capital Mgt cloud migration \$6,000,000 On behalf of: Human Resources dept.	NA	Dept did not include CIP \$ amounts in request form.	Not recommende d.	Not recommende d.
4. Open Records Request Mgt system \$100,000 On behalf of: Law Dept./enterprise-wide	NA	Dept did not include CIP \$ amounts in request form.	Not recommende d.	Not recommende d.
5. Data Backup System \$500,000 On behalf of: IT dept./enterprise-wide	NA	Dept did not include CIP \$ amounts in request form.	Not recommende d.	Not recommende d.
6. Learning Mgt. System \$57,000 On behalf of: Ethics Office/HR Dept./enterprise-wide	NA	Dept did not include CIP \$ amounts in request form.	Not recommende d.	Not recommende d.
7. CRM Cloud Migration Phase III \$300,000 On behalf of: Citizen Help dept.	NA	Dept did not include CIP \$ amounts in request form.	See CIP Schedule.	See CIP Schedule.
8. Odyssey Enhancements - Juvenile Ct \$1,205,622 On behalf of: IJIS Community	NA	Dept did not include CIP \$ amounts in request form.	Not recommende d.	Not recommende d.
9. Voice Mail System upgrade/replacement \$600,000 On behalf of: IT dept./enterprise-wide	NA	Dept did not include CIP \$ amounts in request form.	Not recommende d.	Not recommende d.
Total Capital Enhancements	-	-	-	-

Total Budget	23,669,672	25,405,190	24,815,612	24,815,612
Compensation Adjustment Estimate	NA	NA	95,789	143,547
Final Budget	23,669,672	25,405,190	24,911,401	24,959,159

Juvenile Court (03400) General Fund (100) FY18 Budget Process

Common Objects	FY16 Act	FY17 Bdgt	FY18 Req	FY18 App	Change	Change
51 - Personal Services	5,772,194	6,029,350	6,309,498	6,387,061	357,711	5.9%
52 - Purch Srvcs / Contracts	1,349,970	1,195,229	1,352,068	1,261,004	65,775	5.5%
53 - Supplies	57,196	72,339	72,339	72,339	-	0.0%
54 - Capital Outlays	(37,955)	-	-	-	-	#DIV/0!
55 - Interfund / Interdept	6,344	7,055	8,191	8,191	1,136	16.1%
61 - Other Financing Uses	-	-	20,000	-	-	#DIV/0!
Total	7,147,749	7,303,973	7,762,096	7,728,595	424,622	5.8%

Cost Centers	FY16 Act	FY17 Bdgt	FY18 Req	FY18 App	Change	Change
Administration (03410)	4,664,454	4,647,527	5,139,485	5,105,984	458,457	9.9%
Probation Services (03420)	2,483,295	2,656,446	2,622,611	2,622,611	(33,835)	-1.3%
Total	7,147,749	7,303,973	7,762,096	7,728,595	424,622	5.8%

Position History	FT Positions
Pos Filled as of 12/31/2016	76
Pos Funded as of MY17	77
Pos Req to be Funded FY18	77
	_
Funded Position Recommend	FT Positions
Positions Filled as of 9/1	74
Positions (Filled After 9/1)	3
Positions Added by BOC	5
Recommended Funded Pos.	82
FY16 Final Expenditures	7,147,749
FY17 Projected Expenditures	7,293,037
FY18 Approved Budget	7,728,595

5 7 7	
4 3 5 2	
9 7 5	

Juvenile Court (03400) General Fund (100) FY18 Budget Process

Base Budget	FY17 Bdgt	FY18 Req	FY18 Rec	FY18 App
51 - Personal Services. Base salary budget funds 74 positions; 77 funded at MY17. [Rec: Retain at 74.]	6,029,350	5,829,850	5,829,850	5,829,850
51a - Fund three positions in hiring process at time of base salary budget run: clerk of court (pos #04350), grant coordinator (pos #10228), and administrative specialist (pos #03724). Twelve months funding for all positions. [Rec: As requested.]	NA	NA	220,593	220,593
51b - Fund increase for rental of equipment (copiers).	NA	NA	33,604	33,604
52 - Purchased / Contracts. \$869K for attorney services and \$165K for language and sign language interpreters.	1,195,229	1,227,400	1,227,400	1,227,400
53 - Supplies.	72,339	72,339	72,339	72,339
55 - Interfund / Interdept.	7,055	8,191	8,191	8,191
Changes to Base Budget	7,303,973	7,137,780	7,391,977	7,391,977
Operating Enhancements	FY17 Bdgt	FY18 Req	FY18 Rec	FY18 App
1. Fund new juvenile judge position.	NA	259,055	_	
2. Fund three existing positions. Hired clerk of court on 9/9/17 (pos #04350), hired grant coordinator on 10/10/17 (pos #10228), and hired administrative specialist on 9/25/17 (pos #03724).	NA	220,593	d. See base	Recommende d. See base budget above, 51a.
3. Fund increase in attorney fees.	NA	91,064	-	_
4. Fund increase for rental of equipment (copiers).	NA	33,604	d. See base	Recommende d. See base budget above, 51b.
5. Grant match for potential new grants.	NA	20,000	-	_
6. BOC added calendar clerk, judicial assistant, tribunal technician, and two law clerks.	NA	-	-	254,142
Total Operating Enhancements	-	624,316	-	254,142
Capital Enhancements	FY17 Bdgt	FY18 Req	FY18 Rec	FY18 App
1. No capital enhancements requested.	NA	-		-
Total Capital Enhancements	-	-	-	-
Total Budget	7,303,973	7,762,096	7,391,977	7,646,119
Compensation Adjustment Estimate	NA	NA	67,611	82,476

Final Budget 7,303,973 7,762,096 7,459,588 7,728,595

Juvenile Services (03400) Juvenile Services (208) FY18 Budget Process

Common Objects	FY16 Act	FY17 Bdgt	FY18 Req	FY18 App	Change	Change
52 - Purch Srvcs/Contracts	33,279	92,332	91,593	91,593	(739)	-0.8%
61 - Other Financing Uses	1,747	2,000	10,000	10,000	8,000	400.0%
Total	35,026	94,332	101,593	101,593	7,261	7.7%

Cost Centers	FY16 Act	FY17 Bdgt	FY18 Req	FY18 App	Change	Change
Juvenile Services (03425)	35,026	94,332	101,593	101,593	7,261	7.7%
Total	35,026	94,332	101,593	101,593	7,261	7.7%

Position History	FT Positions
Pos Filled as of 12/31/2016	-
Pos Funded as of MY17	-
Pos Req to be Funded FY18	-
	_
Funded Position Recommend	FT Positions
No positions	NA
FY16 Final Expenditures	35,026
FY17 Projected Expenditures	36,823
FY18 Approved Budget	101.593

Notes: Juvenile Services Fund accounts for funds received under a 1990 Georgia law which allows supervisor fees (O.C.G.A 15-11-37) to be charged for certain probation services.

Juvenile Services (03400) Juvenile Services (208) FY18 Budget Process

Dana Dudant	EV4.7.D.d+	EV4.0. D = =:	EV/4.0. D	EV4.0. A
Base Budget	FY17 Bdgt	FY18 Req	FY18 Rec	FY18 App
52 - Purchased / Contracts. Projected increase in	00.000	04 500	04 500	04 500
revenue for 2018.	92,332	91,593	91,593	91,593
61 - Other Financing Uses.	2,000	10,000	10,000	10,000
Changes to Base Budget	94,332	101,593	101,593	101,593
	·	·	·	·
Operating Enhancements	FY17 Bdgt	FY18 Req	FY18 Rec	FY18 App
1. NA	NA	-	-	-
Total Operating Enhancements	-	-	-	-
Capital Enhancements	FY17 Bdgt	FY18 Req	FY18 Rec	FY18 App
1. NA	NA	-	-	-
Total Capital Enhancements	-	-	-	-
Total Budget	94,332	101,593	101,593	101,593

Law (00300) General Fund (100) FY18 Budget Process

Common Objects	FY16 Act	FY17 Bdgt	FY18 Req	FY18 App	Change	Change
51 - Personal Services and Emp	3,232,477	3,625,335	3,721,524	3,776,700	151,365	4.2%
52 - Purchased / Contracted Se	1,089,906	1,167,337	1,065,629	1,265,629	98,292	8.4%
53 - Supplies	83,974	85,558	92,077	92,077	6,519	7.6%
54 - Capital Outlays	5,272	7,750	46,750	46,750	39,000	503.2%
61 - Other Financing Uses	-	-	1,200,000	-	-	#DIV/0!
Total	4,411,629	4,885,980	6,125,980	5,181,156	295,176	6.0%

Cost Centers	FY16 Act	FY17 Bdgt	FY18 Req	FY18 App	Change	Change
Law Department (00310)	3,432,950	3,758,945	3,798,945	4,054,121	295,176	7.9%
Infrastructure Support (00311)	978,679	1,127,035	2,327,035	1,127,035	-	0.0%
Total	4,411,629	4,885,980	6,125,980	5,181,156	295,176	6.0%

Position History	FT Positions
Pos Filled as of 12/31/2016	26
Pos Funded as of MY17	30
Pos Req to be Funded FY18	30
Funded Position Recommend	FT Positions
Positions Filled as of 9/1.	30
Other (None)	-
Recommended Funded Pos.	30
FY16 Final Expenditures	4,411,629
FY17 Projected Expenditures	4,560,143
FY18 Approved Budget	5,181,156

Notes: Tentative plans are to combine the two cost centers for Law into one at midyear. General Fund administrative charges will still cover Infrastructure's use of the Law department.

Law (00300) General Fund (100) FY18 Budget Process

Base Budget	FY17 Bdgt	FY18 Req	FY18 Rec	FY18 App
51 - Personal Services. Base salary budget funds 30				
positions; 30 funded at MY17. Salaries inc \$100K from	3,625,335	3,721,524	3,721,524	3,721,524
\$2.6M to \$2.7M. [Rec: As requested.]				
52 - Purchased / Contracts.	1,167,337	1,065,629	1,065,629	1,065,629
53 - Supplies.	85,558	92,077	92,077	92,077
54 - Capital Outlays.	7,750	6,750	6,750	6,750
Changes to Base Budget	4,885,980	4,885,980	4,885,980	4,885,980
				_
Operating Enhancements	FY17 Bdgt	FY18 Req	FY18 Rec	FY18 App
1. Web-based case management software.	NA	NA	40,000	40,000
2. Contracted real estate services to examine county properties. Offset by projected increase in revenue of \$200,000. Any additional funding to go towards fund balance. [Note: Not requested by Law department and	NA	NA	200,000	200,000
may be moved under Budget via amendment.]				
	-	-	240,000	240,000
Total Operating Enhancements	-	-	240,000	240,000
	- FY17 Bdgt	- FY18 Req	240,000 FY18 Rec	240,000 FY18 App
Total Operating Enhancements	FY17 Bdgt	- FY18 Req 1,200,000		FY18 App Paid for by Watershed
Total Operating Enhancements  Capital Enhancements  1. Outside counsel for Watershed Management consent			FY18 Rec Paid for by Watershed Management' s consent decree. Fund operating	FY18 App Paid for by Watershed Management' s consent
Total Operating Enhancements  Capital Enhancements  1. Outside counsel for Watershed Management consent decree.  2. Web-based case management software.	NA	1,200,000 40,000	FY18 Rec Paid for by Watershed Management' s consent decree. Fund operating enhancement	FY18 App Paid for by Watershed Management' s consent decree. Fund operating enhancement
Total Operating Enhancements  Capital Enhancements  1. Outside counsel for Watershed Management consent decree.	NA	1,200,000	FY18 Rec Paid for by Watershed Management' s consent decree. Fund operating enhancement	FY18 App Paid for by Watershed Management' s consent decree. Fund operating enhancement
Total Operating Enhancements  Capital Enhancements  1. Outside counsel for Watershed Management consent decree.  2. Web-based case management software.	NA	1,200,000 40,000	FY18 Rec Paid for by Watershed Management' s consent decree. Fund operating enhancement	FY18 App Paid for by Watershed Management' s consent decree. Fund operating enhancement
Total Operating Enhancements  Capital Enhancements  1. Outside counsel for Watershed Management consent decree.  2. Web-based case management software.  Total Capital Enhancements	NA NA	1,200,000 40,000 1,240,000	FY18 Rec Paid for by Watershed Management' s consent decree. Fund operating enhancement #1	FY18 App Paid for by Watershed Management' s consent decree. Fund operating enhancement #1

Library (06800) General Fund (100) FY18 Budget Process

Common Objects	FY16 Act	FY17 Bdgt	FY18 Req	FY18 App	Change	Change
51 - Personal Services	11,967,941	14,530,902	15,436,262	15,299,307	768,405	5.3%
52 - Purch Srvcs / Contracts	3	70,400	1,634,200	134,200	63,800	90.6%
53 - Supplies	1,156,854	756,854	2,014,386	2,014,386	1,257,532	166.2%
54 - Capital Outlays	-	-	-	-	-	#DIV/0!
55 - Interfund / Interdept	32,514	32,338	26,247	26,247	(6,091)	-18.8%
57 - Other Costs	1,836,240	1,836,240	1,921,240	1,921,240	85,000	4.6%
Total	14,993,552	17,226,734	21,032,335	19,395,380	2,168,646	12.6%

Cost Centers	FY16 Act	FY17 Bdgt	FY18 Req	FY18 App	Change	Change
Admin (06810)	3,987,903	4,281,666	6,059,574	4,932,390	650,724	15.2%
Information Svcs (06820)	4,778,629	5,877,401	6,036,348	5,865,981	(11,420)	-0.2%
Circulation (06830)	3,184,621	4,074,175	4,822,869	4,524,725	450,550	11.1%
Technical Services (06840)	1,726,346	1,394,172	2,484,920	2,484,920	1,090,748	78.2%
Automation (06850)	341,746	353,867	360,632	360,632	6,765	1.9%
Maint & Ops (06860)	974,307	1,245,453	1,267,992	1,226,732	(18,721)	-1.5%
Total	14,993,552	17,226,734	21,032,335	19,395,380	2,168,646	12.6%

Position History	FT Positions
Pos Filled as of 12/31/2016	215
Pos Funded as of MY17	230
Pos Req to be Funded FY18	251
Funded Position Recommend	FT Positions
Positions Filled as of 9/1.	234
Positions (Overfilled)	(4)
Positions (Ellenwood Library)	9
Recommended Funded Pos.	239
FY16 Final Expenditures	14,993,552
FY17 Projected Expenditures	16,834,599
FY18 Approved Budget	19,395,380

Notes: Defunded 4 positions based on FY17 funded position count. Only 230 funded at MY17. 234 filled on day position count report was run.

Funding for opening of Ellenwood Library included.

Book budget was restored to \$2 million.

Library (06800) General Fund (100) FY18 Budget Process

Base Budget	FY17 Bdgt	FY18 Req	FY18 Rec	FY18 App
51 - Personal Services. Base salary budget funds 234 positions; 230 funded at MY17. FT salaries are flat at \$9.2M, PT salaries dec by \$202K from \$560K to \$358K. Pension inc by \$444K, from \$1.3M to \$1.M.	14,530,902	14,761,408	14,761,408	14,761,408
51a - Personal Services. FY17 funded 230 positions FY18 autoloaded 234, 4 position higher than last year's count. Defund 4 positions (Calculated based on Library Tech).	-	-	(170,367)	(170,367)
52 - Purchased / Contracts. Funding for annual financial audit.	70,400	34,200	34,200	34,200
53 - Supplies. Funding for library material.	756,854	771,240	771,240	771,240
55 - Interfund / Interdept. Vehicle maintenance and overhead charge.	32,338	26,247	26,247	26,247
57 - Other Costs. Transfer covers cost such as utilities, telecommunications, general maint/equipment repairs, office/janitorial supplies, property insurance, marketing/publication, etc.	1,836,240	1,836,240	1,836,240	1,836,240
Changes to Base Budget	17,226,734	17,429,335	17,258,968	17,258,968
On anating Enhancements	FV4.7.DI+	EV4.0. D	EV4.0. D	FV4.0. A
Operating Enhancements	FY17 Bdgt	FY18 Req	FY18 Rec	FY18 App
1 Library Materials (Books & Subscriptions) [Bost This			1120 1100	11107.66
1. Library Materials (Books & Subscriptions) [Rec: This plus the base amount equals \$2M.]	NA	1,243,146	1,243,146	1,243,146
• • • • • • • • • • • • • • • • • • • •		·		
plus the base amount equals \$2M.]  2. Fund 9 positions: 1 - FTE Req Tech (#80205) @ 12-months; 7 -FTE, Library Tech (#68070) @ 12-months; 1 -	NA	1,243,146		
plus the base amount equals \$2M.]  2. Fund 9 positions: 1 - FTE Req Tech (#80205) @ 12-months; 7 -FTE, Library Tech (#68070) @ 12-months; 1 - FTE, Custodian (#99220) @ 12-months.  3. Fund 9 positions: 1-FTE Library Spec Sr (#068050); 1-FTE Librarian (#68040); 1-FTE Librarian Sr (#68030); 1-FTE Library Spec (#68060); 4-FTE Library Tech (#68070); and 1-PT Custodian @ 8-months Ellenwood location	NA NA	1,243,146 391,927	1,243,146 -	1,243,146
plus the base amount equals \$2M.]  2. Fund 9 positions: 1 - FTE Req Tech (#80205) @ 12-months; 7 -FTE, Library Tech (#68070) @ 12-months; 1 - FTE, Custodian (#99220) @ 12-months.  3. Fund 9 positions: 1-FTE Library Spec Sr (#068050); 1-FTE Librarian (#68040); 1-FTE Librarian Sr (#68030); 1-FTE Library Spec (#68060); 4-FTE Library Tech (#68070); and 1-PT Custodian @ 8-months Ellenwood location target open date June/July 2018.  4. Fund general maintenance and operation cost (utilities, telecom, office eqp) for Ellenwood location target open date June/July 2018.  5. Library Campaign to increase card membership and	NA NA	1,243,146 391,927 282,927	1,243,146 - 282,927	1,243,146
plus the base amount equals \$2M.]  2. Fund 9 positions: 1 - FTE Req Tech (#80205) @ 12-months; 7 -FTE, Library Tech (#68070) @ 12-months; 1 - FTE, Custodian (#99220) @ 12-months.  3. Fund 9 positions: 1-FTE Library Spec Sr (#068050); 1-FTE Librarian (#68040); 1-FTE Librarian Sr (#68030); 1-FTE Library Spec (#68060); 4-FTE Library Tech (#68070); and 1-PT Custodian @ 8-months Ellenwood location target open date June/July 2018.  4. Fund general maintenance and operation cost (utilities, telecom, office eqp) for Ellenwood location target open date June/July 2018.	NA NA	1,243,146 391,927 282,927	1,243,146 - 282,927 85,000	1,243,146 - - 282,927 85,000

1. Chamblee Library parking lot construction (ADA $\&$				
Safety) Dept seeking 50/50 match w/the State (only	NA	400,000	Recommende	Recommende
\$200K may be needed).			d in CIP	d in CIP
2. Inventory Control System (installation of sensor				_
gates, tag readers pads at checkout/in stations) at 23	NA	1,200,000	-	-
branches.				
Total Capital Enhancements	-	1,600,000	-	-
Total Budget	17,226,734	21,032,335	18,970,041	18,970,041
Compensation Adjustment Estimate.	NA	NA	360,470	425,339
Final Budget	17,226,734	21,032,335	19,330,511	19,395,380

Magistrate Court (04800) General Fund (100) FY18 Budget Process

Magistrate Court (04810)

**Total** 

Common Objects	FY16 Act	FY17 Bdgt	FY18 Req	FY18 App	Change	Change
51 - Personal Services	3,176,544	3,303,908	3,298,120	3,677,711	373,803	11.3%
52 - Purch Srvcs / Contracts	153,453	212,291	210,450	210,450	(1,841)	-0.9%
53 - Supplies	40,153	56,200	56,200	56,200	-	0.0%
54 - Capital Outlays	13,111	12,940	13,000	13,000	60	0.5%
55 - Interfund / Interdept	8,654	-	-	-	-	#DIV/0!
57 - Other Costs	9,033	3,000	3,000	3,000	-	0.0%
61 - Other Financing Uses	-	10,000	12,000	12,000	2,000	20.0%
Total	3,400,948	3,598,339	3,592,770	3,972,361	374,022	10.4%
	-					
Cost Centers	FY16 Act	FY17 Bdgt	FY18 Reg	FY18 App	Change	Change

3,598,339

3,598,339

3,400,948

3,400,948

Position History	FT Positions
Pos Filled as of 12/31/2016	15
Pos Funded as of MY17	15
Pos Req to be Funded FY18	17
	_
Funded Position Recommend	FT Positions
Positions Filled as of 9/1	14
Positions (In process)	1
Position Added by BOC	1
Recommended Funded Pos.	16
FY16 Final Expenditures	3,400,948
FY17 Projected Expenditures	3,567,247
FY18 Approved Budget	3,972,361

The increase is threefold: 1) Effective 9/1/17, a new procedure (internal) requires a judge to be on-call every night to issue search warrants. 2) Starting in August, a nuisance abatement calendar was added once a month. 3) Starting in October, a bench warrant calendar was added for criminal ordinance violations once a month.

3,972,361

3,972,361

3,592,770

3,592,770

374,022

374,022

10.4% 10.4%

One associate magistrate judge position (pos #04530) is showing as a full-time position but it is a part-time position. It is not showing in the count to the left.

3/1/2018 219 Magistrate Court (04800) General Fund (100) FY18 Budget Process

Doco Dudgot	FV17 Ddat	FV10 Dog	FV10 Doc	FV10 App
Base Budget	FY17 Bdgt	FY18 Req	FY18 Rec	FY18 App
51 - Personal Services. Base salary budget funds 15 positions; 15 funded at MY17. [Rec: Retain at 15.]	3,303,908	3,175,218	3,175,218	3,175,218
51a - Fund court clerk position (pos #06756), hired 10/9.	NA	NA	76,784	76,784
51b - Adjust to include county pension obligations for part-time judges. Budget system does not autoload that amount.	NA	NA	344,383	344,383
51c. Fund existing supplement for court support supervisor.	NA	NA	1,530	1,530
52 - Purchased / Contracts. \$38K for professional services for interpreters for limited English proficiency parties and witnesses. \$70K for maintenance & repairs for five courtrooms.	212,291	210,450	210,450	210,450
53 - Supplies.	56,200	56,200	56,200	56,200
54 - Capital Outlays.	12,940	13,000	13,000	13,000
55 - Interfund / Interdept.	3,000	3,000	3,000	3,000
61 - Other Financing Uses.	10,000	12,000	12,000	12,000
Changes to Base Budget	3,598,339	3,469,868	3,892,565	3,892,565
Operating Enhancements	FY17 Bdgt	FY18 Req	FY18 Rec	FY18 App
1. Fund existing supplement for court support supervisor.	NA	1,530	See base budget above, 51c.	See base budget above, 51c.
2. Funded court clerk position (pos #06756), hired 10/9.	NA	76,784	See base budget above, 51a.	See base budget above, 51a.
3. Fund Pre-trial Investigator I (new position).	NA	41,255	-	-
4. Fund salary adjustment for two senior staff in Pre- Trial Services.	NA	3,333	-	-
5. BOC added one law clerk position.	NA	-		65,000
Total Operating Enhancements	-	122,902	-	65,000
Capital Enhancements	FY17 Bdgt	FY18 Req	FY18 Rec	FY18 App
1. NA	NA	-	-	<u>-</u>
Total Capital Enhancements	-	-	-	-
Total Budget	3,598,339	3,592,770	3,892,565	3,957,565

NA

3,598,339

NA

3,592,770

14,796

3,972,361

18,948

3,911,513

3/1/2018 220

Compensation Adjustment Estimate

Final Budget

Medical Examiner (04300) General Fund (100) FY18 Budget Process

**Position History** 

Common Objects	FY16 Act	FY17 Bdgt	FY18 Req	FY18 App	Change	Change
51 - Personal Services	1,217,659	1,302,902	1,374,965	1,389,427	86,525	6.6%
52 - Purch Srvcs / Contracts	983,306	949,415	1,318,015	1,318,015	368,600	38.8%
53 - Supplies	132,929	133,916	133,916	133,916	-	0.0%
54 - Capital Outlays	17,902	48,300	48,300	48,300	-	0.0%
55 - Interfund / Interdept	88,920	113,241	122,767	122,767	9,526	8.4%
Total	2,440,716	2,547,774	2,997,963	3,012,425	464,651	18.2%

Cost Centers	FY16 Act	FY17 Bdgt	FY18 Req	FY18 App	Change	Change
Medical Examiner (04310)	2,440,716	2,547,774	2,997,963	3,012,425	464,651	18.2%
Total	2,440,716	2,547,774	2,997,963	3,012,425	464,651	18.2%

**FT Positions** 

Pos Filled as of 12/31/2016	12
Pos Funded as of MY17	16
Pos Req to be Funded FY18	16
	_
Funded Position Recommend	FT Positions
Positions Filled as of 9/1	15
Positions (In process)	1
Recommended Funded Pos.	16
FY16 Final Expenditures	2,440,716
FY17 Projected Expenditures	2,454,864
FY18 Approved Budget	3,012,425

Notes: \$400,000 of increase is contractual with the medical examiner.

Medical Examiner (04300) General Fund (100) FY18 Budget Process

Base Budget	FY17 Bdgt	FY18 Req	FY18 Rec	FY18 App
51 - Personal Services. Base salary budget funds 15 positions; 16 funded at MY17. [Rec: Retain at 15.]	1,302,902	1,258,917	1,258,917	1,258,917
51a - Fund chief investigator position (pos #05004), vacant at time of salary projections.	NA	NA	116,048	116,048
52 - Purchased / Contracts. \$800k for medical examiner contract. Decrease in professional services for lab analysis that will be absorbed in enhancement 2 (\$41K).	949,415	918,015	918,015	918,015
53 - Supplies.	133,916	133,916	133,916	133,916
54 - Capital Outlays.	48,300	48,300	48,300	48,300
55 - Interfund / Interdept.	113,241	122,767	122,767	122,767
Changes to Base Budget	2,547,774	2,481,915	2,597,963	2,597,963
Operating Enhancements	FY17 Bdgt	FY18 Req	FY18 Rec	FY18 App
1. Fund chief investigator position (pos #05004), vacant at time of salary projections.	NA	116,048	d. See base	Recommende d. See base budget above, 51a.
2. Increase in medical examiner's contract. \$1.2M for medical examiner contract (scheduled for BOC decision on November 9, 2017, Agenda Item #2017-1091). Scope of services increased in contract to include 3.5 doctors needed on staff, 3 technicians needed in lab, and personnel needed for transport.	NA	400,000	400,000	400,000
Total Operating Enhancements	-	516,048	400,000	400,000
Capital Enhancements  1. NA  Total Capital Enhancements	FY17 Bdgt NA -	FY18 Req - -	FY18 Rec - -	FY18 App - -
Total Budget	2 5/17 77/	2,997,963	2,997,963	2 007 062
Compensation Adjustment Estimate	2,547,774 NA	2,997,903 NA	16,580	2,997,963 14,462
Final Budget	2,547,774	2,997,963	3,014,543	3,012,425
i iliai buuget	2,347,774	2,337,303	3,014,343	3,012,423

Non-Departmental (09100) Designated Fund (271) FY18 Budget Process

Common Objects	FY16 Act	FY17 Bdgt	FY18 Req	FY18 App	Change	Change
51 - Personal Services	15,000	15,002	15,002	15,002	-	0.0%
55 - Interfund / Interdept	6,067,332	4,510,034	4,553,645	4,553,645	43,611	1.0%
57 - Other Costs	150,000	150,000	150,000	150,000	-	0.0%
61 - Other Financing Uses	4,724,894	5,840,387	-	-	(5,840,387)	-100.0%
70 - Retirement Services	113,861	233,795	65,813	65,813	(167,982)	-71.9%
Total	11,071,087	10,749,218	4,784,460	4,784,460	(5,964,758)	-55.5%

Cost Centers	FY16 Act	FY17 Bdgt	FY18 Req	FY18 App	Change	Change
Designated Services (09120)	11,071,087	10,749,218	4,784,460	4,784,460	(5,964,758)	-55.5%
Total	11,071,087	10,749,218	4,784,460	4,784,460	(5,964,758)	-55.5%

Position History	FT Positions
Pos Filled as of 12/31/2016	-
Pos Funded as of MY17	-
Pos Filled as of 9/31/2017	-
Pos Req to be Funded FY18	-
	_
Funded Position Recommend	FT Positions
Funded Position Recommend No positions.	FT Positions -
	FT Positions -
	FT Positions - 11,071,087
No positions.	-

Starting in FY18, Contributions to Capital / Projects will be its own department. Most of these projects in this fund will be SPLOST eligible.

Non-Departmental (09100) Designated Fund (271) FY18 Budget Process

Budget	FY17 Bdgt	FY18 Req	FY18 Rec	FY18 App
A. General Fund Administrative Charge	4,259,161	4,259,161	4,259,161	4,259,161
B. Retirement Benefits	233,795	65,813	65,813	65,813
C. Stormwater Fees	150,000	-	150,000	150,000
D. Non-Immunity Judgements	124,385	124,385	124,385	124,385
E. Risk Management Charges	126,488	170,099	170,099	170,099
F. Unemployment Compensation	15,002	15,002	15,002	15,002
		Now in	Now in	Now in
G. Capital Contributions.	5,840,387	separate	separate	separate
		department.	department.	department.
Budget	10,749,218	4,634,460	4,784,460	4,784,460

Non-Departmental (09100) Fire Fund (270) FY18 Budget Process

Common Objects	FY16 Act	FY17 Bdgt	FY18 Req	FY18 App	Change	Change
51 - Personal Services	27,228	27,223	27,223	27,223	-	0.0%
55 - Interfund / Interdept	5,222,052	5,046,912	5,115,477	5,115,477	68,565	1.4%
57 - Other Costs	12,000	12,000	-	12,000	-	0.0%
61 - Other Financing Uses	382,774	260,275	-	-	(260,275)	-100.0%
70 - Retirement Services	137,094	137,094	137,094	137,094	-	0.0%
Total	5,781,148	5,483,504	5,279,794	5,291,794	(191,710)	-3.5%

Cost Centers	FY16 Act	FY17 Bdgt	FY18 Req	FY18 App	Change	Change
Designated Services (09120)	5,781,148	5,483,504	5,279,794	5,291,794	(191,710)	-3.5%
Total	5,781,148	5,483,504	5,279,794	5,291,794	(191,710)	-3.5%

Position History	FT Positions
Pos Filled as of 12/31/2016	-
Pos Funded as of MY17	-
Pos Filled as of 9/30/2017	-
Pos Req to be Funded FY18	-
	_
Funded Position Recommend	FT Positions
Funded Position Recommend No positions.	FT Positions -
	FT Positions -
	FT Positions - 5,781,148
No positions.	-

Starting in FY18, Contributions for Capital and/or Projects will be handled in the Contributions debt for clarity. They were under Other Financing in FY17.

Non-Departmental (09100)
Fire Fund (270)
FY18 Budget Process

Budget	FY17 Bdgt	FY18 Req	FY18 Rec	FY18 App
A. General Fund Administrative Charge	4,639,429	4,639,429	4,639,429	4,639,429
B. Non-Immunity Judgements	225,711	225,711	225,711	225,711
D. Risk Management Charges	181,772	250,337	250,337	250,337
C. Retirement Benefits	137,094	137,094	137,094	137,094
E. Unemployment Compensation	27,223	27,223	27,223	27,223
F. Stormwater Fees	12,000	-	12,000	12,000
		Now in	Now in	Now in
G. Capital Contributions.	260,275	separate	separate	separate
		department.	department.	department.
Budget	5,483,504	5,279,794	5,291,794	5,291,794

## Non-Departmental (09100) General Fund (100) FY18 Budget Process

Common Objects	FY16 Act	FY17 Bdgt	FY18 Req	FY18 App	Change	Change
51 - Personal Services	415,467	117,067	117,067	117,067	-	0.0%
52 - Purchased / Contracts	433,859	1,250,000	1,250,000	1,250,000	-	0.0%
53 - Supplies	354,744	-	-	-	-	#DIV/0!
55 - Interfund / Interdept	1,275,492	1,699,064	1,982,127	1,982,127	283,063	16.7%
57 - Other Costs	994,997	938,400	838,400	838,400	(100,000)	-10.7%
58 - Debt Service	180,400	-	-	-	-	#DIV/0!
61 - Other Financing Uses	17,549,117	14,376,306	-	658,058	(13,718,248)	-95.4%
70 - Retirement Services	472,765	456,498	472,765	472,765	16,267	3.6%
Total	21,676,841	18,837,335	4,660,359	5,318,417	(13,518,918)	-71.8%

Cost Centers	FY16 Act	FY17 Bdgt	FY18 Req	FY18 App	Change	Change
General (09110)	21,676,361	18,837,335	4,660,359	5,318,417	(13,518,918)	-71.8%
Parks Bonds Admin (09112)	480	-	-	-	-	#DIV/0!
Total	21,676,841	18,837,335	4,660,359	5,318,417	(13,518,918)	-71.8%

Position History	FT Positions
Pos Filled as of 12/31/2016	-
Pos Funded as of MY17	-
Pos Req to be Funded FY18	-
	_
Funded Position Recommend	FT Positions
No positions.	-
FY16 Final Expenditures	21,676,841
FY17 Projected Expenditures	18,837,335
FY18 Approved Budget	5,318,417

Starting with FY18, contributions to capital and/or projects will be in a separate department for transparency. Also, before FY17, some debt payments were made out of this department. Starting in that year, they were made out of General Fund / Debt.

Non-Departmental (09100) General Fund (100) FY18 Budget Process

Budget	FY17 Bdgt	FY18 Req	FY18 Rec	FY18 App
		Now in	Now in	Now in
A. Capital Contributions.	11,247,721	separate	separate	separate
		department.	department.	department.
B. Risk Management Charges	728,436	1,011,499	1,011,499	1,011,499
C. Non-Immunity Judgement	970,628	970,628	970,628	970,628
D. Federal/State/Local Representation	750,000	750,000	750,000	750,000
E. Atlanta Regional Commission	718,400	718,400	718,400	718,400
F. Property Taxes on Liened Property	500,000	500,000	500,000	500,000
G. Early Retirement	456,498	472,765	472,765	472,765
H. Contingency	-	-	358,058	358,058
I. DeKalb Works	250,000	-	300,000	300,000
J. Stormwater Fees	120,000	120,000	120,000	120,000
K. Unemployment Compensation	117,067	117,067	117,067	117,067
L. Gas South/DeKalb Alliance	100,000	-	-	-
M. Transfer to Grady	2,481,837	-	-	-
N. MARTA Stops	396,748	-	-	-
Budget	18,837,335	4,660,359	5,318,417	5,318,417

Non-Departmental (09100)
Police Fund (274)
FY18 Budget Process

Common Objects	FY16 Act	FY17 Bdgt	FY18 Req	FY18 App	Change	Change
51 - Personal Services	-	51,665	51,665	51,665	-	0.0%
55 - Interfund / Interdept	8,651,304	9,421,877	9,518,074	9,518,074	96,197	1.0%
61 - Other Financing Uses	-	600,000	-	-	(600,000)	-100.0%
70 - Retirement Services	-	119,934	167,982	167,982	48,048	40.1%
Total	8,651,304	10,193,476	9,737,721	9,737,721	(455,755)	-4.5%

Cost Centers	FY16 Act	FY17 Bdgt	FY18 Req	FY18 App	Change	Change
Police Services (09140)	8,651,304	10,193,476	9,737,721	9,737,721	(455,755)	-4.5%
Total	8,651,304	10,193,476	9,737,721	9,737,721	(455,755)	-4.5%

Position History	FT Positions
Pos Filled as of 12/31/2016	-
Pos Funded as of MY17	-
Pos Filled as of 9/30/2017	-
Pos Req to be Funded FY18	-
Funded Position Recommend	FT Positions
Funded Position Recommend No positions.	FT Positions -
	FT Positions -
	FT Positions - 8,651,304
No positions.	-

Starting in FY18, Contributions for Capital and/or Projects will be handled in the Contributions debt for clarity. They were under Other Financing in FY17.

Non-Departmental (09100)
Police Fund (274)
FY18 Budget Process

Budget	FY17 Bdgt	FY18 Req	FY18 Rec	FY18 App
A. General Fund Administrative Charge	8,622,380	8,622,380	8,622,380	8,622,380
B. Unemployment Compensation	51,665	51,665	51,665	51,665
C. Non-Immunity Judgements	428,363	428,363	428,363	428,363
D. Risk Management Charges	371,134	467,331	467,331	467,331
E. Retirement Benefits	119,934	167,982	167,982	167,982
		Now in	Now in	Now in
F. Capital Contributions.	600,000	separate	separate	separate
		department.	department.	department.
Budget	10,193,476	9,737,721	9,737,721	9,737,721

Non-Departmental (09100) Unincorporated Fund (271) FY18 Budget Process

Common Objects	FY16 Act	FY17 Bdgt	FY18 Req	FY18 App	Change	Change
51 - Personal Services	4,716	4,720	4,720	4,720	-	0.0%
55 - Interfund / Interdept	1,723,620	1,652,314	1,663,728	1,663,728	11,414	0.7%
57 - Other Costs	1,527,711	-	-	-	-	#DIV/0!
61 - Other Financing Uses	913,577	370,266	-	-	(370,266)	-100.0%
70 - Retirement Services	17,379	17,379	17,379	17,379	-	0.0%
Total	4,187,003	2,044,679	1,685,827	1,685,827	(358,852)	-17.6%

Cost Centers	FY16 Act	FY17 Bdgt	FY18 Req	FY18 App	Change	Change
Designated Services (09120)	4,187,003	2,044,679	1,685,827	1,685,827	(358,852)	-17.6%
Total	4,187,003	2,044,679	1,685,827	1,685,827	(358,852)	-17.6%

Position History	FT Positions
Pos Filled as of 12/31/2016	-
Pos Funded as of MY17	-
Pos Req to be Funded FY18	-
Funded Position Recommend	FT Positions
No positions.	
FY16 Final Expenditures	4,187,003
FY17 Projected Expenditures	2,044,679
FY18 Approved Budget	1,685,827
Pos Req to be Funded FY18  Funded Position Recommend No positions.  FY16 Final Expenditures FY17 Projected Expenditures	4,187,003 2,044,679

Contributions to Capital / Projects moved to its own department starting in FY18.

Non-Departmental (09100)
Unincorporated Fund (271)
FY18 Budget Process

Budget	FY17 Bdgt	FY18 Req	FY18 Rec	FY18 App
A. General Fund Administrative Charge	1,583,812	1,583,812	1,583,812	1,583,812
B. Non-Immunity Judgements	43,466	39,132	39,132	39,132
C. Retirement Benefits	17,379	17,379	17,379	17,379
D. Risk Management Charges	25,036	40,784	40,784	40,784
E. Unemployment Compensation	4,720	4,720	4,720	4,720
		Now in	Now in	Now in
F. Capital Contributions.	370,266	separate	separate	separate
		department.	department.	department.
Budget	2,044,679	1,685,827	1,685,827	1,685,827

Parks & Recreation (06100) Designated Fund (271) FY18 Budget Process

Common Objects	FY16 Act	FY17 Bdgt	FY18 Req	FY18 App	Change	Change
51 - Personal Services	8,208,897	7,765,169	9,615,629	8,612,328	847,159	10.9%
52 - Purch Srvcs / Contracts	1,671,012	2,304,137	42,939,425	2,130,484	(173,653)	-7.5%
53 - Supplies	761,765	550,264	600,264	581,264	31,000	5.6%
54 - Capital Outlays	9,252	-	8,360	5,000	5,000	#DIV/0!
55 - Interfund / Interdept	1,347,974	1,232,354	1,381,834	1,381,834	149,480	12.1%
57 - Other Costs	225,000	375,000	225,000	225,000	(150,000)	-40.0%
Total	12,223,899	12,226,924	54,770,512	12,935,910	708,986	5.8%

Cost Centers	FY16 Act	FY17 Bdgt	FY18 Req	FY18 App	Change	Change
Administration (06101)	1,272,858	1,357,235	1,751,807	1,809,295	452,060	33.3%
Special Populations (06102)	9,372	12,754	42,895	42,895	30,141	236.3%
Summer Programs (06103)	282,262	492,781	151,897	151,897	(340,884)	-69.2%
Rec Div Admin (06104)	437,257	462,008	355,556	355,556	(106,452)	-23.0%
Recreation Centers (06105)	2,582,719	2,022,004	2,477,282	2,507,282	485,278	24.0%
Mystery Valley Golf (06110)	986	-	-	-	-	#DIV/0!
Sugar Creek Golf (06111)	4,111	-	1,519,084	10,000	10,000	#DIV/0!
Planning & Dev (06113)	455,201	439,110	37,920,372	645,372	206,262	47.0%
Aquatics (06114)	453,574	441,060	441,060	441,060	-	0.0%
Division Admin (06115)	1,205,821	1,505,339	3,139,044	814,187	(691,152)	-45.9%
District I Serv Center (06116)	1,160,724	1,300,989	1,450,856	1,450,856	149,867	11.5%
District II Serv Center (06117)	1,129,312	1,030,929	2,015,314	1,519,666	488,737	47.4%
District III Serv Center (06118)	1,686,821	1,729,089	2,245,595	1,928,094	199,005	11.5%
Support Services (06119)	30,763	34,590	34,733	34,733	143	0.4%
Horticulture & Forest (06120)	19,050	26,713	24,180	24,180	(2,533)	-9.5%
Planning & Dev (06121)	10,908	8,529	15,353	15,353	6,824	80.0%
Natural Res Mgmt (06126)	188,685	160,682	109,173	109,173	(51,509)	-32.1%
Mrk & Promotions (06128)	249,868	222,950	215,969	215,969	(6,981)	-3.1%
Cultural Affairs (06130)	413,455	343,048	261,071	261,071	(81,977)	-23.9%
Youth Athletics (06132)	266,076	383,289	327,764	327,764	(55,525)	-14.5%
Little Horse Cr Farm (06136)	364,077	253,825	271,507	271,507	17,682	7.0%
Total	12,223,899	12,226,924	54,770,512	12,935,910	708,986	5.8%

Position History	FT Positions
Pos Filled as of 12/31/2016	101
Pos Funded as of MY17	109
Pos Req to be Funded FY18	129
Funded Position Recommend	FT Positions
Positions Filled as of 9/1.	102

Positions (In process)

Recommended Funded Pos.

Notes: Transfer \$225K from rental motor vehicle tax to Art Station, Inc., Callanwolde Fine Arts Center, and Spruill Center for donations (\$75K each).

Transfer \$261,071 from rental motor vehicle tax to Porter Sanford Art Center for operating expenses.

Staffing brought back to FY17 levels.

3/1/2018 233

7

109

FY16 Final Expenditures	12,223,899
FY17 Projected Expenditures	12,247,623
FY18 Approved Budget	12,935,910

Parks & Recreation (06100)
Designated Fund (271)
FY18 Budget Process

Base Budget	FY17 Bdgt	FY18 Req	FY18 Rec	FY18 App
51 - Personal Services. Base number based on 102		·		·
filled positions. MY17 based on 109.	7,765,169	8,060,718	8,060,718	8,060,718
51a - Fund arts center manager (pos #00749), recreation center supervisor (pos #02189), athletics program coordinator (pos #02644), and heavy equipment operator (pos #02835), 8 months funding. See enhancement 1.	NA	NA	258,053	258,053
51b - Fund two parks maintenance supervisors (\$116,435), ten grounds maintenance workers (\$373,294), and two equipment operators (116,435) to mow parks weekly. [Rec: parks maintenance supervisor (pos #02640) and two grounds maintenance workers (pos #02220 & 02227), 8 months funding.	NA	NA	132,876	132,876
52 - Purchased / Contracts. \$192K for lifeguard services contract, \$1.1M for grounds maintenance (restored grounds maintenance to 2017 level), and \$91K officiating services for track.	2,304,137	1,973,108	2,302,193	2,302,193
53 - Supplies. Primarily park operating supplies.	550,264	581,264	581,264	581,264
54 - Capital Outlays.	-	5,000	5,000	5,000
55 - Interfund / Interdept. All related to vehicle charges.	1,232,354	1,381,834	1,381,834	1,381,834
57 - Other Costs. \$75K each to Arts Center, Inc., Callanwolde Fine Arts Center, and Spruill Center. [Rec: Covered now by excess Rental Car Tax.]	375,000	225,000	225,000	225,000
Changes to Base Budget	12,226,924	12,226,924	12,946,937	12,946,937
Operating Enhancements	FY17 Bdgt	FY18 Req	FY18 Rec	FY18 App
1. Fund art center manager (\$98,143), athletics program coordinator (\$67,768), administrative specialist (\$60,999), two recreation center supervisors (\$67,260), heavy equipment operator (\$58,512), and parks ranger/naturalist (\$58,564) to maintain current operations, 8 months funding.	NA	411,246	d arts center mgr, recreation ctr supv, athletic prog coord & heavy equip oper. See base	supv, athletic prog coord & heavy equip

2. Fund two parks maintenance supervisors (\$116,435), ten grounds maintenance workers (\$373,294), and two equipment operators (116,435) to mow parks weekly. [Rec: parks maintenance supervisor (pos #02640) and two grounds maintenance workers (pos #02220 & 02227), 8 months funding.	NA	618,164	Recommende d a parks maintenance supervisor and two grounds maintenance workers. See base budget above, 51b.	Recommende d a parks maintenance supervisor and two grounds maintenance workers. See base budget above, 51b.
2a. Tree removal (\$46,127), uniforms (\$7,000), and tool/small equipment (\$3,360). [Rec: Tree removal.]	NA	56,487	46,127	46,127
3. Increase funds for Park Pride. Department has entered into contract.	NA	14,800	14,800	14,800
4. Repair and renovate Sugar Creek Golf Center.	NA	1,509,084	-	-
5. Re-landscape Maloof grounds (\$167,364) and repair park trails (\$25,000). [Rec: Landscape for Maloof grounds.] Parks trails are SPLOST eligible.	NA	192,364	167,364	167,364
6. Fund health benefits for part-time employees.	NA	220,000	-	-
7. Fund carpenter (\$51,857), two electricians (\$103,714), plumber (\$45,496), arts center production specialist (\$58,217), and event coordinator (\$58,217) positions to address immediate needs for repairs, events, and production services, 8 months funding.	NA	317,501	-	-
8. Fund landscape maintenance: irrigation & fertilization (\$500,000), landscape maintenance (\$823,943), pond maintenance & fence repair (\$430,000), landscape restoration & recreation center beautification (\$200,000) because sites have been added to contract, to hire certified contractors, to provide full service maintenance, and prepare for unforeseen emergencies.	NA	1,953,942	9 below. Current level maintained with funding moved to	See Enhancement 9 below. Current level maintained with funding moved to Facilities. See 9 below.
9. Move \$700,000 of \$1.1M funding from Parks to Facilities for grounds maintenance.	NA	NA	(700,000)	(700,000)
10. Fund enhancement of after school programs to include four vans, Wi-Fi, computers, warming kitchens, and snacks for 10 recreation centers.	NA	NA	250,000	250,000
11. BOC added funds for wellness programs.	NA	NA	-	50,000
Total Operating Enhancements	-	5,293,588	(221,709)	(171,709)
Capital Enhancements	FY17 Bdgt	FY18 Req	FY18 Rec	FY18 App

1. Various repairs, renovations and improvement for parks.	NA	37,250,000	To be reviewed with	To be reviewed with
parks:			SPLOST.	SPLOST.
Total Capital Enhancements	-	37,250,000	-	-
Total Budget	12,226,924	54,770,512	12,725,228	12,775,228
Compensation Adjustment Estimate	NA	NA	126,248	160,682
Final Budget	12,226,924	54,770,512	12,851,476	12,935,910

Planning & Sustainability (05100) Development Fund (201) FY18 Budget Process

Common Objects	FY16 Act	FY17 Bdgt	FY18 Req	FY18 App	Change	Change
51 - Personal Services and Emp	2,977,458	4,135,129	4,139,272	4,194,310	59,181	1.4%
52 - Purchased / Contracted Se	751,099	1,226,899	1,080,353	1,080,353	(146,546)	-11.9%
53 - Supplies	34,598	164,274	164,501	164,501	227	0.1%
54 - Capital Outlays	-	41,309	51,309	51,309	10,000	24.2%
55 - Interfund / Interdepartme	1,626,678	1,514,505	1,508,995	1,508,995	(5,510)	-0.4%
61 - Other Financing Uses	1,894,633	247,490	247,490	247,490	-	0.0%
70 - Retirement Services	10,884	18,839	10,884	10,884	(7,955)	-42.2%
Total	7,295,350	7,348,445	7,202,804	7,257,842	(90,603)	-1.2%

Cost Centers	FY16 Act	FY17 Bdgt	FY18 Req	FY18 App	Change	Change
Development Administration (	4,246,673	3,198,529	3,119,952	3,174,990	(23,539)	-0.7%
Land Development (05130)	669,192	794,303	1,002,052	1,002,052	207,749	26.2%
Structural Inspections (05140)	1,140,360	1,529,288	1,425,322	1,425,322	(103,966)	-6.8%
Permits & Zoning (05150)	926,943	1,251,844	1,229,598	1,229,598	(22,246)	-1.8%
Env Plans Review / Inspections	311,839	574,481	425,880	425,880	(148,601)	-25.9%
Total	7,295,008	7,348,445	7,202,804	7,257,842	(90,603)	-1.2%

Position History	FT Positions
Pos Filled as of 12/31/2016	44
Pos Funded as of MY17	53
Pos Req to be Funded FY18	54
	_
Funded Position Recommend	FT Positions
Positions Filled as of 9/1.	46
In process - Dep Dir	1
In process - Eng Dev Off	2
Other (See next page.)	5
Recommended Funded Pos.	54
FY16 Final Expenditures	7,295,350
FY17 Projected Expenditures	5,895,236
FY18 Approved Budget	7,257,842

3/1/2018 238 Planning & Sustainability (05100)
Development Fund (201)
FY18 Budget Process

Base Budget	FY17 Bdgt	FY18 Req	FY18 Rec	FY18 App
51 - Personal Services. Base salary budget funds 46		•		
positions; 53 positions funded at MY17. Salaries dec	/ 12E 120	3,594,402	3,594,402	2 504 402
\$323K from \$4.1M to \$3.6M. Benefits dec from \$195K	4,135,129	3,354,402	3,354,402	3,594,402
\$1.32M to \$1.13M.				
52 - Purchased / Contracts. Includes \$350K in other				
professional services, \$115K in rental of equipment,	1,226,899	1,077,353	1,077,353	1,077,353
\$102K for wireless telephone service, and \$122K for	1,220,000	1,077,333	1,077,333	1,077,555
training & conferences.				
53 - Supplies. Includes \$101K in operating supplies.	164,274	164,351	164,351	164,351
54 - Capital Outlays. Includes \$41K in computer	41,309	41,309	41,309	41,309
equipment.	71,505	71,303	71,303	<del></del>
55 - Interfund / Interdept. Most (\$1.3M) of this is	1,514,505	1,508,995	1,508,995	1,508,995
General Fund Administrative Charge.				
61 - Other Financing Uses.	247,490	247,490	247,490	247,490
70 - Retirement Services.	18,839	10,884	10,884	10,884
Changes to Base Budget	7,348,445	6,644,784	6,644,784	6,644,784
Operating Enhancements	FY17 Bdgt	FY18 Req	FY18 Rec	FY18 App
1A. Fund Staff Engineer, Sr. (Pos #15623) to serve as	1117 Bugt	1 110 Ney	I I TO VEC	LITO App
Floodplain Coordinator for eight months in Land	NA	63,108	63,108	63,108
Development (cost center 05130).		23,103	03,100	33,100
·				
1B. Fund double-filled Building Inspector, Sr. (Pos #				
07011) in Structural Inspections (cost center 5140)	NA	60,560	60,560	60,560
while incumbent employee is on medical leave. Ten			•	
months of funding requested.				
1C. Fund Deputy Director (Pos # 15580) currently in the				
hiring process in Development Administration (cost	NA	149,115	149,115	149,115
center 05110). Twelve months of funding requested.	INC	177,113	177,113	170,110
1D. Create and fund a 2-year time-limited position for				
an Administrative Specialist in Permits & Zoning (cost	NA	40,711	40,711	40,711
center 05150). Eight months of funding requested.		,	,	,
2A. Fund one Engineer Review Officer (Pos # 15495) in a 2-year time-limited position for eight months in cost				
center 05130; Fund one Engineer Review Officer, Sr.	NA	146,441	146,441	146,441
(Pos # 00655) for 12 months in Land Development (cost	INA	140,441	140,441	140,441
center 05130).				
Center 03130j.				

2B. Create and fund a Customer Service Administrator position to act as a Communications Outreach Coordinator in Development Administration (cost center 05110). Eight months of funding requested.	NA	62,457	62,457	62,457
3. Create and fund a 2-year time-limited position for a Permit Tech in Land Development (cost center 05130). Eight months of funding requested.	NA	35,628	35,628	35,628
Total Operating Enhancements	-	558,020	558,020	558,020
				_
Capital Enhancements	FY17 Bdgt	FY18 Req	FY18 Rec	FY18 App
1. Hansen/Project Dox Year 4 of 5. Added by Analyst (\$314,379)	NA	-	Recommende d in CIP	Recommende d in CIP
Total Capital Enhancements	-	-	-	-
Total Budget	7,348,445	7,202,804	7,202,804	7,202,804
Compensation Adjustment Estimate	NA	NA	39,421	55,038
Final Budget	7,348,445	7,202,804	7,242,225	7,257,842
1. Hansen/Project Dox Year 4 of 5. Added by Analyst (\$314,379)  Total Capital Enhancements  Total Budget Compensation Adjustment Estimate	NA - 7,348,445 NA	7,202,804 NA	Recommende d in CIP - 7,202,804 39,421	Recommende d in CII - 7,202,804 55,038

Planning & Sustainability (05100) General Fund (100) FY18 Budget Process

Common Objects	FY16 Act	FY17 Bdgt	FY18 Req	FY18 App	Change	Change
51 - Personal Services	1,501,339	1,644,063	1,581,950	1,516,566	(127,497)	-7.8%
52 - Purchased / Contracts	101,069	106,320	149,783	472,783	366,463	344.7%
53 - Supplies	13,113	17,109	10,536	10,536	(6,573)	-38.4%
54 - Capital Outlays		4,000	6,000	4,000	-	0.0%
55 - Interfund / Interdept	3,594	5,518	25,404	9,925	4,407	79.9%
Total	1,619,115	1,777,010	1,773,673	2,013,810	236,800	13.3%

Cost Centers	FY16 Act	FY17 Bdgt	FY18 Req	FY18 App	Change	Change
Development Admin (05110)	978	-	800	-	-	#DIV/0!
Planning Admin (05115)	1,012,929	1,141,354	1,012,228	1,364,663	223,309	19.6%
Structural Inspections (05140)	-	-	13,811	-	-	#DIV/0!
Code Compliance (05145)	1,426	-	-	-	-	#DIV/0!
Env Plans Review/Insp (05160)	-	-	800	-	-	#DIV/0!
Long Range Planning (05170)	603,782	635,656	745,834	649,147	13,491	2.1%
Zoning Analysis (05180)	-	-	200	-	-	#DIV/0!
Total	1,619,115	1,777,010	1,773,673	2,013,810	236,800	13.3%

FT Positions
14
15
15
_
FT Positions
14
14
1,619,115
1,671,541
2,013,810

Notes: Some vehicles have not been updated to the correct cost center during FY17. Therefore, they autoloaded into this budget in defunct cost centers. It has been corrected in the recommendation.

Planning & Sustainability (05100) General Fund (100) FY18 Budget Process

Base Budget	FY17 Bdgt	FY18 Req	FY18 Rec	FY18 App
51 - Personal Services. Base salary budget funds 14	1,644,063	1,499,263	1,499,263	1,499,263
positions; 15 funded at MY17.	1,044,005	1,433,203	1,433,203	
52 - Purchased / Contracts. Includes \$65K for other				
professional services and \$11K for training &	106,320	97,783	97,783	97,783
conferences.				
53 - Supplies. Operating supplies dec from \$15K to \$9K.	17,109	10,536	10,536	10,536
54 - Capital Outlays. Includes \$1,500 for computer	4.000	4.000	4.000	4.000
equipment and \$2,500 for computer software.	4,000	4,000	4,000	4,000
55 - Interfund / Interdept. [Rec: Removed \$16K in	5,518	25,404	9,793	9,793
vehicle charges misapplied to General Fund.]	3,318	23,404	9,793	9,793
Changes to Base Budget	1,777,010	1,636,986	1,621,375	1,621,375
Operating Enhancements	FY17 Bdgt	FY18 Req	FY18 Rec	FY18 App
1. Professional services. \$30K in LCI matching funds,				
\$10K for Kensington Overlay District design standards	NA	40,000	40,000	40,000
and 3-D modeling illustration.				
2. Training & conference expenses.	NA	12,000	-	
3. Fund and reclassify Administrative Support Manager				
(Pos # 00555) as a Community Outreach Coordinator.	NA	84,687	_	_
Position was vacated in 6/17. Request is to fill position		0.,007		
at lower salary.				
4. ARC Transit Study.	NA	NA	-	250,000
5. Incorporation Study.	NA	NA	-	85,000
Total Operating Enhancements	-	136,687	40,000	375,000
Capital Enhancements	FY17 Bdgt	FY18 Req	FY18 Rec	FY18 App
1. NA	NA			
Total Capital Enhancements	-	-	-	-
Total Budget	1,777,010	1,773,673	1,661,375	1,996,375
Compensation Adjustment Estimate	NA	NA	13,060	17,435
Final Budget	1,777,010	1,773,673	1,674,435	2,013,810

Planning & Sustainability (05100) Unincorporated Fund (272) FY18 Budget Process

Common Objects	FY16 Act	FY17 Bdgt	FY18 Req	FY18 Rec	Change	Change
51 - Personal Services	4,104,592	1,449,490	1,371,257	1,388,619	(60,871)	-4.2%
52 - Purchased / Contracts	245,428	187,663	216,157	216,157	28,494	15.2%
53 - Supplies	105,903	35,853	33,926	33,926	(1,927)	-5.4%
54 - Capital Outlays	1,824	3,000	3,000	3,000	-	0.0%
55 - Interfund / Interdept	309,525	85,701	61,848	62,048	(23,653)	-27.6%
61 - Other Financing Uses	54,494	-	-	-	-	#DIV/0!
Total	4,821,766	1,761,707	1,686,188	1,703,750	(57,957)	-3.3%

Cost Centers	FY16 Act	FY17 Bdgt	FY18 Req	FY18 Rec	Change	Change
Code Compliance (05145)	3,292,971	-	39,688	57,050	57,050	#DIV/0!
Zoning Analysis (05180)	960,656	1,058,610	1,063,960	1,064,160	5,550	0.5%
Business Licenses (05181)	568,139	703,097	582,540	582,540	(120,557)	-17.1%
Total	4,821,766	1,761,707	1,686,188	1,703,750	(57,957)	-3.3%

FT Positions
63
19
17
FT Positions
16
1
17
4,821,766
1,563,625
1,703,750

Notes: Code Compliance was part of this department in FY16. Starting in FY17, it was placed in Beautification.

Planning & Sustainability (05100) Unincorporated Fund (272) FY18 Budget Process

Base Budget	FY17 Bdgt	FY18 Req	FY18 Rec	FY18 App
51 - Personal Services. Base salary budget funds 16 positions; 19 funded at MY17.	1,449,490	1,324,126	1,324,126	1,324,126
52 - Purchased / Contracts. Includes \$50K in temporary personnel services, \$27K in board member services, and \$23K in other professional services.	187,663	193,157	193,157	193,157
53 - Supplies. Includes \$33K in operating supplies.	35,853	33,926	33,926	33,926
54 - Capital Outlays.	3,000	3,000	3,000	3,000
55 - Interfund / Interdept. [Rec: Added \$200 in vehicle charges misapplied to Planning's General Fund budget.]	85,701	61,848	62,048	62,048
61 - Other Financing Uses.	54,494	-	-	_
Changes to Base Budget	1,816,201	1,616,057	1,616,257	1,616,257
Operating Enhancements	FY17 Bdgt	FY18 Req	FY18 Rec	FY18 App
1A. Zoning code update contract.	NA	20,000	20,000	20,000
1B. Business license staff training. Training from the Carl Vinson Institute of Government for six employees on new policies and processes being implemented.	NA	3,000	3,000	3,000
2. Accountant Sr. position. Reclassify and fund Accounting Tech Sr. position (Pos # 00083) as an Accountant Sr. position to handle business and alcohol license taxes, penalties and interest associated with delinquent accounts. Eight months of funding requested.	NA	47,131	47,131	47,131
Total Operating Enhancements	-	70,131	70,131	70,131
Capital Enhancements	FY17 Bdgt	FY18 Req	FY18 Rec	FY18 App
1. Hansen/Project Dox Year 4 of 5. Added by Analyst (\$328,814)	NA	-	Recommende d in CIP	Recommende d in CIP
Total Capital Enhancements	-	-	-	-
·				
Total Budget	1,816,201	1,686,188	1,686,388	1,686,388
Compensation Adjustment Estimate	NA	NA	13,010	17,362
Final Budget	1,816,201	1,686,188	1,699,398	1,703,750

Police (04600) General Fund (100) FY18 Budget Process

Common Objects	FY16 Act	FY17 Bdgt	FY18 Req	FY18 App	Change	Change
51 - Personal Services	1,785,117	1,893,831	1,700,781	1,698,716	(195,115)	-10.3%
52 - Purchased / Contracts	1,844,625	5,283,305	5,684,575	5,684,575	401,270	7.6%
53 - Supplies	179,788	1,050,580	653,378	653,378	(397,202)	-37.8%
54 - Capital Outlays		7,200	800	800	(6,400)	-88.9%
55 - Interfund / Interdept	186,683	212,364	198,088	198,088	(14,276)	-6.7%
Total	3,996,214	8,447,280	8,237,622	8,235,557	(211,723)	-2.5%

Cost Centers	FY16 Act	FY17 Bdgt	FY18 Req	FY18 App	Change Chan
Pub Safe Dir Office (04601)	306,549	350,395	-	-	(350,395) -100.
Admin Services (04602)	2,824,754	3,421,737	3,619,317	3,617,252	195,515 5.79
Communications (04604)	674,873	4,418,203	4,321,516	4,321,516	(96,687) -2.29
Firing Range (04609)	145,368	239,094	290,367	290,367	51,273 21.4
Animal Control (04616)	43,716	13,074	6,422	6,422	(6,652) -50.9
Interfund Supt - Gen (04641)		4,777	-	-	(4,777) -100.
Assistant Director (04660)	(156)		-	-	- #DIV,
Telecommunications (04603)	1,109		-	-	- #DIV,
Total	3,996,214	8,447,280	8,237,622	8,235,557	(211,723) -2.5

Position History	FT Positions
Pos Filled as of 12/31/2016	22
Pos Funded as of MY17	24
Pos Req to be Funded FY18	22
Funded Position Recommend	FT Positions
Positions Filled as of 9/1.	22
Positions (In process)	1
Positions (Transfer to Police Fu	(1)
Recommended Funded Pos.	22
FY16 Final Expenditures	3,996,214
FY17 Projected Expenditures	7,729,966
FY18 Approved Budget	8.235.557

FY18 Approved Budget 8,235,557

3/1/2018 245 Police (04600) General Fund (100) FY18 Budget Process

Base Budget	FY17 Bdgt	FY18 Req	FY18 Rec	FY18 App
51 - Personal Services. Base salary budget funds 22 positions; 24 funded at MY17. [Rec: Minor adjustments to pension match and workers compensation.]	1,893,831	1,706,620	1,759,456	1,759,456
51a - Move Administrative Coordinator to Police Fund.	NA	NA	(85,946)	(85,946)
52 - Purchased / Contracts. Includes \$4.5M in maintenance & repair services mostly related to county radio maintenance contract. [Rec: As requested with certifications from Enhancement 5 below included.]	5,283,305	5,683,411	5,684,575	5,684,575
53 - Supplies. Tools & small equipment decreased by \$374K. [Rec: As requested.]	1,050,580	653,378	653,378	653,378
54 - Capital Outlays. [Rec: As requested.]	7,200	800	800	800
55 - Interfund / Interdept. [Rec: As requested.]	212,364	198,088	198,088	198,088
Changes to Base Budget	8,447,280	8,242,297	8,210,351	8,210,351
Operating Enhancements	FY17 Bdgt	FY18 Req	FY18 Rec	FY18 App
Move Administrative Coordinator to Police Fund. [Rec: Minor adjustment to workers compensation.]	NA	(85,696)		Recommende d in base. See above.
2. Fund one custodian position (Pos # 001104) currently in hiring process in Administration. [Rec: as requested.]	NA	41,260		Recommende d in base. See above.
3. Pay adjustment for civilian employees in cost center 04602. To provide a 3% raise for civilian employees based on a 2017 pay study. [Not recommended at this time.]	NA	27,271	-	-
4. Increase Custodial Supervisor position (Pos # 03010) from grade 7 to grade 14. [Rec: As requested.]	NA	11,326		Recommende d in base. See above.
5. Memberships and certifications for payroll personnel. [Rec: Moved to 52 in base above.]	NA	1,164		Recommende d in base. See above.
Total Operating Enhancements	-	(4,675)	-	<u>-</u>
Capital Enhancements 1. None	FY17 Bdgt NA	FY18 Req -	FY18 Rec	FY18 App -

Total Capital Enhancements	-	-	-	-
Total Budget	8,447,280	8,237,622	8,210,351	8,210,351
Compensation Adjustment Estimate	NA	NA	17,202	25,206
Final Budget	8,447,280	8,237,622	8,227,553	8,235,557

Police (04600)
Police Fund (274)
FY18 Budget Process

Common Objects	FY16 Act	FY17 Bdgt	FY18 Req	FY18 App	Change	Change
51 - Personal Services	68,099,069	75,146,515	78,629,509	73,116,204	(2,030,311)	-2.7%
52 - Purchased / Contracts	3,091,869	2,488,950	2,168,575	2,553,481	64,531	2.6%
53 - Supplies	2,237,906	3,450,218	3,569,446	2,008,795	(1,441,423)	-41.8%
54 - Capital Outlays	10,109	14,000	246,000	150,000	136,000	971.4%
55 - Interfund / Interdept	13,623,131	14,436,327	13,768,338	13,968,648	(467,679)	-3.2%
57 - Other Costs	119,934	-	-	-	-	#DIV/0!
61 - Other Financing Uses	1,921,132	2,084,956	2,350,485	1,585,320	(499,636)	-24.0%
Total	89,103,150	97,620,966	100,732,353	93,382,448	(4,238,518)	-4.3%

Cost Centers	FY16 Act	FY17 Bdgt	FY18 Req	FY18 App	Change	Change
Records (04655)	1,374,969	1,747,187	1,995,572	1,753,860	6,673	0.4%
Assistant Director (04660)	2,393,568	1,785,136	4,434,500	3,367,430	1,582,294	88.6%
Service Support (04661)	2,906,315	2,611,390	2,745,587	1,365,702	(1,245,688)	-47.7%
Internal Affairs (04662)	754,915	1,003,801	845,656	803,939	(199,862)	-19.9%
Criminal Invest Div (04663)	10,590,103	12,203,402	11,277,512	10,314,158	(1,889,244)	-15.5%
Special Opr Unit (04664)	9,987,706	10,788,303	10,867,978	10,341,687	(446,616)	-4.1%
Training (04665)	3,511,767	3,363,251	4,860,112	4,861,364	1,498,113	44.5%
Uniform Division (04667)	48,468,179	53,856,966	55,224,090	51,720,754	(2,136,212)	-4.0%
Precincts (04668)	82,784	125,643	94,250	94,250	(31,393)	-25.0%
Intelligence / Permits (04669)	1,162,898	1,286,454	1,133,403	1,120,225	(166,229)	-12.9%
Recruiting & Bcgrd (04676)	744,229	877,455	802,815	1,278,903	401,448	45.8%
Homeland Security (04677)	835,457	959,941	844,347	842,922	(117,019)	-12.2%
Intel-Led Policing (04679)	1,819,870	1,990,986	1,860,754	1,839,270	(151,716)	-7.6%
Crime Scene (04681)	1,233,865	1,447,149	1,207,092	1,139,299	(307,850)	-21.3%
Interfund Support (04693)	3,236,526	3,573,902	2,538,685	2,538,685	(1,035,217)	-29.0%
Total	89,103,150	97,620,966	100,732,353	93,382,448	(4,238,518)	-4.3%

Position History	FT Positions
Pos Filled as of 12/31/2016	836
Pos Funded as of MY17	934
Pos Filled as of 9/30/2017	813
Pos Req to be Funded FY18	890

Funded Position Recommend	FT Positions
Positions Filled as of 9/1.	812
(In Hiring / Non- Sworn)	9
(In Hiring / Sworn)	19
Recommended Funded Pos.	840
Projected Attrition (FTE)	(6)
(Sworn for Grant) Reserved	96
Net Positions Recommended	930

Police funding was created this year with an emphasis on fillable positions and compliance with a DOJ grant requiring 840 sworn funded positions.

To arrive at 840 sworn funded positions: 720 are in the base, 5 additional in the General Fund; 96 added in for 10 months for the DOJ grant; and 19 in hiring process.

Salary savings taken at Midyear 2017 of \$8,826,416 restored.

FY16 Final Expenditures	89,103,150
FY17 Projected Expenditures	90,420,900
FY18 Approved Budget	93,382,448

Police (04600)
Police Fund (274)
FY18 Budget Process

Base Budget	FY17 Bdgt	FY18 Req	FY18 Rec	FY18 App
51 - Personal Services. Base salary budget funds 812 (727 sworn) positions; 934 funded at MY17. \$3.7M of overtime built into base. [Rec: \$1,645,000 of leave payouts reduced and to be handled at midyear.]	75,146,515	71,479,393	69,834,393	69,834,393
51a - Attrition. Estimated true up cost of loss of one filled non-sworn position per month at \$39,747 per position. Equal to 6 FTE.	NA	NA	(304,483)	(304,483)
51b - In process positions. Fund 28 positions (19 sworn/9 non-sworn) currently in hiring process. See enhancements 2A 2E. below for details.	NA	NA	1,915,234	1,915,234
51c - Moved Administrative Coordinator from General Fund.	NA	NA	87,464	87,464
52 - Purchased / Contracts. Req include \$623K of maint & repair; \$330K of cell phones; \$200K of helicopter insurance. [Rec: Maint & repair reduced to \$250K due to SPLOST.]	2,488,950	2,026,775	1,653,481	1,653,481
53 - Supplies. Req inc \$2.4M of tools; \$526K of operating supplies, \$499K of uniforms. [Rec: Tools reduced to \$900K based on trend data.]	3,450,218	3,545,665	2,008,795	2,008,795
54 - Capital Outlays.	14,000	150,000	150,000	150,000
55 - Interfund / Interdept.	14,436,327	13,768,338	13,968,648	13,968,648
61 - Other Financing Uses.	2,084,956	1,585,320	1,585,320	1,585,320
Changes to Base Budget	97,620,966	92,555,491	90,898,852	90,898,852
Operating Enhancements	FY17 Bdgt	FY18 Req	FY18 Rec	FY18 App
1. Funding for 50 vacant police officer positions for ten months. The Police Department anticipates conducting four police academies with approximately 30 recruits each in 2018. Funding for these positions would allow immediate hiring of candidates rather than delayed hiring until filled positions are vacated. [Rec: Funding reserved in fund balance to fill up to 96 positions.]	NA	2,565,070	\$4,924,937 reserved in fund balance to hire 96 additional officers.	\$4,924,937 reserved in fund balance to hire 96 additional officers.
2A. Fund five non-sworn positions currently in hiring process in Records (04655). (Two Records Tech Sr (Pos # 01292, 06049); Two Records Tech (Pos # 01298, 01330); Investigative Aid (Pos # 07894) listed as vacant in center 4667 needs to be in 4655.)	NA	257,055	Rec in Base 51b.	Rec in Base 51b.

2B. Fund fifteen position currently in hiring process in Uniform Division (04667): 12 sworn / 3 non-sworn: ( Police Captain Pos # 00901, Police Officer Master Pos # 11152, Public Education Specialist Pos # 01274 and Property & Evidence Tech Pos #15624. For promotions: Captain (Pos# 01259, 01260, 05662), Lieutenant (Pos # 00919, 00920, 01206, 01208, 01211, 01216) and Major (Pos # 01266)).	NA	1,142,338	Rec in Base 51b.	Rec in Base 51b.
2C. Fund one non-sworn position currently in hiring process in Internal Affairs (04662). (Investigative Aide Pos # 01318)	NA	51,411	Rec in Base 51b.	Rec in Base 51b.
2d. Fund six sworn positions currently in the hiring process in Training (04665). (Police Recruit Pos # 00845, 00867, 05859, 01077, 05181, 08467)	NA	369,371	Rec in Base 51b.	Rec in Base 51b.
2E. Fund one promotional position currently in process in Criminal Investigation Division (04663). (Police Captain (Pos # 01250))	NA	95,059	Rec in Base 51b.	Rec in Base 51b.
3. Implement phase II of pay equity study.	NA	2,080,811	-	-
4. Pay adjustment impact to overtime.	NA	363,147	363,147	363,147
5A. Pay adjustment for civilian employees in Records (04655). To provide a 3% raise for civilian employees based on a 2017 pay study.	NA	35,212	-	-
5B. Pay adjustment for civilian employees in Assistant Director (04660). To provide a 3% raise for civilian employees based on a 2017 pay study.	NA	6,708	-	-
5C. Pay adjustment for civilian employees in Internal Affairs (04662). To provide a 3% raise for civilian employees based on a 2017 pay study.	NA	1,717	-	-
5D. Pay adjustment for civilian employees in Criminal Investigation Division (04663). To provide a 3% raise for civilian employees based on a 2017 pay study.	NA	15,974	-	-
5E. Pay adjustment for civilian employees in Special Operations (04664). To provide a 3% raise for civilian employees based on a 2017 pay study.	NA	7,810	-	-
5F. Pay adjustment for civilian employees in Training (04665). To provide a 3% raise for civilian employees based on a 2017 pay study.	NA	3,748	-	-
5G. Pay adjustment for civilian employees in Uniform Division (04667). To provide a 3% raise for civilian employees based on a 2017 pay study.	NA	41,140	-	-

5H. Pay adjustment for civilian employees in Intelligence/Permits (04669). To provide a 3% raise for civilian employees based on a 2017 pay study.	NA	1,178	-	-
51. Pay adjustment for civilian employees in Recruiting & Background (04676). To provide a 3% raise for civilian employees based on a 2017 pay study.	NA	2,912	-	-
5J. Pay adjustment for civilian employees in Homeland Security (04677). To provide a 3% raise for civilian employees based on a 2017 pay study.	NA	1,425	-	-
5K. Pay adjustment for civilian employees in Crime Scene (04681). To provide a 3% raise for civilian employees based on a 2017 pay study.	NA	19,082	-	-
5L. Pay adjustment for civilian employees in Intelligence Led Policing (04679). To provide a 3% raise for civilian employees based on a 2017 pay study.	NA	1,484	-	-
6. Move administrative coordinator from General Fund to Office of the Chief.	NA	87,464	Rec in base 51c.	Rec in base 51c.
7. Promotional testing.	NA	120,000	Use base operational funding.	Use base operational funding.
8. Out of state recruitment drive.	NA	21,000	Use base operational funding.	Use base operational funding.
9. Long distance ammunition for S.W.A.T. Team.	NA	1,800	Use base operational funding.	Use base operational funding.
10. Infrared chemical lights for S.W.A.T. Team.	NA	80	Use base operational funding.	Use base operational funding.
11. Camera supplies for crime scene photography.	NA	6,616	Use base operational funding.	Use base operational funding.
12. Equipment for Crime Scene Investigation computers.	NA	5,920	Use base operational funding.	Use base operational funding.
15. Replacement laptops (40) for the Training Section.	NA	96,000	-	-
16. Revolver blank cartridges for K9 program training and certification.	NA	225	Use base operational funding.	Use base operational funding.
17. Sound meter device calibration.	NA	400	Use base operational funding.	Use base operational funding.

18. Dry-erase boards for Special Operations.	NA	7,200	Use base operational	Use base operational
zorzy, crase zoaras ist opesia. Operations.		7,200	funding.	funding.
			Use base	Use base
19. New helmets to replace expired helmets.	NA	1,540	operational	operational
			funding.	funding.
			Use base	Use base
20. Pawn office area carpet cleaning.	NA	800	operational	operational
			funding.	funding.
21. Enhanced recruiting efforts.	NA	NA	500,000	500,000
22. Crime prevention programming. Funding to implement evidence-based crime reduction programs.	NA	NA	250,000	250,000
23. Mental health and peer support training.	NA	NA	150,000	150,000
Total Operating Enhancements	-	7,411,697	1,263,147	1,263,147
7				
Capital Enhancements	FY17 Bdgt	FY18 Req	FY18 Rec	FY18 App
Scanner - microfilm and microfiche workstation.	NA	180,000	-	-
2. Renovation of Criminal Investigation Division			To be	To be
workstations.	NA	235,165	reviewed	reviewed
			with SPLOST.	with SPLOST.
3. Ballistic identification acquisition station.	NA	350,000	-	-
Total Capital Enhancements	-	765,165	-	-
Total Budget	97,620,966	100,732,353	92,161,999	92,161,999
Compensation Adjustment Estimate	NA	NA	254,689	1,220,449
Final Budget	97,620,966	100,732,353	92,416,688	93,382,448

Probate Court (04100) General Fund (100) FY18 Budget Process

Common Objects	FY16 Act	FY17 Bdgt	FY18 Req	FY18 App	Change	Change
51 - Personal Services	1,532,038	1,746,164	1,996,556	1,876,241	130,077	7.4%
52 - Purch Srvcs / Contracts	121,044	154,028	193,378	182,288	28,260	18.3%
53 - Supplies	31,241	32,450	33,000	33,000	550	1.7%
54 - Capital Outlays	-	19,000	19,000	19,000	-	0.0%
57 - Other Costs	796	1,000	1,000	1,000	-	0.0%
Total	1,685,119	1,952,642	2,242,934	2,111,529	158,887	8.1%

Cost Centers	FY16 Act	FY17 Bdgt	FY18 Req	FY18 App	Change	Change
Probate Court (04110)	1,685,119	1,952,642	2,242,934	2,111,529	158,887	8.1%
Total	1,685,119	1,952,642	2,242,934	2,111,529	158,887	8.1%

Position History	FT Positions
Pos Filled as of 12/31/2016	22
Pos Funded as of MY17	25
Pos Req to be Funded FY18	27
	_
Funded Position Recommend	FT Positions
Positions Filled as of 9/1.	24
Refill Associate Judge	1
Recommended Funded Pos.	25
FY16 Final Expenditures	1,685,119
FY17 Projected Expenditures	1,841,317
FY18 Approved Budget	2,111,529

Notes: Personal services increased due to Associate Judge (pos #05792) position being vacant for 2017. Department will fill the position in 2018.

Probate Court (04100) General Fund (100) FY18 Budget Process

Base Budget	FY17 Bdgt	FY18 Req	FY18 Rec	FY18 App
51 - Personal Services. Base salary budget funds 24 positions; 25 funded at MY17. [Rec: Retain at 24.]	1,746,164	1,726,142	1,726,142	1,726,142
51a - Fund associate judge position (pos #05792). See Enhancement 2 below.	NA	NA	133,839	133,839
52 - Purchased / Contracts. \$49K for temporary services. Decreased legal services from \$55K to \$43K (2017 base level) and miscellaneous from \$5K to \$3k (2017 base level). Added \$3K for microfilm machine lease agreement.	154,028	172,335	161,245	161,245
53 - Supplies.	32,450	33,000	33,000	33,000
54 - Capital Outlays.	19,000	19,000	19,000	19,000
57 - Other Costs.	1,000	1,000	1,000	1,000
Changes to Base Budget	1,952,642	1,951,477	2,074,226	2,074,226
Operating Enhancements	FY17 Bdgt	FY18 Req	FY18 Rec	FY18 App
Fund associate judge position (pos #05792). Was vacant at time of base salary budget run.	NA	133,839	d. See base	Recommende d. See base budget above 51a.
2. Fund new probate court administrator position.	NA	95,994	-	-
3. Fund new deputy clerk III position.	NA	37,813	-	-
4. Fund promotion from deputy clerk III to court support supervisor.	NA	2,768	-	-
5. Install card key access only on seven doors.	NA	21,043	21,043	21,043
Total Operating Enhancements	-	291,457	21,043	21,043
Capital Enhancements	FY17 Bdgt	FY18 Req	FY18 Rec	FY18 App
1. NA	NA	-	-	-
Total Capital Enhancements	-	-	-	-
Total Budget	1,952,642	2,242,934	2,095,269	2,095,269
Compensation Adjustment Estimate	NA	NA	17,126	16,260
Final Budget	1,952,642	2,242,934	2,112,395	2,111,529

Property Appraisal (02700) General Fund (100) FY18 Budget Process

Common Objects	FY16 Act	FY17 Bdgt	FY18 Req	FY18 App	Change	Change
51 - Personal Services	4,407,275	4,783,283	4,846,565	4,837,084	53,801	1.1%
52 - Purch Srvcs / Contracts	463,532	689,998	720,169	640,169	(49,829)	-7.2%
53 - Supplies	85,739	93,250	71,000	71,000	(22,250)	-23.9%
55 - Interfund / Interdept	43,075	77,629	105,719	105,719	28,090	36.2%
Total	4,999,621	5,644,160	5,743,453	5,653,972	9,812	0.2%

Cost Centers	FY16 Act	FY17 Bdgt	FY18 Req	FY18 App	Change	Change
Prop Apprl & Asst (02710)	4,999,621	5,644,160	5,743,453	5,653,972	9,812	0.2%
Total	4,999,621	5,644,160	5,743,453	5,653,972	9,812	0.2%

Position History	FT Positions
Pos Filled as of 12/31/2016	62
Pos Funded as of MY17	66
Pos Req to be Funded FY18	70
	_
Funded Position Recommend	FT Positions
Positions Filled as of 9/1.	63
Refill 3 Vacant Positions	3
Recommended Funded Pos.	66
FY16 Final Expenditures	4,999,621
FY17 Projected Expenditures	5,263,263
FY18 Approved Budget	5,653,972

Notes: \$100,000 of the increase is for an audit of cell tower equipment valuation. It will be offset by an expected increase in revenue of the same amount.

Property Appraisal (02700) General Fund (100) FY18 Budget Process

Base Budget	FY17 Bdgt	FY18 Req	FY18 Rec	FY18 App
51 - Personal Services. Base salary budget funds 63 positions; 66 funded at MY17. Salaries decreased from \$3.MK to \$3.1M. Benefits decreased from \$1.6M to \$1.4M. [Rec: As requested.]	4,783,283	4,570,781	4,570,781	4,570,781
51a - Appraiser II (1 position). Approved in the Midyear 2017 budget but not filled as of 9/1/2017. CAMA Modeler (1 position), Appraisal Quality Control Specialist (1 position).	-	127,860	191,791	191,791
52 - Purchased / Contracts. Board Member Services remained the same from 2017 to 2018. Other Professional Services decreased from \$325K to \$155K because 2017 funding was also requested as a 2017 CIP for the Phase III Imagery Project. [Rec: As requested.]	689,998	540,169	540,169	540,169
53 - Supplies. Operating Supplies decreased from \$68K to \$45K. [Rec: As requested.]	93,250	71,000	71,000	71,000
55 - Interfund / Interdept. Vehicle Maintenance Charge increased from \$10K to \$17K. Vehicle Insurance Charge increased from \$13K to \$29K due to 5 driving incidents in the most recent evaluation period. [Rec: As requested.]	77,629	105,719	105,719	105,719
Changes to Base Budget	5,644,160	5,415,529	5,479,460	5,479,460
Operating Enhancements	FY17 Bdgt	FY18 Req	FY18 Rec	FY18 App
<ol> <li>Appraiser (4 new positions). Parcel count and appraiser ratio requires additional appraisers as recommended by policy and guidelines of the International Association of Assessing Officers.</li> </ol>	NA	147,924	-	-
2. Priority 5 - Enhance Website to incorporate iasWorld Public Access module provided by Tyler Technologies into website to provide images and building improvement data. Cost to include hosting, implementation, Oracle DB license, maintenance and support.	NA	80,000	-	-
3. Audit Cell Towers. To perform audit of cell tower equipment valuations. To be offset by equivalent or more increase in revenue.	NA	100,000	100,000	100,000
Total Operating Enhancements	-	327,924	100,000	100,000
Capital Enhancements  1. NA	FY17 Bdgt NA	FY18 Req	FY18 Rec	FY18 App

Total Capital Enhancements	-	-	-	-
Total Budget	5,644,160	5,743,453	5,579,460	5,579,460
Compensation Adjustment Estimate	NA	NA	50,959	74,512
Final Budget	5,644,160	5,743,453	5,630,419	5,653,972

Public Defender (04500) General Fund (100) FY18 Budget Process

Common Objects	FY16 Act	FY17 Bdgt	FY18 Req	FY18 App	Change	Change
51 - Personal Services	8,122,802	8,435,777	9,051,095	8,595,563	159,786	1.9%
52 - Purch Srvcs / Contracts	717,085	749,703	737,835	737,835	(11,868)	-1.6%
53 - Supplies	93,162	117,437	113,891	113,891	(3,546)	-3.0%
54 - Capital Outlays	5,226	23,550	10,000	10,000	(13,550)	-57.5%
55 - Interfund / Interdept	83,761	84,468	88,293	88,293	3,825	4.5%
Total	9,022,036	9,410,935	10,001,114	9,545,582	134,647	1.4%

Cost Centers	FY16 Act	FY17 Bdgt	FY18 Req	FY18 App	Change	Change
Public Defender (04510)	9,022,036	9,410,935	10,001,114	9,545,582	134,647	1.4%
Total	9,022,036	9,410,935	10,001,114	9,545,582	134,647	1.4%

Position History	FT Positions
Pos Filled as of 12/31/2016	82
Pos Funded as of MY17	83
Pos Req to be Funded FY18	83
Funded Position Recommend	FT Positions
Positions Filled as of 9/1	83
Recommended Funded Pos.	83
FY15 Final Expenditures	8,680,538
FY16 Final Expenditures	9,022,036
FY17 Projected Expenditures	9,297,478
FY18 Approved Budget	9,545,582



Public Defender (04500) General Fund (100) FY18 Budget Process


Base Budget	FY17 Bdgt	FY18 Req	FY18 Rec	FY18 App
51 - Personal Services. Base salary budget funds 83 positions; 83 funded at MY17. [Rec: Retain at 83.]	8,435,777	8,456,184	8,456,184	8,456,184
52 - Purchased / Contracts. Lease purchase of real estate increased from \$505,233 to \$518,388.	749,703	737,835	737,835	737,835
53 - Supplies.	117,437	113,891	113,891	113,891
54 - Capital Outlays.	23,550	10,000	10,000	10,000
55 - Interfund / Interdept.	84,468	88,293	88,293	88,293
Changes to Base Budget	9,410,935	9,406,203	9,406,203	9,406,203
Operating Enhancements	FY17 Bdgt	FY18 Req	FY18 Rec	FY18 App
1. Fund salary adjustments for 45 employees - four administrative support staff, four social workers, six investigators, and 31 attorneys.	NA	586,911	-	-
2. Fund leave payout.	NA	8,000	-	-
Total Operating Enhancements	-	594,911	-	-
Capital Enhancements	FY17 Bdgt	FY18 Req	FY18 Rec	FY18 App
1. NA Total Capital Enhancements	NA -	-	-	-
Total Budget	9,410,935	10,001,114	9,406,203	9,406,203
Compensation Adjustment Estimate	NA	NA	95,380	139,379
Final Budget	9,410,935	10,001,114	9,501,583	9,545,582

## Public Works Director (05500) General Fund (100) FY18 Budget Process

Common Objects	FY16 Act	FY17 Bdgt	FY18 Req	FY18 App	Change	Change
51 - Personal Services	404,044	566,552	631,925	638,766	72,214	12.7%
52 - Purch Srvcs / Contracts	12,303	69,680	74,230	74,230	4,550	6.5%
53 - Supplies	3,187	6,500	11,650	11,650	5,150	79.2%
54 - Capital Outlays	-	3,400	1,050	1,050	(2,350)	-69.1%
55 - Interfund / Interdept	2,684	72,996	4,933	4,933	(68,063)	-93.2%
Total	422,218	719,128	723,788	730,629	11,501	1.6%

Cost Centers	FY16 Act	FY17 Bdgt	FY18 Req	FY18 App	Change	Change
PW Director Office (05510)	422,218	642,732	723,788	730,629	87,897	13.7%
Total	422,218	642,732	723,788	730,629	87,897	13.7%

Position History	FT Positions
Pos Filled as of 12/31/2016	5
Pos Funded as of MY17	6
Pos Req to be Funded FY18	6
Funded Position Recommend	FT Positions
Positions Filled as of 9/1.	5
Refill Pub Wkr Dir.	1
Recommended Funded Pos.	6
FY16 Final Expenditures	422,218
FY17 Projected Expenditures	623,903
FY18 Approved Budget	730,629



Public Works Director (05500) General Fund (100) FY18 Budget Process

Base Budget	FY17 Bdgt	FY18 Req	FY18 Rec	FY18 App
51 - Personal Services. Base salary budget funds 5 positions; 6 funded at MY17. Decrease of \$125K is based on 1 funded unfilled position. [Rec: As requested.]	566,552	440,848	440,848	440,848
51a Restore Public Works Director (See 1 Below).	NA	NA	198,777	198,777
52 - Purchased / Contracts. Request of \$50K to fund contracted services for environmental projects	69,680	66,530	66,530	66,530
53 - Supplies. Increase of \$5K for the purchase of general office supplies and subscriptions	6,500	11,650	11,650	11,650
54 - Capital Outlays. Fund the purchase of a PC	3,400	1,050	1,050	1,050
55 - Interfund / Interdept. Decrease of \$68K due to one-time purchase of a cargo van and SUV purchase.	72,996	4,933	4,933	4,933
Changes to Base Budget	719,128	525,011	723,788	723,788
Operating Enhancements	FY17 Bdgt	FY18 Req	FY18 Rec	FY18 App
<ol> <li>Restore Public Works Director position (#55000) @</li> <li>months. Request includes training and telecom cost for new hire. Expected FY17 4Q hire.</li> </ol>	NA	198,777		Recommende d in base, see 51a above.
Total Operating Enhancements	-	198,777	-	-
Capital Enhancements	FY17 Bdgt	FY18 Req	FY18 Rec	FY18 App
1. NA	NA	-	-	
Total Capital Enhancements	-	-	-	-
Total Budget	719,128	723,788	723,788	723,788
Compensation Adjustment Estimate	NA	NA	8,679	6,841
Final Budget	719,128	723,788	732,467	730,629

Purchasing (01400) General Fund (100) FY18 Budget Process

Common Objects	FY16 Act	FY17 Bdgt	FY18 Reg	FY18 App	Change	Change
51 - Personal Services	2,589,520	2,829,197	3,237,220	2,989,665	160,468	5.7%
52 - Purch Srvcs / Contracts	357,025	365,925	351,343	365,186	(739)	-0.2%
53 - Supplies	16,970	21,024	22,733	22,733	1,709	8.1%
54 - Capital Outlays	2,908	-	12,250	12,250	12,250	#DIV/0!
Total	2,966,424	3,216,146	3,623,546	3,389,834	173,688	5.4%

Cost Centers	FY16 Act	FY17 Bdgt	FY18 Req	FY18 App	Change	Change
General (01410)	881,429	913,162	1,023,036	961,527	48,365	5.3%
Central Services (01430)	25	-	-	-	-	#DIV/0!
Contracts (01440)	4,882	-	-	-	-	#DIV/0!
Contracts Compliance(01450)	130,430	272,204	360,695	290,004	17,800	6.5%
Procurement (01460)	1,949,657	2,030,780	2,239,815	2,138,303	107,523	5.3%
Total	2,966,424	3,216,146	3,623,546	3,389,834	173,688	5.4%

Position History	FT Positions
Pos Filled as of 12/31/2016	32
Pos Funded as of MY17	33
Pos Req to be Funded FY18	36
Funded Position Recommend	FT Positions
Positions Filled as of 9/1.	30
Positions (MY17 Level)	3
Recommended Funded Pos.	33
FY16 Final Expenditures	2,966,424
FY17 Projected Expenditures	3,068,322
FY18 Approved Budget	3,389,834

Notes: Fifteen positions are in Purchasing but dedicated to the Consent Decree. They do not appear in the operating budget.

Purchasing (01400) General Fund (100) FY18 Budget Process

Base Budget	FY17 Bdgt	FY18 Req	FY18 Rec	FY18 App
51 - Personal Services. Base salary budget funds 30 positions; 33 funded at MY17. [Rec: Retain at 30.]	2,829,197	2,643,407	2,643,407	2,643,407
51a - Fund procurement manager (pos #15155) and two procurement agents (pos #15161 and #15162) vacant at time salaries were run.	NA	NA	307,057	307,057
51b - Requested \$64,917 in salary adjustments.	NA	64,917	_	_
52 - Purchased / Contracts. Department decreased other professional services (\$13,843) to offset cost of a document control coordinator position. Restored \$15K in budget. \$272K for Local Small Business Enterprise certification and compliance services.	365,925	351,343	365,186	365,186
53 - Supplies.	21,024	22,733	22,733	22,733
54 - Capital Outlays.	-	12,250	12,250	12,250
Changes to Base Budget	3,216,146	3,094,650	3,350,633	3,350,633
Operating Enhancements  1. Fund new procurement agent position.	FY17 Bdgt NA	FY18 Req 70,691	FY18 Rec	FY18 App
2. Fund procurement manager (pos #15155) and three procurement agent positions (pos #s 15161, 15162, 15164) vacant at times salaries were run. [Recommended procurement manager and two procurement agent positions.]	NA	396,642	See base budget above 51a.	See base budget above 51a.
3. New document control coordinator position.	NA	61,563	-	
Total Operating Enhancements	-	528,896	-	-
Capital Enhancements  1. No capital enhancements requested.  Total Capital Enhancements	FY17 Bdgt NA -	FY18 Req - -	FY18 Rec - -	FY18 App - -
Total Budget Compensation Adjustment Estimate	3,216,146 NA	3,623,546 NA	3,350,633 35,401	3,350,633 39,201
Final Budget	3,216,146	3,623,546	3,386,034	3,389,834

Recreation (06200) Recreation Fund (207) FY18 Budget Process

Common Objects	FY16 Act	FY17 Bdgt	FY18 Req	FY18 App	Change	Change
51 - Personal Services	609,301	823,923	545,785	586,961	(236,962)	-28.8%
52 - Purch Srvcs / Contracts	13,269	41,050	266,786	266,786	225,736	549.9%
53 - Supplies	77,308	242,598	295,000	280,625	38,027	15.7%
Total	699,878	1,107,571	1,107,571	1,134,372	26,801	2.4%

Cost Centers	FY16 Act	FY17 Bdgt	FY18 Req	FY18 App	Change	Change
Therapeutic Rec Prog (06204)	432	-	31,000	31,000	31,000	#DIV/0!
Lucious Sanders Rec (06215)	-	-	31,000	31,000	31,000	#DIV/0!
Gresham Rec Ctr (06219)	-	-	31,000	31,000	31,000	#DIV/0!
N H Scott Rec Ctr (06221)	-	-	31,000	31,000	31,000	#DIV/0!
Midway Rec Ctr (06222)	-	-	31,000	31,000	31,000	#DIV/0!
Tucker Rec Ctr (06224)	1,231	-	-	-	-	#DIV/0!
Special Events (06225)	-	-	-	-	-	#DIV/0!
Brownsmill Rec Ctr (06226)	(353)	2,857	38,535	38,535	35,678	1248.8%
Playground Day Camp (06230)	672,258	970,447	741,036	767,337	(203,110)	-20.9%
Summer Swim Lessons (06234)	-	-	-	-	-	#DIV/0!
Hamilton Rec Ctr (06242)	-	-	31,000	31,000	31,000	#DIV/0!
Adult Softball (06255)	9,340	23,421	-	-	(23,421)	-100.0%
Youth Sports (06257)	16,936	110,846	111,000	111,000	154	0.1%
Briarwood Rec Ctr (06214)	34	-	-	-	-	#DIV/0!
Redan Park Rec Ctr (06217)	-	-	31,000	31,500	31,500	#DIV/0!
Total	699,878	1,107,571	1,107,571	1,134,372	26,801	2.4%

Position History	FT Positions		
Pos Filled as of 12/31/2016	-		
Pos Funded as of MY17	-		
Pos Req to be Funded FY18	-		
Funded Position Recommend	<b>Temp Positions</b>		
Positions - Temporary	As needed		
FY15 Final Expenditures	859,263		
FY16 Final Expenditures	699,878		
FY17 Projected Expenditures	821,367		
FY18 Approved Budget	1,134,372		

Notes: Approximately 300 temporary positions are filled during the summer months for various programs/activities. Ten positions are maintained for after school programs.

Recreation (06200) Recreation Fund (207) FY18 Budget Process

Base Budget	FY17 Bdgt	FY18 Req	FY18 Rec	FY18 App
51 - Personal Services. Department decreased temporary salaries.	823,923	545,785	545,785	545,785
51a - Department did not include FICA.	NA	NA	41,176	41,176
52 - Purchased / Contracts. Department increased maintenance and repairs from \$41K to \$267K.	41,050	266,786	266,786	266,786
53 - Supplies.	242,598	295,000	280,625	280,625
Changes to Base Budget	1,107,571	1,107,571	1,134,372	1,134,372
Operating Enhancements	FY17 Bdgt	FY18 Req	FY18 Rec	FY18 App
1. No operating enhancements requested.	NA	-	-	-
Total Operating Enhancements	-	-	-	-
Capital Enhancements	FY17 Bdgt	FY18 Req	FY18 Rec	FY18 App
1. No capital enhancements requested.	NA	-	-	-
Total Capital Enhancements	-	-	-	-
Total Budget	1,107,571	1,107,571	1,134,372	1,134,372

Rental Motor Vehicle (10280)
Excise Tax Fund (280)
FY18 Budget Process

Common Objects	FY16 Act	FY17 Bdgt	FY18 Req	FY18 App	Change	Change
52 - Purch Srvcs / Contracts	709,625	705,875	4,000	4,000	(701,875)	-99.4%
61 - Other Costs	0	0	1,087,000	1,087,000	1,087,000	#DIV/0!
Total	709,625	705,875	1,091,000	1,091,000	385,125	54.6%

Cost Centers	FY16 Act	FY17 Bdgt	FY18 Req	FY18 App	Change	Change
Rental Motor Vehicle Excise Ta	709,625	705,875	1,091,000	1,091,000	385,125	54.6%
Total	709,625	705,875	1,091,000	1,091,000	385,125	54.6%

Position History	FT Positions
Pos Filled as of 12/31/2016	-
Pos Funded as of MY17	-
Pos Req to be Funded FY18	-
Funded Position Recommend	FT Positions
No positions	-
FY16 Final Expenditures	709,625
FY17 Projected Expenditures	705,875
FY18 Approved Budget	1.091.000

Notes: The Development Authority of DeKalb County Revenue Bonds for the Performing Arts Center Project (Series 2006) will mature on December 1, 2017. The enabling legislation for the Excise Tax on Rental Motor Vehicles (12/12/2006) specifies the uses for the monies generated by this legislation: 1) promoting industry trade, commerce and tourism; 2) capital outlay projects including but not limited to a multipurpose entertainment venue or performing arts center; and 3) maintenance and operation expenses, security, and public safety expenses associated with 2). With the maturation of the bonds, the county wishes to subsidize the donations that are used for the maintenance and operation of the Callanwolde Fine Arts Center (\$75K), Spruill Center for the Arts (\$75K), ARTS Center (\$75K) and Porter Sanford Performing Arts Center (\$262K) by the Parks and Recreation Department. In addition to promote commerce, \$600K will be transferred to support the Economic Development department. The use of fund balance will support these expenditures. The incorporation of the City of Stonecrest will decrease the revenue generated by this tax in 2018.

Rental Motor Vehicle (10280) Excise Tax Fund (280) FY18 Budget Process

Base Budget	FY17 Bdgt	FY18 Req	FY18 Rec	FY18 App
52 - Purchased / Contracts.	90,000	-	-	-
58 - Debt Services.	11,689,200	4,000	4,000	4,000
61 - Other Financing Uses - Transfer to STD-DS (\$487,000) and General Fund (\$600,000)	-	1,087,000	1,087,000	1,087,000
Changes to Base Budget	11,779,200	1,091,000	1,091,000	1,091,000
Operating Enhancements	FY17 Bdgt	FY18 Req	FY18 Rec	FY18 App
1. NA	NA	NA	NA	NA
Total Operating Enhancements	-	-	-	-
Capital Enhancements	FY17 Bdgt	FY18 Req	FY18 Rec	FY18 App
1. NA	NA	NA	NA	NA
Total Capital Enhancements	-	-	-	-
Total Budget	11,779,200	1,091,000	1,091,000	1,091,000

Risk Management (01000) Risk Management (631) FY18 Budget Process

Common Objects	FY16 Act	FY17 Bdgt	FY18 Req	FY18 App	Change	Change
51 - Personal Services	(603,117)	1,263,501	1,343,963	1,136,981	(126,520)	-10.0%
52 - Purch Srvcs / Contracts	6,411,365	6,607,670	7,934,700	7,925,828	1,318,158	19.9%
53 - Supplies	5,334	5,000	8,000	8,000	3,000	60.0%
55 - Interfund / Interdept	1,606,318	2,500,000	2,500,000	2,500,000	-	0.0%
57 - Other Costs	249,284	300,000	300,000	300,000	-	0.0%
61 - Other Financing Uses	-	1,664,414				
71 - Payroll Liabilities	69,639,091	93,000,000	94,000,000	94,000,000	1,000,000	1.1%
Total	77,308,275	105,340,585	106,086,663	105,870,809	530,224	0.5%

Cost Centers	FY16 Act	FY17 Bdgt	FY18 Req	FY18 App	Change	Change
Unemployment Comp (01015)	249,284	300,000	300,000	300,000	-	0.0%
Group Health & Life (01020)	68,878,598	93,000,000	94,000,000	94,000,000	1,000,000	1.1%
Other (01025)	8,180,393	12,040,585	11,786,663	11,570,809	(469,776)	-3.9%
Total	77,308,275	105,340,585	106,086,663	105,870,809	530,224	0.5%

Position History	FT Positions
Pos Filled as of 12/31/2016	-
Pos Funded as of MY17	13
Pos Req to be Funded FY18	11
	_
Funded Position Recommend	FT Positions
Positions Filled as of 9/1.	10
Positions (Double-Fill/Vac)	1
Recommended Funded Pos.	11
FY16 Final Expenditures	77,308,275
FY17 Projected Expenditures	104,500,414
FY18 Approved Budget	105,870,809

## Notes:

- Until FY16, all positions that worked in the risk management function were funded in the General Fund in the Finance department. In FY17, 13 positions were transferred from the Risk Management unit (02160) in Finance in the General Fund.
- The Workers Compensation Fund and the Risk Management Fund are actually considered as one unit for purposes of public and financial reporting, but are operationally separate within the internal reporting structure and for purposes of appropriation.

Risk Management (01000) Risk Management (631) FY18 Budget Process

Base Budget	FY17 Bdgt	FY18 Req	FY18 Rec	FY18 App
51 - Personal Services. Base salary budget funds 10				
positions; 13 funded at MY17. Salaries inc from \$724K	1,263,501	1,067,093	1,067,093	1,067,093
to \$610K. Benefits inc from \$333K to \$258K. County	1,203,301	1,007,093	1,007,093	1,007,033
wellness expenses level at \$200K				
52 - Purchased / Contracts. Vehicle insurance incr from				
\$4M to \$5.3M; Other profession svcs (consulting and				
other fees) decr from \$1.2M to \$1M; Various property	6,607,670	7,934,700	7,925,828	7,925,828
insurances incr from \$1.4M to \$1.6M.				
[Rec: As requested.]				
53 - Supplies.	5,000	8,000	8,000	8,000
55 - Interfund / Interdept. Primarily associated with	2,500,000	2,500,000	2,500,000	2,500,000
litigation.  57 - Other Costs Unemployment ins. Reserves.	300,000	300,000	300,000	300,000
61 - Other Financing Uses. Transfer to the Workers	300,000	300,000	300,000	300,000
Comp Fund.	1,664,414	-	-	-
71 - Payroll Liabilities Health ins costs.	93,000,000	94,000,000	94,000,000	94,000,000
Changes to Base Budget	105,340,585	105,809,793	105,800,921	105,800,921
Operating Enhancements	FY17 Bdgt	FY18 Req	FY18 Rec	FY18 App
1. Fund 1 double-fill and move to vacant position	NA	EE 471	EE 471	EE 471
(#10573 - Benefits Specialists)	NA	55,471	55,471	55,471
			Not	Not
2. Fund 3 positions: 2 in another fund; 1 already			recommended	
funded.	NA	221,399	; see Finance	; see Finance
Tullucu.			Gen Fund	Gen Fund
			Gen Fund	Gen Fund
Total Operating Enhancements	-	276,870	55,471	55,471
Capital Enhancements	FY17 Bdgt	FY18 Req	FY18 Rec	FY18 App
1. NA	NA	-	-	
Total Capital Enhancements	-	-	-	-
Total Budget	105,340,585	106,086,663	105,856,392	105,856,392
Compensation Adjustment Estimate	NA	NA	8,872	14,417
Final Budget	105,340,585	106,086,663	105,865,264	105,870,809

FY18 Approved Budget

4:06 PM 3/1/2018 3/1/2018 270 Roads & Drainage (05700) Designated Fund (271) FY18 Budget Process

Common Objects	FY16 Act	FY17 Bdgt	FY18 Req	FY18 App	Change	Change
51 - Personal Services	8,034,641	8,996,112	11,206,113	9,246,148	250,036	2.8%
52 - Purch Srvcs / Contracts	207,247	530,727	530,727	530,727	-	0.0%
53 - Supplies	3,620,765	3,829,836	3,829,836	3,829,836	-	0.0%
54 - Capital Outlays	-	-	151,240,000	-	-	#DIV/0!
55 - Interfund / Interdept	3,043,636	3,237,482	3,394,092	3,394,092	156,610	4.8%
57 - Other Costs	-	-	4,000,000	-	-	#DIV/0!
Total	14,906,289	16,594,157	174,200,768	17,000,803	406,646	2.5%

Cost Centers	FY16 Act	FY17 Bdgt	FY18 Req	FY18 App	Change	Change
Admin (05705)	486,319	674,299	789,110	743,170	68,871	10.2%
Maintenance (05735)	1,329,725	1,455,957	1,656,398	1,569,817	113,860	7.8%
Road Maint (05740)	6,446,661	6,877,177	163,280,407	7,713,014	835,837	12.2%
Support Svc (05745)	1,636,654	1,793,737	2,225,370	1,570,880	(222,857)	-12.4%
Drainage Maint (05750)	51,931	-	-	-	-	#DIV/0!
Stormwater Maint (05755)	15,096	-	-	-	-	#DIV/0!
Traffic Oper (05760)	731,398	863,786	1,064,898	932,998	69,212	8.0%
Speed Hump (05764)	140,442	148,895	185,872	142,582	(6,313)	-4.2%
Signals (05766)	3,121,190	3,292,372	3,547,289	3,037,241	(255,131)	-7.7%
Signs & Paint (05767)	946,875	1,487,934	1,451,424	1,291,101	(196,833)	-13.2%
Total	14,906,291	16,594,157	174,200,768	17,000,803	406,646	2.5%

Position History	FT Positions
Pos Filled as of 12/31/2016	123
Pos Funded as of MY17	131
Pos Req to be Funded FY18	169
Funded Position Recommend	FT Positions
Positions Filled as of 9/1.	123
Positions (MY 17 Level.)	8
Recommended Funded Pos.	131
FY16 Final Expenditures	14,906,290
FY17 Projected Expenditures	15,859,756
FY18 Approved Budget	17,000,803

Notes: Recommended positon level same as Midyear 2017.

The FY18 Request is high in order to capture in the system the maximum SPLOST amount. SPLOST will be addressed separately.

Roads & Drainage (05700) Designated Fund (271) FY18 Budget Process

Base Budget	FY17 Bdgt	FY18 Req	FY18 Rec	FY18 App
51 - Personal Services. Base salary budget funds 123 positions; 131 funded at MY17. Salaries dec from \$5.5M to \$5.2M. Benefits dec from \$2.9M to \$2.6M. Workers Comp inc from \$174K to \$413K. [Rec: As is.]	8,996,112	8,686,323	8,686,323	8,686,323
51a. Fund 8 unfilled positions that were funded in FY17. See Operating Enhancement #1 below.	-	-	386,925	386,925
52 - Purchased / Contracts.	530,727	530,727	530,727	530,727
53 - Supplies. Requested amount stay flat. Cost is associated with concrete mix, asphalt, sand and utility cost.	3,829,836	3,829,836	3,829,836	3,829,836
55 - Interfund / Interdept. Vehicle replacement charge has an increase by \$77K, from \$1.7M to \$1.8M. Vehicle maint charge has a decrease by \$84K, from \$1.2M to \$1.1M. Insurance charge increase of \$35K from \$55K to \$90K. Vehicle overhead charge increase of \$138K from \$21K to \$349K.	3,237,482	3,394,092	3,394,092	3,394,092
Changes to Base Budget	16,594,157	16,440,978	16,827,903	16,827,903
Operating Enhancements	FY17 Bdgt	FY18 Req	FY18 Rec	FY18 App
1. Fund 15 positions: 5-FTE Crew Worker (#99105), 5-FTE Eqp Opr (99115), 3-FTE Eqp Opr Sr (99120), 1-FTE Crew Spv (#99140), and 1-FTE Utility Disp (#80820) @12 months	NA	714,318	See 51a above.	See 51a above.
2. Fund 10 positions: 6-FTE Asst Traffic Sig Installer (#57140); 2-FTE Traffic Sig Installer (#57130); and 2-FTE Traffic Sig Tech (#57125) @ 12 months.	NA	510,048	-	-
3. Fund 3 positions: 2-FTE Traffic Sig Installer (#57150); 1-FTE Crew Supv (#99140) @ 12 months.	NA	160,323	-	-
4. Fund 12 positions: 2-FTE Crew Worker (#99105), 3-FTE Eqp Opr (99115), 1-FTE Eqp Opr Sr (99120), 2-FTE Crew Spv (#99140), and 2-FTE Heavy Eqp Opr (#99125), 1-FTE Eng, Staff Sr (99475) and 1-FTE Mason, Sr. (57250) @12 months	NA	654,490	-	-
5. Fund 2 positions: 1-FTE Ass Dir, PW (#57002) and 1-FTE Eng, Staff Sr (#99475) @ 12 months	NA	218,840	-	-
6. Fund 2 positions: 1-FTE Office Asst (#99005) and 1-FTE Crew Workers (#99105) @ 12 months	NA	86,581	-	-
7. Fund 1 position: Ass Dir, PW (#57002) @ 12 months	NA	131,900	-	-

8. Fund 1 position: Crew Worker (#99105) @12 months	NA	43,290	-	-
Total Operating Enhancements	-	2,519,790	-	-
Capital Enhancements	FY17 Bdgt	FY18 Req	FY18 Rec	FY18 App
1. LMIG Match	NA	4,000,000	See SPLOST.	See SPLOST.
2. SPLOST	NA	151,240,000	See SPLOST.	See SPLOST.
Total Capital Enhancements	-	155,240,000	-	-
Total Budget	16,594,157	174,200,768	16,827,903	16,827,903
Compensation Adjustment Estimate	NA	NA	131,847	172,900
Total Budget	16,594,157	174,200,768	16,959,750	17,000,803

Roads & Drainage (05700)
Speed Hump Funds (212)
FY18 Budget Process

Common Objects	FY16 Act	FY17 Bdgt	FY18 Req	FY18 App	Change	Change
51 - Personal Services	177,404	181,682	186,872	186,872	5,190	2.9%
52 - Purch Srvcs / Contracts	-	45,900	45,900	45,900	-	0.0%
53 - Supplies	9,568	101,074	101,074	101,074	-	0.0%
61 - Other Financing Uses	500,000	-	-	-	-	#DIV/0!
Total	686,972	328,656	333,846	333,846	5,190	1.6%

Cost Centers	FY16 Act	FY17 Bdgt	FY18 Req	FY18 App	Change	Change
R&D Speed Humps (05770)	686,972	328,656	333,846	333,846	5,190	1.6%
Total	686,972	328,656	333,846	333,846	5,190	1.6%

Position History	FT Positions
Pos Filled as of 12/31/2016	1
Pos Funded as of MY17	2
Pos Req to be Funded FY18	2
Funded Position Recommend	FT Positions
Positions Filled as of 9/1.	1
Positions (Previously Filled)	1
Recommended Funded Pos.	2
FY16 Final Expenditures	686,972
FY17 Projected Expenditures	115,001
FY18 Approved Budget	333,846

Notes: FY16 expenses had a one time transfer to a capital project.

Roads & Drainage (05700) Speed Hump Funds (212) FY18 Budget Process

Base Budget	FY17 Bdgt	FY18 Req	FY18 Rec	FY18 App
51 - Personal Services. Base salary budget funds 1 positions; 2 funded at MY17. [Rec: As requested.]	181,682	87,486	87,486	87,486
51a - Personal Services. 1 position filled as of 10/07/17, Engineer, Staff Sr (#99475) @ 12 months. [See Operating Enhancement #1 below.]	-	-	86,940	86,940
51b - Personal Services. Adjust funding corrected after original salary run. [See Operating Enhancement #1 below.]	-	-	12,446	12,446
52 - Purchased / Contracts.	45,900	45,900	45,900	45,900
53 - Supplies.	101,074	101,074	101,074	101,074
Changes to Base Budget	328,656	234,460	333,846	333,846
Operating Enhancements	FY17 Bdgt	FY18 Req	FY18 Rec	FY18 App
1. 1-FTE Engineer, Staff Sr (#99475) @ 12 months.	NA	86,940	See base budget above 51a.	See base budget above 51a.
2. Adjust funding after corrected after original salary run.	NA	12,446	See base budget above 51b.	See base budget above 51b.
Total Operating Enhancements	-	99,386	-	-
Capital Enhancements  1. NA  Total Capital Enhancements	FY17 Bdgt NA -	FY18 Req - -	FY18 Rec - -	FY18 App - -
Total Budget	328,656	333,846	333,846	333,846
Compensation Adjustment Estimate	NA	NA	2,485	-
Final Budget	328,656	333,846	336,331	333,846

Sanitation (08100) Sanitation Fund (541) FY18 Budget Process

Common Objects	FY16 Act	FY17 Bdgt	FY18 Req	FY18 App	Change	Change
51 - Personal Services	32,172,308	32,677,533	31,372,105	32,824,088	146,555	0.4%
52 - Purch Srvcs / Contracts	3,864,233	4,515,759	3,639,029	3,639,029	(876,730)	-19.4%
53 - Supplies	2,757,687	2,982,475	4,871,998	3,971,998	989,523	33.2%
54 - Capital Outlays	26,391	42,000	13,400	13,400	(28,600)	-68.1%
55 - Interfund / Interdept	24,266,062	23,356,044	22,265,640	22,206,904	(1,149,140)	-4.9%
57 - Other Costs	-	27,961	-	27,961	-	0.0%
58 - Debt Services	930,384	1,223,324	1,223,324	1,223,324	-	0.0%
61 - Other Financing Uses	2,350,000	1,585,936	2,985,936	3,213,511	1,627,575	102.6%
70 - Retirement Benefits Paid	-	89,431	76,763	76,763	(12,668)	-14.2%
Total	66,367,065	66,500,463	66,448,195	67,196,978	696,515	1.0%

Cost Centers	FY16 Act	FY17 Bdgt	FY18 Req	FY18 App	Change	Change
Administration (08105)	13,050,037	11,318,104	13,462,571	14,149,338	2,831,234	25.0%
Keep DeKalb Beaut (08106)	500,861	1	-	-	(1)	-100.0%
N. Transfer Station (08110)	291	-	10,463	10,463	10,463	#DIV/0!
Seminole Compost Fac (08112)	238,213	-	163,096	163,096	163,096	#DIV/0!
Central Transfer Stat (08120)	6,084,079	6,908,029	6,902,104	6,902,104	(5,925)	-0.1%
East Transfer Station (08123)	-	-	257,527	257,527	257,527	#DIV/0!
North Residential (08125)	6,959,214	7,322,651	7,962,177	8,401,950	1,079,299	14.7%
North Spec Collect (08126)	(245,180)	-	(454)	-	-	#DIV/0!
Central Residential (08130)	12,321,416	14,839,962	12,591,538	12,591,538	(2,248,424)	-15.2%
Central Spec Collect (08131)	17,127	-	(571)	-	-	#DIV/0!
East Residential (08133)	30,373	-	-	-	-	#DIV/0!
East Spec Collect (08134)	240,143	-	-	-	-	#DIV/0!
South Residential (08135)	6,227,062	6,810,657	6,193,495	6,193,495	(617,162)	-9.1%
South Spec Collect (08136)	280,221	-	-	-	-	#DIV/0!
Mowing & Herbicide (08138)	3,806,512	-	58,736	-	-	#DIV/0!
Commercial Support (08140)	-	-	5,340	-	-	#DIV/0!
Central Commercial (08142)	7,931,016	8,439,158	9,015,283	8,565,283	126,125	1.5%
East Commercial (08144)	444	-	-	-	-	#DIV/0!
Seminole Landfill (08145)	8,924,240	10,861,901	9,826,890	9,962,184	(899,717)	-8.3%
Revenue Collection (08150)	996		<u>-</u> _			#DIV/0!
Total	66,367,065	66,500,463	66,448,195	67,196,978	696,515	1.0%

Position History	FT Positions
Pos Filled as of 12/31/2016	621
Pos Funded as of MY17	617
Pos Req to be Funded FY18	575
Funded Position Recommend	FT Positions
Positions Filled as of 9/1	556
Positions (Previously Filled)	19

Recommended Funded Pos.	575
FY16 Final Expenditures	66,367,065
FY17 Projected Expenditures	62,250,274
FY18 Approved Budget	67,196,978

Sanitation (08100) Sanitation Fund (541) FY18 Budget Process

Base Budget	FY17 Bdgt	FY18 Req	FY18 Rec	FY18 App
51 - Personal Services. Base salary budget funds 556 positions; 617 funded at MY17. [Rec: Retain at 556.]	32,677,533	30,836,456	30,836,456	30,836,456
51a - Fund six refuse collectors - pos #03296, 03308, 03309, 03310,09838, 10165 (\$152,300), one crew supervisor- pos #11068 (\$39,747), and four equipment operators - pos #02865, 03525,9553, 10187 (\$133,909) for collection.	NA	NA	535,649	535,649
51b - Fund two crew supervisors, an office assistant, an administrative coordinator, two sanitation superintendents, assistant landfill superintendent, and a scale operator. Positions added after budget submittal.	NA	NA	575,068	575,068
52 - Purchased / Contracts. \$93K in security services for landfill, \$1.3M in professional services to include environmental services and tax payments, \$699K in maintenance & repairs to include camera system repair, ramps for transfer station and \$419K for lease payments at PDK airport.	4,515,759	3,639,029	3,639,029	3,639,029
53 - Supplies. \$1M for roll-off containers and commercial front end containers.	2,982,475	4,871,998	3,971,998	3,971,998
54 - Capital Outlays.	42,000	13,400	13,400	13,400
55 - Interfund / Interdept. Vehicles charges. Moved \$58,736 to Beautification.	23,356,044	22,265,640	22,206,904	22,206,904
57 - Other Costs. Stormwater fees.	27,961	-	27,961	27,961
58 - Debt Services. Loan payment to GEFA for the purchase of trash bins (Year 2 of 5).	1,223,324	1,223,324	1,223,324	1,223,324
61 - Other Financing Uses. Transfer to General Fund.	1,585,936	85,936	85,936	85,936
70 - Retirement Services.	89,431	76,763	76,763	76,763
Changes to Base Budget	66,500,463	63,012,546	63,192,487	63,192,487
Operating Ephancoments	EV17 Ddat	FV19 Dog	TV19 Doc	FV10 App
Operating Enhancements  1. Fund six refuse collectors - pos #03296, 03308, 03309, 03310,09838, 10165 (\$152,300), one crew supervisor- pos #11068 (\$39,747), and four equipment operators - pos #02865, 03525,9553, 10187 (\$133,909) for collection.	FY17 Bdgt NA	FY18 Req 535,649	d. See base	Recommende d. See base budget above, 51a.

2. Fund two crew supervisors, an office assistant, an					
administrative coordinator, two sanitation				Recommende	
superintendents, two landfill superintendent, and a	NA	NA	d. See base	d. See base	
scale operator. Positions requested after budget			budget above,	budget above,	
submittal.			51b.	51b.	
Total Operating Enhancements	-	535,649	-	-	
Capital Enhancements	FY17 Bdgt	FY18 Req	FY18 Rec	FY18 App	
1. Environmental monitoring - Oasis (Year 1 of 4).	NA	NA	1,227,575	1,227,575	
2. Engineering contract (services related to landfill operations and solid waste management).	NA	NA	1,000,000	1,000,000	
3. Restoration and repair of current building at North	NIA	NIA	200,000	300,000	
Lot building.	NA	NA	200,000	200,000	
4. Purchase one double-wide modular trailer for	NA	NA	100.000	100 000	
administrative staff at Seminole Road Landfill.	IVA	IVA	100,000	100,000	
5. Installation of third CNG fuel station (fuel for the	NA	NA	200,000	200,000	
division's collection trucks).	IVA	IVA	200,000	200,000	
6. Repairs and renovations at Fleet building.	NA	NA	300,000	300,000	
7. Purchase of one double-wide modular trailer for	NIA	NIA	100.000	100,000	
administrative staff at North Lot.	NA	NA	100,000	100,000	
Total Capital Enhancements	-	-	3,127,575	3,127,575	
Total Budget	66,500,463	63,548,195	66,320,062	66,320,062	
Compensation Adjustment Estimate	NA	NA	876,916	876,916	
Final Budget	66,500,463	63,548,195	67,196,978	67,196,978	

Sheriff (03200) General Fund (100) FY18 Budget Process

Common Objects	FY16 Act	FY17 Bdgt	FY18 Req	FY18 Rec	Change	Change
51 - Personal Services	57,359,782	57,747,583	59,498,634	57,477,228	(270,355)	-0.5%
52 - Purch Srvcs / Contracts	15,604,485	16,115,642	17,641,982	16,249,826	134,184	0.8%
53 - Supplies	6,114,558	7,975,285	8,228,649	7,738,517	(236,768)	-3.0%
54 - Capital Outlays	164,478	-	48,240	48,240	48,240	#DIV/0!
55 - Interfund / Interdept	1,414,791	1,605,433	1,761,086	1,658,969	53,536	3.3%
57 - Other Costs	-	1,262	1,710	1,710	448	35.5%
61 - Other Financing Uses	489	60,000	60,000	-	(60,000)	-100.0%
Total	80,658,583	83,505,205	87,240,300	83,174,490	(330,715)	-0.4%

Cost Centers	FY16 Act	FY17 Bdgt	FY18 Req	FY18 Rec	Change	Change
Sheriff Office (03201)	3,240,210	3,069,419	2,772,450	3,612,552	543,133	17.7%
Administrative Div (03205)	1,964,012	2,374,102	2,504,107	2,423,460	49,358	2.1%
Comm Relations (03207)	454	-	-	-	-	#DIV/0!
Field Division (03210)	10,779,638	10,585,930	12,084,478	11,107,030	521,100	4.9%
Jail (03220)	53,277,988	56,008,120	58,378,670	54,569,944	(1,438,176)	-2.6%
Jail Inmate Srvs (03223)	409	118,903	118,478	118,478	(425)	-0.4%
Courts (03230)	11,395,872	11,348,731	11,382,118	11,343,026	(5,705)	-0.1%
Total	80,658,583	83,505,205	87,240,300	83,174,490	(330,715)	-0.4%

T Positions
744
783
827
T Positions
755
15
770
80,658,583
81,003,266
83,174,490

Notes: Staffing request expanded existing positions by 72 without account for possible attrition during the year.

Department maximum filled positions in FY17 was 770. Recommendation based on the FY17 high mark. Historical uses of overtime addressed in FY18 recommendation with an increase of \$637K. Should staffing be able to be expanded past recommended funding, then overtime may be used to fill those slots.

Sheriff (03200) General Fund (100) FY18 Budget Process

Base Budget	FY17 Bdgt	FY18 Req	FY18 Rec	FY18 App
51 - Personal Services. Base salary budget funds 755 positions; 783 funded at MY17. [Rec: Retain at 755.]	54,250,583	51,545,500	51,513,500	51,513,500
51a - Overtime. Addresses historical trends to overspend. May be reduced is ability to fill / retain positions increases.	3,497,000	4,134,000	4,134,000	4,134,000
51b. Fund 25 positions (5-deputy sheriff, 9-deputy sheriff master, 4-deputy sheriff senior, 4-deputy sheriff FTO, 2-deputy sheriff sergeant, and 1 deputy sheriff lieutenant). [Recommendation funds 15 highest ranked positions requested which would expand current staffing if filled and no other attrition. If overtime use decreases, then additional positions may be considered.]	NA	NA	987,376	987,376
52 - Purchased / Contracts. \$12.4M for medical services and \$3.1M for maintenance & repair.	16,115,642	16,641,982	16,197,390	16,197,390
53 - Supplies. \$1.2M for operating supplies, \$1.6M for drugs/medical supplies, and \$1.4M for electricity.	7,975,285	8,149,959	7,790,953	7,790,953
54 - Capital Outlays.	-	48,240	48,240	48,240
55 - Interfund / Interdept. Vehicle maintenance, insurance, replacement, and overhead.	1,605,433	1,658,969	1,658,969	1,658,969
57 - Other Costs.	1,262	1,710	1,710	1,710
61 - Other Financing Uses. Grant match request removed, as not used recently.	60,000	60,000	-	-
Changes to Base Budget	83,505,205	82,240,360	82,332,138	82,332,138
On creating Each concerns onto	FV17 Dalast	FV10 Dog	FV10 Dee	FV10 Ann
Operating Enhancements	FY17 Bdgt	FY18 Req	FY18 Rec	FY18 App
<ol> <li>Fund 46 positions (1-admin specialist, 6-security tech,</li> <li>1-sheriff processing unit supervisor, 1-accounting tech,</li> <li>22-detention officer II, 14 detention officer III and 1 detention officer FTO).</li> </ol>	NA	2,152,549	Recommende d in part, see 51b above.	Recommende d in part, see 51b above.
2. VEH: Fund three Chevrolet Tahoes pursuit units with equipment.	NA	180,807	-	-
3. Fund Detention Sergeant position.	NA	63,593	-	-
4. Fund 25 positions (5-deputy sheriff, 9-deputy sheriff master, 4-deputy sheriff senior, 4-deputy sheriff FTO, 2-deputy sheriff sergeant, and 1 deputy sheriff lieutenant). See 51b above.	NA	1,602,992	Recommende d in part, see 51b above.	Recommende d in part, see 51b above.

Total Operating Enhancements	-	3,999,940	-	-
Capital Enhancements	FY17 Bdgt	FY18 Req	FY18 Rec	FY18 App
1. Fund two 675 ton chillers.	NA	1,000,000	Chiller repair part of Capital #2 below.	Chiller repair part of Capital #2 below.
2. Replacement of: Fire pump, boilers, transport gates, chillers, HVAC, inmate washer/dryers. Added via Amendment 5 on 2/28/2017.	NA	NA	FY17 amount not spent as of Nov 2017, review at midyear.	FY17 amount not spent as of Nov 2017, review at midyear.
3. Jail Management System (Odyssey). Department did not request funding [Year 2 of 4]. \$810,116	NA	NA	FY17 amount not spent as of Nov 2017, review at midyear.	not spent as
Total Capital Enhancements	-	1,000,000	-	-
Total Budget	92 ENE 20F	97 240 200	02 222 120	02 222 120
Total Budget	83,505,205	87,240,300	82,332,138	82,332,138
Compensation Adjustment Estimate Final Budget	NA 83,505,205	NA 87,240,300	618,911 82,951,049	842,352 83,174,490

Solicitor General (03800) General Fund (100) FY18 Budget Process

Common Objects	FY16 Act	FY17 Bdgt	FY18 Req	FY18 App	Change	Change
51 - Personal Services	6,852,787	7,274,005	7,638,166	7,585,992	311,987	4.3%
52 - Purch Srvcs / Contracts	177,645	149,855	135,425	119,571	(30,284)	-20.2%
53 - Supplies	84,499	92,356	94,000	86,175	(6,181)	-6.7%
54 - Capital Outlays	-	-	2,000	2,000	2,000	#DIV/0!
55 - Interfund / Interdept	118,207	119,593	185,901	134,901	15,308	12.8%
61 - Other Financing Uses	129,145	124,541	182,793	182,793	58,252	46.8%
Total	7,362,283	7,760,350	8,238,285	8,111,432	351,082	4.5%

Cost Centers	FY16 Act	FY17 Bdgt	FY18 Req	FY18 App	Change	Change
State Court (03810)	6,343,447	6,742,120	7,205,688	7,078,835	336,715	5.0%
Victim Assistance (03815)	676,239	659,915	766,414	766,414	106,499	16.1%
Gen Pre-Trial Div (03816)	342,597	358,315	266,183	266,183	(92,132)	-25.7%
Total	7,362,283	7,760,350	8,238,285	8,111,432	351,082	4.5%

Position History	FT Positions
Pos Filled as of 12/31/2016	85
Pos Funded as of MY17	85
Pos Req to be Funded FY18	85
	_
Funded Position Recommend	FT Positions
Positions Filled as of 9/1.	84
Code Enf Atty (in hiring proc)	1
Recommended Funded Pos.	85
FY16 Final Expenditures	7,362,283
FY17 Projected Expenditures	7,545,584
FY18 Approved Budget	8,111,432

Notes: Funds for an attorney II and part-time legal secretary were approved at mid-year 2017. Positions are in the hiring process and are annualized.

Solicitor General (03800) General Fund (100) FY18 Budget Process

Base Budget	FY17 Bdgt	FY18 Req	FY18 Rec	FY18 App
51 - Personal Services. Base salary budget funds 84 positions; 84 funded at MY17. [Rec: Retain at 84.]	7,274,005	7,492,401	7,492,401	7,492,401
51a - Salary increases for five employees.	NA	24,235	-	
51b - Fund attorney II and part-time legal secretary. Positions were approved at mid-year.	NA	NA	121,530	121,530
51c - Adjustment of pension for employees in state system. Department did not include in base.	NA	NA	(112,193)	(112,193)
52 - Purchased / Contracts. Department voluntarily reduced expenses (14K). Decreased dues, training, and office supplies to 2017 base level.	149,855	135,425	119,571	119,571
53 - Supplies.	92,356	94,000	86,175	86,175
54 - Capital Outlays.	-	2,000	2,000	2,000
55 - Interfund / Interdept.	119,593	134,901	134,901	134,901
61 - Other Financing Uses. Department hired two additional employees for grant. County is subsiding VOCA grant at 41% and STOP at 48%.	124,541	182,793	182,793	182,793
Changes to Base Budget	7,760,350	8,065,755	8,027,178	8,027,178
Operating Enhancements	FY17 Bdgt	FY18 Req	FY18 Rec	FY18 App
Fund attorney II & part-time legal secretary. Positions were approved at mid-year for code enforcement.	NA	121,530	Recommende d. See base budget above 51b.	Recommende d. See base budget above 51b.
2. VEH: Fund two vehicles - Chevy Equinox/Ford	NA	51,000	_	
Explorer (\$28,500) and Chevy Impala (\$22,500).				
Total Operating Enhancements	-	172,530	-	-
Capital Enhancements	FY17 Bdgt	FY18 Req	FY18 Rec	FY18 App
1. NA	NA	-	-	
Total Capital Enhancements	-	-	-	-
Total Budget	7,760,350	8,238,285	8,027,178	8,027,178
Total Budget Compensation Adjustment Estimate	7,760,350 NA	8,238,285 NA	8,027,178 78,941	8,027,178 84,254

State Court (03700) General Fund (100) FY18 Budget Process

Common Objects	FY16 Act	FY17 Bdgt	FY18 Req	FY18 App	Change	Change
51 - Personal Services	13,450,440	14,056,958	14,862,275	14,677,072	620,114	4.4%
52 - Purch Srvcs / Contracts	951,999	1,010,825	1,060,134	1,042,554	31,729	3.1%
53 - Supplies	408,849	385,305	491,202	411,489	26,184	6.8%
54 - Capital Outlays	120,446	9,070	16,070	16,070	7,000	77.2%
55 - Interfund / Interdept	399,432	507,445	540,724	468,324	(39,121)	-7.7%
61 - Other Financing Uses	26,833	31,554	32,054	32,054	500	1.6%
Total	15,357,999	16,001,157	17,002,459	16,647,563	646,406	4.0%

Cost Centers	FY16 Act	FY17 Bdgt	FY18 Req	FY18 App	Change	Change
State Court Judge (03701)	553,759	578,344	644,009	597,380	19,036	3.3%
State Court Judge (03702)	613,051	612,727	681,872	674,572	61,845	10.1%
State Court Judge (03703)	550,505	615,457	636,943	631,943	16,486	2.7%
State Court Judge (03704)	651,777	640,331	678,939	671,189	30,858	4.8%
State Court Judge (03705)	603,201	632,275	640,636	635,636	3,361	0.5%
State Court Judge (03706)	642,768	654,850	664,868	655,473	623	0.1%
State Court Judge (03707)	612,379	616,692	661,372	646,372	29,680	4.8%
State & Mag Courts Clk (03710)	4,879,390	4,894,663	5,119,602	5,230,529	335,866	6.9%
DUI (03712)	366,440	349,007	451,513	337,230	(11,777)	-3.4%
Probation (03715)	2,597,545	2,836,285	3,148,503	2,965,715	129,430	4.6%
Marshal (03720)	3,287,185	3,570,526	3,674,203	3,601,524	30,998	0.9%
Total	15,357,999	16,001,157	17,002,459	16,647,563	646,406	4.0%

Position History	FT Positions
Pos Filled as of 12/31/2016	183
Pos Funded as of MY17	186
Pos Req to be Funded FY18	193
Funded Position Recommend	FT Positions
Positions Filled as of 9/1	184
Positions (In Process)	2
Recommended Funded Pos.	186
FY16 Final Expenditures	15,357,999
FY17 Projected Expenditures	15,846,360
FY18 Approved Budget	16,647,563

Notes: Clerk's Office has one job share (pos #04580 and 999022). Both employees work part-time.

State Court (03700) General Fund (100) FY18 Budget Process

Base Budget	FY17 Bdgt	468,324	FY18 Rec	FY18 App
51 - Personal Services. Base salary budget funds 186 positions; 186 funded at MY17. [Rec: Retain at 186.]	14,056,958	14,309,198	14,309,198	14,309,198
51a - Probation reduced uniform budget to offset salary adjustment of \$9,284.	NA	9,284	9,284	9,284
51b - Salary adjustment for chief deputy marshal, deputy marshal major, and deputy clerk III positions (see enhancement 4). Department reduced operating supplies to offset adjustment.	NA	NA	15,000	15,000
51c - Fund deputy marshal (pos #05259) position, 12-month funding.	NA	NA	82,238	82,238
51d - Fund probation officer (pos #05713) position, 12-month funding.	NA	NA	61,563	61,563
52 - Purchased / Contracts. \$379K for professional services and \$152K for maintenance & repairs to include \$105K for upgrades to audio visual system in seven court rooms.	1,010,825	1,060,134	1,042,554	1,042,554
53 - Supplies. \$257K for operating supplies and \$77K for uniforms/clothing.	385,305	369,402	377,889	377,889
54 - Capital Outlays. Computer equipment.	9,070	16,070	16,070	16,070
55 - Interfund / Interdept. Vehicle charges.	507,445	468,324	468,324	468,324
61 - Other Financing Uses. Justice Assistant Grant match.	31,554	32,054	32,054	32,054
Changes to Base Budget	16,001,157	16,264,466	16,414,174	16,414,174
Operating Enhancements	FY17 Bdgt	FY18 Req	FY18 Rec	FY18 App
Pension reduction (cost center 03701) for employee who participates in state pension.	NA	(9,339)	Duplication, amount entered in base request.	Duplication, amount entered in base request.
2. Fund calendar clerk position (cost center 03701).	NA	41,255	-	-
3. Body cameras for Marshal Office (Year 1 of 5 agreement).	NA	33,600	33,600	33,600
4. Salary adjustments for chief deputy marshal, deputy marshal major, and deputy clerk III positions. (Paid for by reducing operating supplies.)	NA	15,000	Department identified funds within budget. See 51b.	Department identified funds within budget. See 51b.

5. Fund deputy marshal (pos # 05259) position, vacated			Recommende	Recommende
at time of salary projections.	NA	82,238		d . See budget
			above, 51c.	above, 51c.
6. Fund \$2,000 salary adjustment for judicial law clerk,				
judicial assistant, two calendar clerks, and court	NA	10,000	-	-
reporter.				
7. Projected leave payout (cost center 03701).	NA	9,713	-	-
8. Projected leave payout (cost center 03706).	NA	4,395	-	-
9. Fund three new positions (court support supervisor,				
medical lab technician, and court clerk) for DUI Court.	NA	115,003	-	-
,				
10. Two new Tahoe vehicles, equipment, maintenance	NIA	92.400		
cost and insurance.	NA	82,400	-	
11. Fund probation officer (pos #05713) position,			Recommende	Recommende
vacated at time of salary projections	NA	61,563		d . See budget
vacated at time of salary projections			above, 51d.	above, 51d.
			above, 51a.	<u> </u>
12. Salary adjustment for assistant chief and	NA	9,284	_	_
administrative coordinator in Probation Office.				
13. Projected leave payout (cost center 03710).	NA	51,747	-	
14. Fund the establishment of \$15/hour minimum wage	NA	29,343	-	-
for staff in the Clerk's Office.				
15. Salary adjustment for chief deputy clerk.	NA	17,772	-	
16. Fund one new probation officer and one new	NA	73,961	-	-
deputy clerk II position in Probation Office.	NIA	7.050		
<ul><li>17. Projected leave payout (cost center 03715).</li><li>18. Projected leave payout for three deputy marshals</li></ul>	NA	7,859		
(cost center 03720).	NA	24,000	-	-
Total Operating Enhancements		659,793	33,600	33,600
Total Operating Enhancements		033,733	33,000	33,000
Capital Enhancements	FY17 Bdgt	FY18 Req	FY18 Rec	FY18 App
1. Replace 23 in-car Toughbooks.	NA	78,200	-	-
Total Capital Enhancements	-	78,200	-	-
•				
Total Budget	16,001,157	17,002,459	16,447,774	16,447,774
Compensation Adjustment Estimate	NA	NA	164,428	199,789
Final Budget	16,001,157	17,002,459	16,612,202	16,647,563
			-	


Stormwater Management (06700) Stormwater Fund (581) FY18 Budget Process

Common Objects	FY16 Act	FY17 Bdgt	FY18 Req	FY18 App	Change	Change
51 - Personal Services	5,333,714	6,577,670	8,365,940	7,242,111	664,441	10.1%
52 - Purch Srvcs / Contracts	3,370,023	6,454,528	6,454,528	7,063,968	609,440	9.4%
53 - Supplies	1,877,671	4,456,706	4,473,706	4,473,706	17,000	0.4%
54 - Capital Outlays	8,761	10,396	10,396	10,396	-	0.0%
55 - Interfund / Interdept	1,748,519	6,011,856	6,181,103	2,073,063	(3,938,793)	-65.5%
57 - Other Costs	-	-	8,000,000	-	-	#DIV/0!
61 - Other Financing Uses	1,743,200	2,500,000	2,500,000	4,000,000	1,500,000	60.0%
Total	14,081,888	26,011,156	35,985,673	24,863,244	(1,147,912)	-4.4%

Cost Centers	FY16 Act	FY17 Bdgt	FY18 Req	FY18 App	Change	Change
Admin (06701)	14,081,888	23,363,567	33,092,182	22,969,753	(393,814)	-1.7%
Street/Drain Maint (06702)	-	2,647,589	2,893,491	1,893,491	(754,098)	-28.5%
Total	14,081,888	26,011,156	35,985,673	24,863,244	(1,147,912)	-4.4%

Position History	FT Positions
Pos Filled as of 12/31/2016	82
Pos Funded as of MY17	119
Pos Filled as of 9/30/2017	87
Pos Req to be Funded FY18	141
Funded Position Recommend	FT Positions
Positions Filled as of 11/17	87
Destruction (Destruction of Etherly	4

Funded Position Recommend	FT Positions
Positions Filled as of 11/17	87
Positions (Previously Filled)	4
Positions (Other)	27
Recommended Funded Pos.	118
FY16 Final Expenditures	14,081,888
FY17 Projected Expenditures	16,854,864
FY18 Approved Budget	24,863,244



Stormwater Management (06700) Stormwater Fund (581) FY18 Budget Process

Base Budget	FY17 Bdgt	FY18 Req	FY18 Rec	FY18 App
51 - Personal Services. Base salary budget funds 87 positions; 119 funded at MY17. Salaries inc from \$4M to \$3.4M. Benefits inc from \$2.2Mto \$1.8M. [Rec: As requested.]	6,577,670	5,625,002	5,625,002	5,625,002
51a - Personal Services. Restore 1-FTE, Fiscal Officer and 3-FTE Eqp Oper or equivalent @ 12 months.	NA	NA	284,462	284,462
52 - Purchased / Contracts. (program activity cost includes pond maint, tree service, fence & gate service, flood plan mapping svc, and street sweeping).  [Recommended a reduction of \$500K based on trend of annual expense activity].	6,454,528	6,454,528	5,954,528	5,954,528
53 - Supplies. (program activity includes cost for pipes, pipe liner, concrete mix, asphalt, brick, sand, steel plates, fencing, etc.)	4,456,706	4,473,706	4,473,706	4,473,706
54 - Capital Outlays.	10,396	10,396	10,396	10,396
55 - Interfund / Interdept. Reduction of \$2M due to one-time investment of pond and pipe heavy equipment in FY17. See OE #7, \$2.1M unspent and requested again.	6,011,856	2,073,063	2,073,063	2,073,063
61 - Other Financing Uses. Reduction of \$500K based on trend of annual expense activity.	2,500,000	2,500,000	2,000,000	2,000,000
Changes to Base Budget	26,011,156	21,136,695	20,421,157	20,421,157
Operating Enhancements	FY17 Bdgt	FY18 Req	FY18 Rec	FY18 App
1. Fund 8 positions for Operation Clean Sweep; 1-FTE Crew Worker (99105), 6-FTE Equipment Opr Sr (#99120), 1-FTE Heavy Equipment Opr (#99125) @ 8 months.	NA	271,485	271,485	271,485
2. Fund 12 positions for Pipe Crew; 1-FTE Construction Inspector (#99440), 2-FTE Heavy Equipment Opr (#99125), 3-FTE Equipment Opr Sr (#99120), 1-FTE Equipment Opr (#99115), 1-FTE Mason (#57240), and 4-FTE Crew Worker (99105), @ 12 months.	NA	598,659	598,659	598,659
3. Fund 7 positions for Pond Crew; 1-FTE Crew Supv (#99140), 1-FTE Heavy Equipment Opr (#99125), 2-FTE Equipment Opr Sr (#99120), and 3-FTE Crew Worker (99105) @ 12 months.	NA	349,724	349,724	349,724

4. Fund 20 vacant positions; 1-FTE Superintendent (#57020), 1-FTE Stormwater Program Spv (#57040), 8-FTE Equipment Opr Sr (#99120), 2-FTE Heavy Equipment Opr (#99125), 7-FTE Crew Worker (99105), and 1-FTE Fiscal Officer (#75200) @ 12 months. [Rec: 1-FTE, Fiscal Officer and 3-FTE Eqp Oper or equivalent] @ 12 months.	NA	1,057,654	See 51a above	See 51a above
5. Fund 7 vacant positions; 2-FTE Engineer Tech (#99480), 1-FTE Construction Inspector (#99440), 1-FTE Engineer, Staff Sr (#99475), 1-FTE Environmental Prgm Coord (#81220), 1-FTE Admin Spec (#99015), and 1-FTE Public Relations Spec (#99330) @ 12 months.	NA	463,416	-	-
6. VEH/HEAVY EQUIP (Pond and Pipe heavy equipment) [not recommended, item approved and transferred in 2017]	NA	1,998,600	-	-
7. VEH/HEAVY EQUIP (Oper Clean Sweep) [Dept had a delay in this program activity for 2017, recommend funding the street sweeper contractual cost]	NA	2,109,440	1,109,440	1,109,440
Total Operating Enhancements	-	6,848,978	2,329,308	2,329,308
Capital Enhancements	FY17 Bdgt	FY18 Req	FY18 Rec	FY18 App
<ol> <li>Basin Study (Briarlake, Orion Drive, Gresham Ave, and other projects including grant match.)</li> </ol>	NA	4,000,000	2,000,000	2,000,000
U.S. Geological Survey, water quality monitoring	NA	4,000,000	-	-
Total Capital Enhancements	-	8,000,000	2,000,000	2,000,000
Total Budget	26,011,156	35,985,673	24,750,465	24,750,465
Compensation Adjustment Estimate	NA	NA	108,525	112,779
Final Budget	26,011,156	35,985,673	24,858,990	24,863,244

Superior Court (03500) General Fund (100) FY18 Budget Process

Common Objects	FY16 Act	FY17 Bdgt	FY18 Req	FY18 App	Change	Change
51 - Personal Services	6,626,966	7,037,409	7,344,392	7,230,395	192,986	2.7%
52 - Purchased / Contracts	2,362,042	2,552,537	7,359,170	2,523,956	(28,581)	-1.1%
53 - Supplies	116,755	115,954	115,130	114,630	(1,324)	-1.1%
54 - Capital Outlays	71,334	56,100	96,200	94,500	38,400	68.4%
70 - Retirement Services	32,642	32,000	-	36,000	4,000	12.5%
Total	9,209,738	9,794,000	14,914,892	9,999,481	205,481	2.1%

Cost Centers	FY16 Act	FY17 Bdgt	FY18 Req	FY18 App	Change	Change
Judge (03510)	446,367	478,973	482,209	478,709	(264)	-0.1%
Judge (03515)	445,307	452,396	468,439	463,439	11,043	2.4%
Judge (03520)	357,992	373,230	394,036	394,036	20,806	5.6%
Judge (03530)	426,318	454,523	458,478	449,478	(5,045)	-1.1%
Judge (03535)	456,015	467,594	480,525	480,525	12,931	2.8%
Judge (03540)	428,813	459,205	486,142	486,142	26,937	5.9%
Judge (03545)	426,421	454,674	455,801	455,801	1,127	0.2%
Judge (03550)	357,711	438,628	396,365	381,565	(57,063)	-13.0%
Judge (03555)	413,864	425,300	419,351	419,351	(5,949)	-1.4%
Judge (03560)	457,208	473,647	467,042	467,042	(6,605)	-1.4%
Senior Judges (03565)	123,415	131,399	137,474	137,474	6,075	4.6%
Administration (03580)	2,285,997	2,536,390	7,463,464	2,550,353	13,963	0.6%
Court Reporters (03581)	769,994	758,201	797,425	797,425	39,224	5.2%
Jury Management (03582)	1,125,283	1,188,227	1,255,445	1,255,445	67,218	5.7%
Sem. For Div. Parents (03583)	32,023	35,875	36,400	36,400	525	1.5%
Dispute Resolution (03587)	571,526	568,996	607,531	607,531	38,535	6.8%
Grand Jury (03590)	85,486	96,742	108,765	138,765	42,023	43.4%
Total	9,209,738	9,794,000	14,914,892	9,999,481	205,481	2.1%

Position History	FT Positions
Pos Filled as of 12/31/2016	82
Pos Funded as of MY17	85
Pos Req to be Funded FY18	88
Funded Position Recommend	FT Positions
Positions Filled as of 11/17	83
Case Mgr (Funded MY17)	1
Court Rep (Vacant earlier.)	1
Dep Clerk III for Lobby	1
Recommended Funded Pos.	86
FY16 Final Expenditures	9,209,738
FY17 Projected Expenditures	9,511,871
FY18 Approved Budget	9,999,481

Notes: Additional position offset by reduction in operations.

4:06 PM 3/1/2018

Superior Court (03500) General Fund (100) FY18 Budget Process

Base Budget	FY17 Bdgt	FY18 Req	FY18 Rec	FY18 App
51 - Personal Services. Base salary budget funds 83 positions; 85 funded at MY17. [Rec: Retain at 83 positions \$36K moved to Retirement Services.]	7,037,409	6,873,498	6,920,988	6,920,988
51a - Fully fund case manager approved at MY17. See Enhancement 1. Existing position only.	NA	NA	67,492	67,492
51b - Fund court reporter position vacant when base salary report run. See Enhancement 2.	NA	NA	87,326	87,326
52 - Purchased Services / Contracts. \$775K court reporters. \$681K other prof services (Interpreters, mediators, etc.). \$600K juror exp. Most of increase in maint & repair of courthouse and equipment (From \$88K to \$206K). [Rec: As is, except Maintenance and Other Professional Services reduced to current spend levels.]	2,552,537	2,837,183	2,559,728	2,559,728
53 - Supplies. [Rec: As is.]	115,954	114,630	114,630	114,630
54 - Capital Outlays. [Rec: As is.]	56,100	92,000	92,000	92,000
70 - Retirement Services. [Rec: Adjust to expected level. Originally requested in 51 above.]	32,000	-	36,000	36,000
Changes to Base Budget	9,794,000	9,917,311	9,878,164	9,878,164
Operating Enhancements	FY17 Bdgt	FY18 Req	FY18 Rec	FY18 App
Note: Department did not prioritize requests. Listed in c	order of entry.			
1. Funding for case manager approved at MY17. \$98K Personal Services. \$3.7K operations. Administration. Second position also requested. [Rec: Only existing position funded.]	NA	101,765	Partially recommended , moved to base.	Partially recommended , moved to base.
2. Funding for court reporter position vacant when base salary report run. Judge 03515.	NA	87,326	Recommende d, moved to base.	Recommende d, moved to base.
3. Funding for salary adjustments implemented in 2017. Judge 03520.	NA	24,270	Recommende d, moved to base.	Recommende d, moved to base.
4. Funding for salary adjustments implemented in 2017. Judge 03535.	NA	17,685	Recommende d, moved to base.	Recommende d, moved to base.

5. Funding for salary adjustments for Alternative Dispute Resolution staff. [Reimbursed by ADR Board.]	NA	6,035	Recommende d, moved to base, reimbursed.	Recommende d, moved to base, reimbursed.
6. Funding salary adjustments for 2018. Judge 03550.	NA	14,800	-	_
7. Funding for salary adjustments implemented in 2017. Administration.	NA	25,000	Recommende d, moved to base.	Recommende d, moved to base.
8. Funding for salary adjustments for 2018. Judge 03530.	NA	9,000	-	-
9. Funding for Deputy Clerk III hired after base salary budget run. Handles increased traffic in courthouse reception desk.	NA	66,972	66,972	66,972
9a. Funding for 9 above offset by decrease in operations.	NA	NA	(66,972)	(66,972)
10. Facility Manager for Courthouse. Eight months funding plus operations.	NA	106,641	-	-
11. Funding salary adjustments for 2018. Judge 03510.	NA	3,500	-	-
12. Funding salary adjustments for 2018. Judge 03515.	NA	5,000	-	-
13. Funding salary above position occupied at time base salary report was run. Judge 03515.	NA	10,500	Recommende d, moved to base.	Recommende d, moved to base.
14. BOC Amendment 2-27-18 (Grand Jury Fee's)	-	-	-	30,000
Total Operating Enhancements	-	478,494	-	30,000
Capital Enhancements	FY17 Bdgt	FY18 Req	FY18 Rec	FY18 App
1. Courtroom demolition and buildout, inclusive of jury assembly space. Administration.	NA	4,519,087	To be reviewed with SPLOST.	To be reviewed with SPLOST.
Total Capital Enhancements	-	4,519,087	-	-
Total Budget	9,794,000	14,914,892	9,878,164	9,908,164
Compensation Adjustment Estimate	NA	NA	76,586	91,317
Final Budget	9,794,000	14,914,892	9,954,750	9,999,481
			-	

Tax Commissioner (02800) General Fund (100) FY18 Budget Process

Common Objects	FY16 Act	FY17 Bdgt	FY18 Req	FY18 App	Change	Change
51 - Personal Services	5,598,179	6,169,384	6,511,720	6,513,814	344,430	5.6%
52 - Purch Srvcs / Contracts	1,461,553	1,974,636	1,779,202	1,734,701	(239,935)	-12.2%
53 - Supplies	89,111	92,789	92,789	92,789	-	0.0%
54 - Capital Outlays	132,098	163,000	163,000	163,000	-	0.0%
55 - Interfund / Interdept	16,103	18,253	45,551	45,551	27,298	149.6%
57 - Other Costs	1,297	1,800	1,800	1,800	-	0.0%
Total	7,298,340	8,419,862	8,594,062	8,551,655	131,793	1.6%

Cost Centers	FY16 Act	FY17 Bdgt	FY18 Req	FY18 Rec	Change	Change
Tax Coll & Records (02810)	1,287,033	1,400,675	1,252,737	1,252,737	(147,938)	-10.6%
Motor Vehicle Tax (02820)	3,348,645	3,755,253	3,720,189	3,720,189	(35,064)	-0.9%
Motor Vehicle Temp (02821)	112,715	67,012	125,947	125,947	58,935	87.9%
Motor Veh Security (02825)	175,488	261,842	261,842	217,341	(44,501)	-17.0%
Delinq Tax Admin (02830)	1,119,017	1,259,989	1,209,189	1,209,189	(50,800)	-4.0%
Tax Admin / Acct (02840)	1,255,442	1,675,091	2,024,158	2,026,252	351,161	21.0%
Total	7,298,340	8,419,862	8,594,062	8,551,655	131,793	1.6%

Position History	FT Positions
Pos Filled as of 12/31/2016	90
Pos Funded as of MY17	95
Pos Req to be Funded FY18	96
	_
Funded Position Recommend	FT Positions
Positons Filled as of 9/1.	91
Positions (MY17 Level)	4
Recommended Funded Pos.	95
FY16 Final Expenditures	7,298,340
FY17 Projected Expenditures	8,152,466
FY18 Recommended Budget	8,551,655

Notes: One double-filled position existed at time of salary run and is not included in recommendation.

Tax Commissioner (02800) General Fund (100) FY18 Budget Process

Base Budget	FY17 Bdgt	FY18 Req	FY18 Rec	FY18 App
51 - Personal Services. Base salary budget funds 91 positions; 95 funded at MY17. Salaries increased from \$4.10M to \$4.18M (\$77K). Department paid for increase in compensation with offset in reductions. [Rec: As is.]	6,169,384	6,129,967	6,129,967	6,129,967
51a. Previous positions vacant at time of salary run. See Enhancement 1 below.	NA	NA	236,753	236,753
51b. Tax Commissioner payments from cities for tax collection services. Procedure was revised in FY18 to show as an expense. [Rec: As requested, by Finance.]	NA	NA	145,000	145,000
52 - Purchased / Contracts. Decreased \$195K. Other Professional Services decreased \$25K Postage decreased \$100K. (Moved to Salaries to partially fund 4th quarter pay increases). Advertising Services decreased \$13K. Bank Charges decreased \$60K. [Rec: As requested, with decrease of \$44,501.]	1,974,636	1,779,202	1,734,701	1,734,701
53 - Supplies. [Rec: As requested].	92,789	92,789	92,789	92,789
54 - Capital Outlays. [Rec: As requested].	163,000	163,000	163,000	163,000
55 - Interfund / Interdept. [Rec: As requested].	18,253	16,351	16,351	16,351
57 - Other Costs. [Rec: As requested].	1,800	1,800	1,800	1,800
Changes to Base Budget	8,419,862	8,183,109	8,520,361	8,520,361
Operating Enhancements	FY17 Bdgt	FY18 Req	FY18 Rec	FY18 App
1. Filled Positions - 4 positions filled after salary projection was run. Additional one position was double-filled at time of salary projection.	NA	236,753	Recommende l d, see 51b d above. a	Recommende d, see 51b
2. Tax Commissioner payments from cities for tax collection services. Procedure was revised in FY17 to show as an expense.	NA	145,000	Recommende I d, see 51c ( above. a	d, see 51c
3. VEH. Replace 2005 pool vehicle with over 220K which Fleet Maintenance will no longer repair. Replacement pool vehicle is not available as Fleet is attempting to reduce the total pool vehicle fleet.	NA	29,200	-	29,200
Total Operating Enhancements	-	410,953	-	29,200
Capital Enhancements	FV17 D -1-+	FV10 Daw	FV10 Daa	FV10 Ama
Capital Enhancements  1. NA	FY17 Bdgt NA	FY18 Req	FY18 Rec	FY18 App
±. 1W /	INA	_	_	

Total Capital Enhancements	-	-	-	-
Total Budget	8,419,862	8,594,062	8,520,361	8,549,561
Compensation Adjustment Estimate	NA	NA	71,341	2,094
Final Budget	8,419,862	8,594,062	8,591,702	8,551,655

Traffic Court (03700)
Unincorporated Fund (272)
FY18 Budget Process

Common Objects	FY16 Act	FY17 Bdgt	FY18 Req	FY18 App	Change	Change
51 - Personal Services	3,286,567	3,658,989	3,808,317	3,858,719	199,730	5.5%
52 - Purch Srvcs / Contracts	861,755	729,407	2,359,981	892,357	162,950	22.3%
53 - Supplies	72,701	101,059	118,650	118,650	17,591	17.4%
54 - Capital Outlays	8,588	-	-	-	-	#DIV/0!
Total	4,229,611	4,489,455	6,286,948	4,869,726	380,271	8.5%

Cost Centers	FY16 Act	FY17 Bdgt	FY18 Req	FY18 App	Change	Change
Traffic Division (03711)	3,144,580	2,974,875	4,760,343	3,339,121	364,246	12.2%
Traffic Division Judge (03716)	235,237	370,271	376,490	376,490	6,219	1.7%
Traffic Division Judge (03717)	236,686	357,160	355,956	355,956	(1,204)	-0.3%
Traffic Division Judge (03718)	386,054	429,989	435,474	439,474	9,485	2.2%
Traffic Division Judge (03719)	227,054	357,160	358,685	358,685	1,525	0.4%
Total	4,229,611	4,489,455	6,286,948	4,869,726	380,271	8.5%

Position History	FT Positions
Pos Filled as of 12/31/2016	49
Pos Funded as of MY17	52
Pos Req to be Funded FY18	51
Funded Position Recommend	FT Positions
Positions Filled as of 9/1	50
Position (In Hiring)	1
Position (Enhancement)	1
Recommended Funded Pos.	52
FY16 Final Expenditures	4,229,611
FY17 Projected Expenditures	4,388,372
FY18 Approved Budget	4,869,726

Notes: Enhancements totaling \$327,162 have been added to increase revenue. Recommended, with a review after Q3 of FY17 to determine effectiveness. Revenue increased by same amount.

Traffic Court (03700)
Unincorporated Fund (272)
FY18 Budget Process

Base Budget	FY17 Bdgt	FY18 Req	FY18 Rec	FY18 App
51 - Personal Services. Base salary budget funds 49 positions; 52 funded at MY17. [Rec: Retain at 49.]	3,658,989	3,686,839	3,686,839	3,686,839
51a - Department requested \$39,396 for salary adjustments.	NA	39,396	-	-
51b - Fund deputy clerk I (pos #15297) position, 12 month funding. Position was hired 8/28 and department failed to request funding for 2018.	NA	NA	48,044	48,044
52 - Purchased / Contracts. \$419K for professional services to include interpreting/language services and \$140K for annual software maintenance. \$60K for temporary services and \$60K for security services.	729,407	678,277	682,277	682,277
53 - Supplies.	101,059	83,650	83,650	83,650
Changes to Base Budget	4,489,455	4,488,162	4,500,810	4,500,810
Operating Enhancements	FY17 Bdgt	FY18 Req	FY18 Rec	FY18 App
1. Increase temporary services to evaluate, process, and close citations (\$54K) and operating supplies (\$35K - \$.70/citation).	NA	89,080	89,080	89,080
2. Fund new departmental information technology specialist position (\$41,041) for E-notices to defendants, plaintiffs, and witnesses. \$91K for contracted services (\$35K Integration/set up, \$3,500/month for texting, and \$1,200/month for Al chatbots).	NA	132,441	132,441	132,441
3. Fund new court support supervisor (\$41,041), technology & vendor printing (\$16,000), and postage (\$13,600). Notices will be mailed to defendants that fail to appear in court (Senate Bill 176).	NA	70,641	70,641	70,641
4. Video interpreter - available on demand without scheduling and delays of interpreting services.	NA	50,000	-	-
5. Fund Smart Screens - software for check-in, information, and payments outside of courtroom. From Capital 1 below.	NA	NA	35,000	35,000
Total Operating Enhancements	-	342,162	327,162	327,162
Capital Enhancements	FY17 Bdgt	FY18 Req	FY18 Rec	FY18 App

1. Fund Smart Screens - software for check-in,			Recommende	Recommende
information, and payments outside of courtroom.	NA	35,000	d, see	d, see
Moved to Enhancement 5.			Enhancement	Enhancement
			1 above.	1 above.
2. Improve bathrooms, repair elevator, air conditioning,			To be	To be
and external grounds.	NA	1,250,000	addressed	addressed
and external grounds.			with SPLOST.	with SPLOST.
3. Upgrade audiovisual systems in five courtrooms.	NA	171,624	-	-
Upgrade audiovisual systems in five courtrooms.  Total Capital Enhancements	NA -	171,624 1,456,624	-	-
,	NA -	,	-	-
,	NA - 4,489,455	,	- - 4,827,972	4,827,972
Total Capital Enhancements	-	1,456,624	- 4,827,972 42,789	- - 4,827,972 41,754

Transportation (05400)
Designated Fund (271)
FY18 Budget Process

Common Objects	FY16 Act	FY17 Bdgt	FY18 Req	FY18 App	Change	Change
51 - Personal Services	1,337,533	1,398,891	1,440,144	1,524,006	125,115	8.9%
52 - Purch Srvcs / Contracts	154,133	587,638	588,658	569,168	(18,470)	-3.1%
53 - Supplies	883,635	1,064,080	1,107,163	1,107,163	43,083	4.0%
54 - Capital Outlays	430	1,500	1,500	1,500	-	0.0%
55 - Interfund / Interdept	86,366	87,828	101,733	101,733	13,905	15.8%
61 - Other Financing Uses	-	-	89,007,747	-	-	#DIV/0!
Total	2,462,097	3,139,937	92,246,945	3,303,570	163,633	5.2%

Cost Centers	FY16 Act	FY17 Bdgt	FY18 Req	FY18 App	Change	Change
Admin (05407)	360,202	383,648	395,179	501,041	117,393	30.6%
Engineering Oper (05410)	36,853	-	-	-	-	#DIV/0!
Design & Survey (05415)	328,784	610,514	631,428	600,938	(9,576)	-1.6%
Construction Mgmt (05425)	122,492	126,876	89,170,803	152,056	25,180	19.8%
Land Acquisition (05430)	150,138	163,649	157,356	157,356	(6,293)	-3.8%
Support Services (05445)	761	-	-	-	-	#DIV/0!
Traffic Eng Admin (05460)	1,435,001	1,817,084	1,856,577	1,856,577	39,493	2.2%
Traffic Calming (05462)	12,993	12,111	12,579	12,579	468	3.9%
Signals (05466)	519	11,107	9,820	9,820	(1,287)	-11.6%
Signs & Paint (05467)	14,353	14,948	13,203	13,203	(1,745)	-11.7%
Total	2,462,096	3,139,937	92,246,945	3,303,570	163,633	5.2%

Position History	FT Positions
Pos Filled as of 12/31/2016	16
Pos Funded as of MY17	16
Pos Req to be Funded FY18	16
<b>Funded Position Recommend</b>	FT Positions
Positions Filled as of 9/1.	14
Positions (MY17 Level)	2
Positions (Enhancement)	1
Recommended Funded Pos.	17
FY16 Final Expenditures	2,462,097
FY17 Projected Expenditures	2,891,550
FY18 Approved Budget	3,303,570

Notes: Official request included SPLOST list. Those actions will be handled separately and were included for tracking purposes only.

Transportation (05400) Designated Fund (271) FY18 Budget Process

Base Budget	FY17 Bdgt	FY18 Req	FY18 Rec	FY18 App
51 - Personal Services. Autoloaded 14 positions, salaries dec from \$949K to \$856K. Benefits dec from \$449K to \$384K. [Rec: As requested.]	1,398,891	1,241,011	1,241,011	1,241,011
51a. Salary adjustment of base position, 1-FTE, Admin Spec (#099015), 2-FTE, Eng, Staff Senior (#99475)	-	-	41,292	41,292
51b. Fund filled position hired after 9/1/17 Req Tech (#80205). Fund a previously filled position Construction Inspector Sr (#99435).	-	-	124,841	124,841
52 - Purchased / Contracts. Cost associated with GA Power utility relocation costs	587,638	588,658	569,168	569,168
53 - Supplies. Request amount dedicated to electricity and gas. Utility cost increase by \$50K.	1,064,080	1,107,163	1,107,163	1,107,163
54 - Capital Outlays. CAD software purchase for engineers.	1,500	1,500	1,500	1,500
55 - Interfund / Interdept. \$13K increase in vehicle insurance, vehicle replacement, and overhead charge.	87,828	101,733	101,733	101,733
Changes to Base Budget	3,139,937	3,040,065	3,186,708	3,186,708
0 51	54751	E)/40 D	51/40 D	51/4.0 A
Operating Enhancements	FY17 Bdgt	FY18 Req	FY18 Rec	FY18 App
1. Fund/filled position after 9/1/17 Req Tech (#80205). Salary adjustment 1-FTE, Admin Spec (#099015)	NA	78,782	See base above 51a &	See base above 51a &
			210.	51b.
2. Fund/filled position Construction Inspector Sr (#99435). Salary adjustment for 1-FTE, Eng, Staff Senior (#99475).	NA	94,067	51b. See base above 51a & 51b.	See base above 51a & 51b.
(#99435). Salary adjustment for 1-FTE, Eng, Staff Senior	NA NA	94,067 26,284	See base above 51a &	See base above 51a &
(#99435). Salary adjustment for 1-FTE, Eng, Staff Senior (#99475).  3. Salary adjustment for 1-FTE, Eng, Staff Senior			See base above 51a & 51b. See base	See base above 51a & 51b. See base
<ul> <li>(#99435). Salary adjustment for 1-FTE, Eng, Staff Senior (#99475).</li> <li>3. Salary adjustment for 1-FTE, Eng, Staff Senior (#99475)</li> <li>4. Fund position 1 FTE at 12 months (#99460, Staff</li> </ul>			See base above 51a & 51b. See base above 51a.	See base above 51a & 51b. See base above 51a.
<ul> <li>(#99435). Salary adjustment for 1-FTE, Eng, Staff Senior (#99475).</li> <li>3. Salary adjustment for 1-FTE, Eng, Staff Senior (#99475)</li> <li>4. Fund position 1 FTE at 12 months (#99460, Staff Principal Engineer)</li> <li>Total Operating Enhancements</li> </ul>	NA -	26,284 199,133	See base above 51a & 51b. See base above 51a. 95,059	See base above 51a & 51b. See base above 51a. 95,059
<ul> <li>(#99435). Salary adjustment for 1-FTE, Eng, Staff Senior (#99475).</li> <li>3. Salary adjustment for 1-FTE, Eng, Staff Senior (#99475)</li> <li>4. Fund position 1 FTE at 12 months (#99460, Staff Principal Engineer)</li> <li>Total Operating Enhancements</li> </ul>	NA - FY17 Bdgt	26,284 199,133 FY18 Req	See base above 51a & 51b. See base above 51a. 95,059 95,059 FY18 Rec	See base above 51a & 51b. See base above 51a. 95,059 95,059
<ul> <li>(#99435). Salary adjustment for 1-FTE, Eng, Staff Senior (#99475).</li> <li>3. Salary adjustment for 1-FTE, Eng, Staff Senior (#99475)</li> <li>4. Fund position 1 FTE at 12 months (#99460, Staff Principal Engineer)</li> <li>Total Operating Enhancements</li> <li>Capital Enhancements</li> <li>1. (SPLOST) 1B Federal/State Matching Funds</li> </ul>	NA  -  FY17 Bdgt NA	26,284 199,133 FY18 Req 25,550,000	See base above 51a & 51b. See base above 51a. 95,059 95,059 FY18 Rec See SPLOST.	See base above 51a & 51b. See base above 51a. 95,059 95,059 FY18 App See SPLOST.
<ul> <li>(#99435). Salary adjustment for 1-FTE, Eng, Staff Senior (#99475).</li> <li>3. Salary adjustment for 1-FTE, Eng, Staff Senior (#99475)</li> <li>4. Fund position 1 FTE at 12 months (#99460, Staff Principal Engineer)</li> <li>Total Operating Enhancements</li> <li>Capital Enhancements</li> <li>1. (SPLOST) 1B Federal/State Matching Funds</li> <li>2. (SPLOST) 1C Pedestrian Improvements</li> </ul>	NA - FY17 Bdgt NA NA	26,284 199,133 FY18 Req 25,550,000 14,450,000	See base above 51a & 51b. See base above 51a. 95,059 95,059 FY18 Rec See SPLOST. See SPLOST.	See base above 51a & 51b. See base above 51a. 95,059 95,059 FY18 App See SPLOST. See SPLOST.
<ul> <li>(#99435). Salary adjustment for 1-FTE, Eng, Staff Senior (#99475).</li> <li>3. Salary adjustment for 1-FTE, Eng, Staff Senior (#99475)</li> <li>4. Fund position 1 FTE at 12 months (#99460, Staff Principal Engineer)</li> <li>Total Operating Enhancements</li> <li>Capital Enhancements</li> <li>1. (SPLOST) 1B Federal/State Matching Funds</li> <li>2. (SPLOST) 1C Pedestrian Improvements</li> <li>3. (SPLOST) 1D Transportation Enhancements</li> </ul>	FY17 Bdgt NA NA NA	26,284 199,133 FY18 Req 25,550,000 14,450,000 9,000,000	See base above 51a & 51b. See base above 51a. 95,059 95,059 FY18 Rec See SPLOST. See SPLOST.	See base above 51a & 51b. See base above 51a. 95,059 95,059 FY18 App See SPLOST. See SPLOST.
<ul> <li>(#99435). Salary adjustment for 1-FTE, Eng, Staff Senior (#99475).</li> <li>3. Salary adjustment for 1-FTE, Eng, Staff Senior (#99475)</li> <li>4. Fund position 1 FTE at 12 months (#99460, Staff Principal Engineer)</li> <li>Total Operating Enhancements</li> <li>Capital Enhancements</li> <li>1. (SPLOST) 1B Federal/State Matching Funds</li> <li>2. (SPLOST) 1C Pedestrian Improvements</li> <li>3. (SPLOST) 1D Transportation Enhancements</li> <li>4. (SPLOST) 1E Multi-Use Trails</li> </ul>	- FY17 Bdgt NA NA NA NA	26,284 199,133 FY18 Req 25,550,000 14,450,000 9,000,000 7,000,000	See base above 51a & 51b. See base above 51a. 95,059 95,059  FY18 Rec See SPLOST. See SPLOST. See SPLOST. See SPLOST.	See base above 51a & 51b. See base above 51a.  95,059  95,059  FY18 App See SPLOST. See SPLOST. See SPLOST. See SPLOST.
<ul> <li>(#99435). Salary adjustment for 1-FTE, Eng, Staff Senior (#99475).</li> <li>3. Salary adjustment for 1-FTE, Eng, Staff Senior (#99475)</li> <li>4. Fund position 1 FTE at 12 months (#99460, Staff Principal Engineer)</li> <li>Total Operating Enhancements</li> <li>Capital Enhancements</li> <li>1. (SPLOST) 1B Federal/State Matching Funds</li> <li>2. (SPLOST) 1C Pedestrian Improvements</li> <li>3. (SPLOST) 1D Transportation Enhancements</li> <li>4. (SPLOST) 1E Multi-Use Trails</li> <li>5. (SPLOST) 1F Bridge Repairs and Improvements</li> </ul>	FY17 Bdgt NA NA NA NA NA NA	26,284 199,133 FY18 Req 25,550,000 14,450,000 9,000,000 7,000,000 7,000,000	See base above 51a & 51b. See base above 51a. 95,059 95,059  FY18 Rec See SPLOST. See SPLOST. See SPLOST. See SPLOST. See SPLOST.	See base above 51a & 51b. See base above 51a. 95,059 95,059  FY18 App See SPLOST. See SPLOST. See SPLOST. See SPLOST. See SPLOST.
<ul> <li>(#99435). Salary adjustment for 1-FTE, Eng, Staff Senior (#99475).</li> <li>3. Salary adjustment for 1-FTE, Eng, Staff Senior (#99475)</li> <li>4. Fund position 1 FTE at 12 months (#99460, Staff Principal Engineer)</li> <li>Total Operating Enhancements</li> <li>Capital Enhancements</li> <li>1. (SPLOST) 1B Federal/State Matching Funds</li> <li>2. (SPLOST) 1C Pedestrian Improvements</li> <li>3. (SPLOST) 1D Transportation Enhancements</li> <li>4. (SPLOST) 1E Multi-Use Trails</li> </ul>	- FY17 Bdgt NA NA NA NA	26,284 199,133 FY18 Req 25,550,000 14,450,000 9,000,000 7,000,000	See base above 51a & 51b. See base above 51a. 95,059 95,059  FY18 Rec See SPLOST. See SPLOST. See SPLOST. See SPLOST.	See base above 51a & 51b. See base above 51a.  95,059  95,059  FY18 App See SPLOST. See SPLOST. See SPLOST. See SPLOST.

8. (SPLOST) 1I CID Matching Funds	NA	1,500,000	See SPLOST.	See SPLOST.
9. (SPLOST) 1J Corridor Beautification	NA	1,250,000	See SPLOST.	See SPLOST.
10. (SPLOST) 1K Public Transportation Shelters	NA	150,000	See SPLOST.	See SPLOST.
11. (SPLOST) 1L Project Management	NA	9,701,074	See SPLOST.	See SPLOST.
12. (SPLOST) 1M Commission District Projects	NA	7,056,673	See SPLOST.	See SPLOST.
Total Capital Enhancements	-	89,007,747	-	-
Total Budget	3,139,937	92,246,945	3,281,767	3,281,767
Compensation Adjustment Estimate	NA	NA	16,342	21,803
Final Budget	3,139,937	92,246,945	3,298,109	3,303,570

Transportation (05400)
Street Lights Fund (211)
FY18 Budget Process

Common Objects	FY16 Act	FY17 Bdgt	FY18 Req	FY18 App	Change	Change
51 - Personal Services	31,281	81,533	89,407	91,221	9,688	11.9%
53 - Supplies	4,053,124	4,790,775	4,790,775	4,790,775	-	0.0%
57 - Other Costs	-	1,266,825	1,266,825	1,266,825	-	0.0%
Total	4,084,405	6,139,133	6,147,007	6,148,821	9,688	0.2%

Cost Centers	FY16 Act	FY17 Bdgt	FY18 Req	FY18 App	Change	Change
Streetlights (05480)	4,084,605	6,139,133	6,147,007	6,148,821	9,688	0.2%
Total	4,084,605	6,139,133	6,147,007	6,148,821	9,688	0.2%

Position History	FT Positions
Pos Filled as of 12/31/2016	-
Pos Funded as of MY17	1
Pos Req to be Funded FY18	1
Funded Position Recommend	FT Positions
Positions Filled as of 9/1.	_
Positions (Other)	1
Recommended Funded Pos.	1
FY15 Final Expenditures	5,423,794
FY16 Final Expenditures	4,084,605
FY17 Projected Expenditures	4,636,663
FY18 Approved Budget	6,148,821



Transportation (05400) Street Lights Fund (211) FY18 Budget Process

Base Budget	FY17 Bdgt	FY18 Req	FY18 Rec	FY18 App
51 - Personal Services. Base salary budget funds 0	81,533	_	_	
positions; 1 funded at MY17.	01,555			
51a - Personal Services. 1 position filled as of 9/30/17	_	_	89,407	89,407
(Engineer, Staff Sr (#99475)). [Rec: As is]			05,407	05,407
53 - Supplies. Cost associated with utilities	4,790,775	4,790,775	4,790,775	4,790,775
57 - Other Costs. FY18 budget amount to reflect	1,266,875	1,266,825	1,266,825	1,266,825
reserve for appropriation.	1,200,873	1,200,823	1,200,823	1,200,823
Changes to Base Budget	6,139,183	6,057,600	6,147,007	6,147,007
Operating Enhancements	FY17 Bdgt	FY18 Req	FY18 Rec	FY18 App
1. Fund 1 FTE, Engineer, Staff Sr (#99475) @ 12			See base	See base
months.	NA	89,407	budget above	budget above
monuis.			51a.	51a.
Total Operating Enhancements	-	89,407	-	-
	·			
Capital Enhancements	FY17 Bdgt	FY18 Req	FY18 Rec	FY18 App
1. NA	NA	-	-	-
Total Capital Enhancements	-	-	-	-
	·		·	·
Total Budget	6,139,183	6,147,007	6,147,007	6,147,007
Compensation Adjustment Estimate	NA	NA	1,151	1,814
Final Budget	6,139,183	6,147,007	6,148,158	6,148,821


Vehicle Replacement (01300) Vehicle Replacement Fund (621) FY18 Budget Process

Common Objects	FY16 Act	FY17 Bdgt	FY18 Req	FY18 App	Change	Change
52 - Purch Srvcs / Contracts	-	-	2,400	2,400	2,400	#DIV/0!
54 - Capital Outlays	15,902,861	48,150,578	43,142,000	75,073,571	26,922,993	55.9%
55 - Interfund / Interdept	6,739	234,600	-	-	(234,600)	-100.0%
57 - Other Costs	-	-	-	1,000,000	1,000,000	#DIV/0!
58 - Debt Services	373,567	300,000	225,000	225,000	(75,000)	-25.0%
61 - Other Financing Uses	1,970,000	100,000	-	-	(100,000)	-100.0%
Total	18,253,167	48,785,178	43,369,400	76,300,971	27,515,793	56.4%

Cost Centers	FY16 Act	FY17 Bdgt	FY18 Req	FY18 App	Change	Change
Vehicle Replacement (01310)	18,253,167	45,602,300	43,369,400	76,300,971	30,698,671	67.3%
Vehicle Additions To Fleet (013	-	3,182,878	-	-	(3,182,878)	-100.0%
Total	18,253,167	48,785,178	43,369,400	76,300,971	27,515,793	56.4%

Position History	FT Positions
Pos Filled as of 12/31/2016	-
Pos Funded as of MY17	
Pos Filled as of 9/30/2017	
Pos Req to be Funded FY18	-
<b>Funded Position Recommend</b>	FT Positions
Pos Filled as of 9/1/2017	-
Positions (Previously Filled)	-
Positions (Other)	-
Positions (Enhancements)	-
Recommended Funded Pos.	-
Projected Attrition (FTE)	-
Net Positions Recommended	-
FY16 Final Expenditures	18,253,167
FY17 Projected Expenditures	48,785,178

FY18 Approved Budget



3/1/2018 305

76,300,971

Vehicle Replacement (01300) Vehicle Replacement Fund (621) FY18 Budget Process

Base Budget	FY17 Bdgt	FY18 Req	FY18 Rec	FY18 App
52 - Purchased / Contracts.	-	2,400	2,400	2,400
54 - Capital Outlays.	48,150,578	43,142,000	42,113,571	42,113,571
55 - Interfund / Interdept.	234,600	-	-	-
57 - Other Costs			1 000 000	1 000 000
Reserve for early replacements.	-	-	1,000,000	1,000,000
58 - Debt Services.	300,000	225,000	225,000	225,000
61 - Other Financing Uses.	100,000	-	-	-
Changes to Base Budget	48,785,178	43,369,400	43,340,971	43,340,971
Operating Enhancements	FY17 Bdgt	FY18 Req	FY18 Rec	FY18 App
1. Amendment 2-27-18 [Encumbrance Carry-Forward]	NA	-	-	32,960,000
Total Operating Enhancements	-	-	-	32,960,000
Capital Enhancements	FY17 Bdgt	FY18 Req	FY18 Rec	FY18 App
1. NA	NA	-	-	
Total Capital Enhancements	-	-	-	-
Total Budget	48,785,178	43,369,400	43,340,971	76,300,971

Victim Assistance (03100)
Victim Assistance Fund (206)
FY18 Budget Process

Common Objects	FY16 Act	FY17 Bdgt	FY18 Req	FY18 App	Change	Change
52 - Purch Srvcs / Contracts	20,171	25,200	20,000	20,000	(5,200)	-20.6%
57 - Other Costs	-	49,000	37,711	37,711	(11,289)	-23.0%
61 - Other Financing Uses	1,124,347	929,565	849,553	849,553	(80,012)	-8.6%
Total	1,144,518	1,003,765	907,264	907,264	(96,501)	-9.6%

Cost Centers	FY16 Act	FY17 Bdgt	FY18 Req	FY18 App	Change	Change
District Attorney (03100)	1,144,518	1,003,765	907,264	907,264	(96,501)	-9.6%
Total	1,144,518	1,003,765	907,264	907,264	(96,501)	-9.6%

Position History	FT Positions
Pos Filled as of 12/31/2016	-
Pos Funded as of MY17	-
Pos Req to be Funded FY18	-
	_
Funded Position Recommend	FT Positions
No positions	NA
FY16 Final Expenditures	1,144,518
FY17 Projected Expenditures	955,238
FY18 Approved Budget	907.264

Notes: The fund consists of DeKalb County's appropriation of an additional 5% penalty assessment imposed upon criminal offense fines (O.C.G.A. 15-21-131).

Victim Assistance (03100) Victim Assistance Fund (206) FY18 Budget Process

Base Budget	FY17 Bdgt	FY18 Req	FY18 Rec	FY18 App
52 - Purchased / Contracts. Projected decrease in	25,200	20,000	20,000	20,000
revenue.	23,200	20,000	20,000	20,000
57 - Other Costs.	49,000	37,711	37,711	37,711
61 - Other Financing Uses. \$509,732 to General Fund and \$339,821 to agencies.	929,565	849,553	849,553	849,553
Changes to Base Budget	1,003,765	907,264	907,264	907,264
Operating Enhancements	FY17 Bdgt	FY18 Req	FY18 Rec	FY18 App
1. NA	NA	-	-	-
Total Operating Enhancements	-	-	-	-
Capital Enhancements	FY17 Bdgt	FY18 Req	FY18 Rec	FY18 App
1. NA	NA	-	-	-
Total Capital Enhancements	-	-	-	-
Total Budget	1,003,765	907,264	907,264	907,264

Water & Sewer (08000) Water & Sewer Sinking Fund (514) FY18 Budget Process

Common Objects	FY16 Act	FY17 Bdgt	FY18 Req	FY18 App	Change	Change
58 - Debt Services	65,779,600	66,044,649	65,984,094	65,984,094	(60,555)	-0.1%
61 - Other Financing Uses	-	-	-	-	-	#DIV/0!
Total	65,779,600	66,044,649	65,984,094	65,984,094	(60,555)	-0.1%
Cost Centers	FY16 Act	FY17 Bdgt	FY18 Req	FY18App	Change	Change
Watershed Mgmt - Sinking Fund 08098	65,779,600	66,044,649	65,984,094	65,984,094	(60,555)	-0.1%
Total	65,779,600	66,044,649	65,984,094	65,984,094	(60,555)	-0.1%

Position History	FT Positions
Pos Filled as of 12/31/2016	-
Pos Funded as of MY17	-
Pos Filled as of 9/30/2017	-
Pos Req to be Funded FY18	-
Funded Position Recommend	FT Positions
Positions Autoloaded (Filled)	-
Positions (Previously Filled)	-
Positions (Other)	-
Positions (Enhancements)	-
Recommended Funded Pos.	-
Projected Attrition (FTE)	-
Net Positions Recommended	-
FY16 Final Expenditures	65,779,600
FY17 Projected Expenditures	66,044,649
FY18 Approved Budget	65,984,094

Notes: This department is responsible for the payment of principal and interest on Revenue Bond issues and to maintain required reserves. Revenue is derived from a transfer of funds from the Water and Sewerage System Revenue Fund (511) and from earnings on Sinking Fund investments. There are currently five series outstanding: 2006B Refunding, 2010 RZB, 2011, 2013 Refunding, and 2015 Refunding. Collectively, the outstanding principal balance as of 1/1/2018 will be \$785,885,000. The outstanding interest balance assuming all series go to maturity will be \$493,335,367.14. The series with the latest maturity is the Series 2011 which will mature in 2041.

Water & Sewer (08000) Water & Sewer Sinking Fund (514) FY18 Budget Process

FY17 Bdgt	FY18 Req	FY18 Rec	FY18 App
66,044,649	65,984,094		
		10 000 020	19,089,838
		19,069,636	19,069,636
		2 905 112	2,805,112
		2,803,112	2,803,112
		26 125 462	26,135,463
		20,133,403	20,133,403
		12 220 625	12,338,625
		12,336,023	12,336,023
		5 595 056	5,585,056
		3,383,030	3,383,030
		30,000	30,000
-	-	-	
66,044,649	65,984,094	65,984,094	65,984,094
FY17 Bdgt	FY18 Req	FY18 Rec	FY18 App
NA	NA	NA	NA
-	-	-	-
FY17 Bdgt	FY18 Req	FY18 Rec	FY18 App
NA	NA	NA	NA
-	-	-	-
66,044,649	65,984,094	65,984,094	65,984,094
	- 66,044,649 - 66,044,649 FY17 Bdgt NA - FY17 Bdgt	66,044,649 65,984,094  66,044,649 65,984,094  FY17 Bdgt FY18 Req NA NA FY17 Bdgt FY18 Req NA NA	66,044,649 65,984,094  19,089,838  2,805,112  26,135,463  12,338,625  5,585,056  30,000  66,044,649 65,984,094  FY17 Bdgt FY18 Req FY18 Rec NA NA NA  FY17 Bdgt FY18 Req FY18 Rec NA NA NA  FY17 Bdgt FY18 Req FY18 Rec NA NA NA

Watershed Management (08000) Water & Sewer Fund (511) FY18 Budget Process

Common Objects	FY16 Act	FY17 Bdgt	FY18 Req	FY18 App	Change	Change
51 - Personal Services	41,249,575	50,574,770	55,426,845	50,521,213	(53,557)	-0.1%
52 - Purch Srvcs / Contracts	18,902,023	29,064,372	27,700,604	27,238,124	(1,826,248)	-6.3%
53 - Supplies	23,505,472	30,542,247	29,144,847	28,826,392	(1,715,855)	-5.6%
54 - Capital Outlays	960,342	4,333,405	2,403,506	2,371,958	(1,961,447)	-45.3%
55 - Interfund / Interdept	15,058,652	12,367,229	17,975,833	16,112,778	3,745,549	30.3%
57 - Other Costs	19,459,700	18,399,481	18,700,225	18,751,702	352,221	1.9%
61 - Other Financing Uses	150,276,214	101,583,996	95,514,553	90,677,194	(10,906,803)	-10.7%
70 - Retirement Services	116,657	117,572	116,657	116,657	(916)	-0.8%
Total	269,528,636	246,983,072	246,983,070	234,616,017	(12,367,055)	-5.0%
Cost Centers	FY16 Act	FY17 Bdgt	FY18 Req	FY18 App	Change	Change
Director's Office (08001)	5,621,366	8,045,799	9,935,254	9,946,543	1,900,744	23.6%
Admin & Fiscal Ctrl (08002)	9,699,903	10,708,717	11,104,444	10,801,683	92,966	0.9%
Warehouse (08003)	1,153,254	2,241,145	2,154,269	2,108,560	(132,585)	-5.9%
Collection Svcs (08004)	2,236,266	3,720,562	5,155,566	4,921,111	1,200,549	32.3%
Rev Collections (08005)	28,861	171,714	370	-	(171,714)	-100.0%
Debt Services (08006)	66,970,941	66,044,649	65,954,093	65,984,093	(60,556)	-0.1%
Rsv & Trfer to R&E (08007)	82,982,669	35,161,648	29,132,369	24,315,402	(10,846,247)	-30.8%
GPS/GIS/Data Mgmt (08009)	1,686,048	2,259,599	2,036,793	1,935,321	(324,278)	-14.4%
Eng Dsgn/Svy/Land Acq						#DIV /OI
(08010)	60	-	-	-	-	#DIV/0!
IT Support (08015)	531,779	1,418,448	1,922,870	1,743,623	325,175	22.9%
P&E Eng Plng (08018)	-	-	-	-	-	#DIV/0!
F&T Admin & Supv (08019)	6,551	10,010	13,581	13,581	3,571	35.7%
P&M Admin & Supv (08020)	293,521	407,204	428,220	408,778	1,574	0.4%
Water Production Ops	C 201 12C	0.245.274	0.707.246	0.044.264	1 (20 007	10.00/
(08021)	6,381,126	8,215,374	9,797,216	9,844,361	1,628,987	19.8%
Water Maint (08022)	3,145,551	4,653,346	6,306,267	6,220,613	1,567,267	33.7%
Water Laboratory (08023)	743,105	1,158,020	1,451,986	1,409,017	250,997	21.7%
Sewer Lab Admin & Supv	244.065	222.044	/4 F2C)		(222.044)	100.00/
(08024)	241,065	322,941	(1,526)	-	(322,941)	-100.0%
Sewer Laboratory (08025)	626,785	748,760	956,265	989,854	241,094	32.2%
Sewer Monitoring (08026)	527,162	342,843	1,690,794	500,835	157,992	46.1%
WPC Snapfgr Plants (08028)	7,509,692	10,126,561	5,744,176	7,116,673	(3,009,888)	-29.7%
Collection System (08029)	658,430	1,114,424	1,202,238	1,202,238	87,814	7.9%
WPC Pole Brdg Crk Plant	2.046.075	7 700 046	2 024 762	2 002 007	(2.076.040)	40.00/
(08030)	2,816,975	7,780,816	3,834,762	3,903,997	(3,876,819)	-49.8%
	720 607	4 004 670	4 0 4 2 0 2 0	1 024 224	(50.257)	2.50/
WPC Pole Brdg Maint (08032)	730,697	1,981,678	1,943,028	1,931,321	(50,357)	-2.5%
WPC FAC Maint (08033)	5,017,534	5,698,198	5,800,658	5,700,051	1,853	0.0%
WPC Plants Operated by						
Others (08034)	19,207,106	18,000,000	18,500,678	18,500,678	500,678	2.8%

C&M Div Mgmt & Admin	12 267 122	12 500 226	12.052.220	11 575 710	(1.014.626)	8.1%
(08035)	13,267,133	12,590,336	12,053,229	11,575,710	(1,014,626) -8	5.170
Technical Services (08036)	3,689,758	5,907,188	6,150,976	5,563,622	(343,566) -5	5.8%
Dist 1-Maint (08037)	10,936,168	13,101,938	16,281,354	14,547,207	1,445,269 13	1.0%
Construction (08038)	8,461,981	9,218,219	7,335,062	6,540,458	(2,677,761) -2	9.0%
Dist 2-Maint (08040)	10,705,945	14,333,860	15,947,855	13,159,971	(1,173,889) -8	8.2%
Dist 3-Maint (08041)	853,608	1,471,663	550,558	546,221	(925,442) -6	2.9%
Compliance (08042)	2,786,819	2,018,742	5,879,097	5,550,963	3,532,221 17	75.0%
Watershed Protection (08045)	10,775	1,838,483	1,020,568	933,532	(904,951) -4	9.2%
Capitalization Acct (08050)	-	(3,829,813)	(3,300,000)	(3,300,000)	529,813 -1	.3.8%
Total	269,528,636	246,983,072	246,983,070	234,616,017	(12,367,055) -5	5.0%

Pos Filled as of 12/31/2016	601
Pos Funded as of MY17	730
Pos Filled as of 9/30/2017	633
Pos Req to be Funded FY18	728
Funded Position Recommend	FT Positions
Positions Filled as of 9/1.	638
Positions (Previously Filled)	25
Positions (Enhancements)	24
Recommended Funded Pos.	687
FY16 Final Expenditures	269,528,636
FY17 Projected Expenditures	228,952,428
FY18 Approved Budget	234,616,017

**FT Positions** 

**Position History** 

The Water and Sewer Operating Fund consist of four primary parts: Operations, Renewal and Extension (sometime thought of as pay as you go capital), Debt (or Sinking Fund), and Water Billing. All four aspects are paid for entirely by water and sewer fees.

Watershed Management (08000) Water & Sewer Fund (511) FY18 Budget Process

Base Budget	FY17 Bdgt	FY18 Req	FY18 Rec	FY18 App
51 - Personal Services. Base salary budget funds 638 positions; 730 funded at MY17. Salaries decreased from \$33.3M to \$31.7MK. \$2.8M was removed from Salaries - Adjustments for performance-based salary increases and is included in enhancements. Salary increases will be addressed separately. Benefits increased from \$17.2M to \$15.5M. [Recommended as adjusted.]	50,574,770	47,222,996	47,083,467	47,083,467
51a - Fund Systems Administrator position (08015 - IT Support) with tools and equipment that is in interview process. [Recommended as adjusted.]	NA	170,868	162,489	162,489
51b - Fund 8 positions (08022 - Water Maintenance) in hiring process (1 Plant Maintenance Assistant Superintendent, 3 Electrical / Instrumentation Technicians, and 4 Industrial Maintenance Technicians) for 12 months and 2 new vehicles. [Recommended].	NA	684,177	684,177	684,177
51c - Fund 3 vacant positions (08042 Compliance) in hiring process (1 Administrative Assistant, 1 WM Compliance Inspector, and 1 Cross Connection Specialist) for 12 months. [Recommended.]	NA	203,331	203,331	203,331
51d Transfer 1 position (08024 Sewer Lab Admin) Assistant Lab Supervisor for 12 months to 08025. No staff will remain in cost center. [Recommended, but recalculated.]	NA	(75,723)	(74,197)	(74,197)
51 e - Transfer - Transfer 1 Assistant Lab Supervisor (08025 Sewer Laboratory) from 08024 for 12 months. [Recommended, but recalculated.]	NA	86,090	74,197	74,197
51f - Fund Sewer Monitoring. 2 Environmental Technicians (08026 Sewer Monitoring) for 12 months that are currently in the hiring process.  [Recommended.]	NA	94,701	94,701	94,701

982,212 982,	212 982,212
7,202,212 27,230 <i>,</i>	681 27,230,681
3,701,559 28,764,	159 28,764,159
2,248,408 2,322,	958 2,322,958
2,781,324 14,361,	049 14,361,049
3,700,225 18,751,	702 18,751,702
5,514,553 90,677,	194 90,677,194
116,657 116,	657 116,657
,633,590 231,434,	777 231,434,777
(10 D 5)(10 D	5)/40.4
18 Req FY18 Re	ec FY18 App
.,847,837	
398,187	
30,000	
	2,202,212 27,230, 2,701,559 28,764, 2,248,408 2,322, 2,781,324 14,361, 3,700,225 18,751, 3,514,553 90,677, 116,657 116, 1,633,590 231,434, 18 Req FY18 Research

3. VEH: Directors Office (08001) - Add vehicle for Public Relations Division which has been requested and approved in the last two budget cycles. One vehicle has been retired. [Not Recommended.]	NA	30,000	-	-
4. Directors Office (08001) Fund 2 vacant positions (Management Analyst II and Accountant Senior) for 12 months for the Finance Division. [Not Recommended.]	NA	181,013	-	-
5. Admin & Fiscal Control (08002). 2 Safety Officers for 8 months and vehicles. [Not Recommended.]	NA	145,300	-	-
6. Warehouse (08003) 2 New Staff (1 Warehouse Supervisor and 1 Supply Specialist) for 8 months to assist in the management of 5 warehouse locations. [Recommended.]	NA	72,608	72,608	72,608
7. Project New Day (08004) Added 29 staff positions without vehicles previously. Enhancement will provide vehicles for staff. [Recommended pending requested information.]	NA	687,984	687,984	687,984
8. EQP: GPS/GIS/Data Management (08009) Replace field locating equipment which is in fair to poor condition. [Recommended.]	NA	49,200	49,200	49,200
9. IT Support (08015) 1 new Systems Administrator) for 12 months. Additional staff to support hardware and software needs. [Not Recommended.]	NA	170,868	-	-
10. VEH: 08021 - Additional Vehicles for Plant Operations Superintendents. [Not Recommended.]	NA	60,000	-	-
11. VEH/HEAVY EQP: 08028 Sewer - WPC Snapfinger. Add Kubota to facilitate collection of stormwater samples and inspection of manholes adjacent to Snapfinger plant. [Recommended.]	NA	15,000	15,000	15,000
12. VEH/HEAVY EQP: Sewer- WPC Pole Bridge (08030) Add Kubota to facilitate collection of stormwater samples and inspection of manholes adjacent to Pole Bridge plant. [Recommended.]	NA	15,000	15,000	15,000

13. Technical Services (08036) Create 3 new positions (1 Construction & Operations Manager, and 2 Construction Inspectors, Senior) for 8 months. Includes \$75K in pickup trucks. The Emergency Response and Special Projects Team will be responsible for supporting Consent Decree activities, responding to sewer and water emergencies, completing special projects and acting as the liaison between Engineering and Construction Management Services (ECMS) and the Operations Divisions under Capital Improvements Projects (CIP). This division will help with standardizing operational processes across multiple departments and implementing more efficient operations. The division will report under ECMS. [Not Recommended.]	NA	275,112	-	-
14. Sewer - District 1 (08037) 22 New Staff (1 General Foreman, 2 Construction Inspectors, 17Crew Workers, 1 Heavy Equipment Operator, 1 Equipment Operator, Senior) for 8 months. To perform more internal cleaning and increase response time for sanitary sewer overflow. Additional vehicles \$2.0M. [Recommend 1 General Foreman, 1 Construction Inspector, 8 Crew Workers, 1 Heavy Equipment Operator, 1 Equipment Operator and associated equipment and vehicles.]	NA	2,897,530	1,493,527	1,493,527
15. Water - Meters (08038) - 9 New Staff (1 General Foreman, 1 Construction Inspector, 2 Crew Leaders, 5 Crew Workers, \$309K) for 8 months. Expansion of meter testing program along with necessary vehicles (\$271K). [Not Recommended.]	NA	696,018	-	-
16. Water - Maintenance (08040) 14 New Staff (1 General Foreman, 1 Construction Inspector, 5 Crew Supervisors, 1 Heavy Equipment Operator, and 6 Crew Workers) for 8 months . Additional staff members, vehicles (\$1.7M), and equipment for water system maintenance program to keep from being audited by state thus keeping us in compliance with current water regulations such as droughts and miscalculated water bills. [Not Recommended.]	NA	2,391,454	_	-
17. Compliance (08042) - 1 New Employee (Engineer, Staff Principal) for 12 months. To address increased workload and provide succession planning. [Not Recommended.]	NA	131,850	-	-

				_
18. Sewer Monitoring (08026) - 4 New Employees (3 Compliance Inspectors and 1 Project Coordinator) for 12 months. Includes \$350K for Equipment and \$110K for Vehicles. Re-initiate the Stream and Water Quality Assessment Program for post-major spills. [Not Recommended.]	NA	1,167,483	-	-
19. WM Protection (08045) - 2 New Employees (2 WM Compliance Inspectors) for 8 months . Increase of identified industrial customers, permitting and service timeframes significantly increased. Dentists added to program due to dental amalgam - self funded through surcharges, permit fees and violation penalties. [Not Recommended.]	NA	87,036	-	-
Total Operating Enhancements	-	12,349,480	2,333,319	2,333,319
Capital Enhancements	FY17 Bdgt	FY18 Req	FY18 Rec	FY18 App
1. Hansen/Project Dox Year 4 of 5. Added by Analyst (\$108,695)	NA	-	Recommende d in CIP	Recommende d in CIP
Total Capital Enhancements	-	-	-	-
Total Budget	246,983,072	246,983,070	233,768,096	233,768,096
Compensation Adjustment Estimate	NA	NA	730,881	847,921
Final Budget	246,983,072	246,983,070	234,498,977	234,616,017

Workers Comp (01000) Workers Comp (632) FY18 Budget Process

Common Objects	FY16 Act	FY17 Bdgt	FY18 Req	FY18 App	Change	Change
51 - Personal Services		304,085	435,341	385,162	81,077	26.7%
52 - Purch Srvcs / Contracts	336,857	358,500	308,500	305,077	(53,423)	-14.9%
55 - Interfund / Interdept	7,115,988	5,425,000	5,425,000	5,425,000	-	0.0%
57 - Other Costs		136,480	386,630	384,761	248,281	181.9%
61 - Other Financing Uses	750,000			-	-	#DIV/0!
Total	8,202,845	6,224,065	6,555,471	6,500,000	275,935	4.4%

Cost Centers	FY16 Act	FY17 Bdgt	FY18 Req	FY18 App	Change	Change
Workers Compensation (01010	8,202,845	6,224,065	6,555,471	6,500,000	275,935	4.4%
Total	8,202,845	6,224,065	6,555,471	6,500,000	275,935	4.4%

Position History	FT Positions
Pos Filled as of 12/31/2016	-
Pos Funded as of MY17	4
Pos Filled as of 9/30/2017	4
Pos Req to be Funded FY18	6
Funded Position Recommend	FT Positions
Positions Filled as of 11/17	4
Positions (Previously Filled)	-
Positions (Transfer)	1
Positions (Enhancements)	-
Recommended Funded Pos.	5
Projected Attrition (FTE)	-
Net Positions Recommended	5
FY16 Final Expenditures	8,202,845
FY17 Projected Expenditures	6,137,937
FY18 Approved Budget	6,500,000

## Notes:

- Until FY16, all positions that worked in the workers compensation function were funded in the General Fund in the Finance department. In FY16, one new position was added. In FY17, three positions were transferred from the Risk Management unit (02160) in Finance in the General Fund.
- An additional position is recommended to be transferred from Finance for FY18.
- Approximately \$12M is held in reserve in balance sheet liability accounts for estimated short- and long-term future costs. This reduces the necessity for a large expense reserve.
- The Workers Compensation Fund is funded by allocating an estimated total cost to departments with claims in the 12-month period prior to the budgeting period.
- Workers compensation medical and compensation expenses are centrally budgeted in cost center 01010, but the actual expenses are charged to various operating cost centers throughout the county structure, but remain funded by the Workers Compensation Fund.
- The Workers Compensation Fund and the Risk Management Fund are actually considered as one unit for purposes of public and financial reporting, but are operationally separate within the internal reporting structure and for purposes of appropriation.

Workers Comp (01000) Workers Comp (632) FY18 Budget Process

Base Budget	FY17 Bdgt	FY18 Req	FY18 Rec	FY18 App
51 - Personal Services. Base salary budget funds 4 positions; 4 funded at MY17. Salaries decr from \$225K to \$217K. Benefits inc from \$79K to \$96K. [Rec: As requested.]	304,085	313,032	313,032	313,032
52 - Purchased / Contracts. Other Professional Svcs \$300K: bill review services, filing services, temp labor. [Rec: As requested.]	358,500	308,500	308,500	308,500
52a - Offset for 3%				(3,423)
55 - Interfund / Interdept. Medical charges and compensation payments. These expenses are charged to many operating cost centers, but within the Workers Compensation Fund. [Rec: As requested.]	5,425,000	5,425,000	5,425,000	5,425,000
57 - Other Costs. Workers compensation reserves. [Rec: As requested.]	136,480	386,630	384,761	384,761
Changes to Base Budget	6,224,065	6,433,162	6,431,293	6,427,870
Operating Enhancements	FY17 Bdgt	FY18 Req	FY18 Rec	FY18 App
1. Transfer in Position 00188 (99015 Admin Specialist) from 02160 in Gen Fund	NA	66,838	66,838	66,838
2. Fund Position 15506.	NA	55,471	Not Recommende d; position already funded.	Not Recommende d; position already funded.
Total Operating Enhancements	-	122,309	66,838	66,838
Capital Enhancements 1.	FY17 Bdgt NA	FY18 Req	FY18 Rec	FY18 App
Total Capital Enhancements		-	-	- -
Total Budget	6,224,065	6,555,471	6,498,131	6,494,708
Compensation Adjustment Estimate	NA	NA	1,869	5,292
Final Budget	6,224,065	6,555,471	6,500,000	6,500,000