DEKALB

COMMISSION DISTRICT 1 PROFILE

Produced By DeKalb County Planning and Sustainability Long Range Division















COMMISSION DISTRICT 1

Commission District 1 covers much of northern DeKalb County, including the cities of Dunwoody, Chamblee, and Doraville, and 71% of the city of Tucker. 74% of the district's population lives in incorporated areas, while 26% lives in unincorporated DeKalb. Some notable landmarks in the district include DeKalb-Peachtree Airport in Chamblee, State Farm Campus in Dunwoody, Henderson Park in Tucker, the Mercer University Atlanta Campus, and the new Assembly Atlanta studio in Doraville. The district has been represented by Commissioner Robert Patrick since January 1, 2021.

District Landmarks









Robert Patrick has served as District 1
Commissioner since 2021



POPULATION CHARACTERISTICS

COMMISSION DISTRICT 1



9.2% No High School Diploma



15.4% High School Graduate

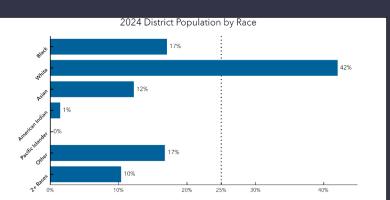


Bachelor's Degree or Higher



POPULATION TRENDS AND KEY FEATURES

The district had a population of about 155K in the 2024 Census, up 12K from 2010. The district experienced a population recovery in the 2010s after going through a decline in the 2000s, with the population now back up to previous levels.



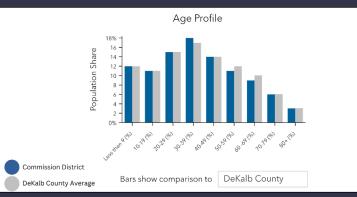
Mercer University Atlanta Campus

36.3

Median Age

155,071

Total Population





share of people in their 50s and 60s compared to the county as a whole. The district is racially diverse and majority-minority, with Whites as the largest racial group. (Source: US Census)

Buford Highway Farmer's Market c. Wendy Zheng

HOUSING CHARACTERISTICS

COMMISSION DISTRICT 1

HOUSING AND INCOME



\$94,693
Median Household Income

\$57,040
Per Capita
Income



62,417

Households

2.4
Average Size of Household

This district has a median household income of \$94K, which is above the county average of \$77K (Source: US Census Bureau).

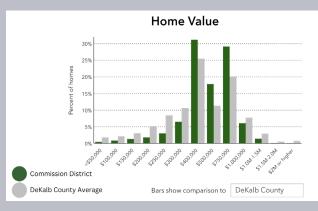


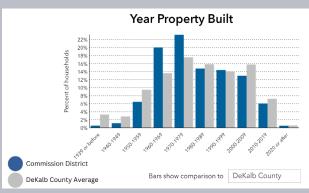


Homeowners with a Mortgage

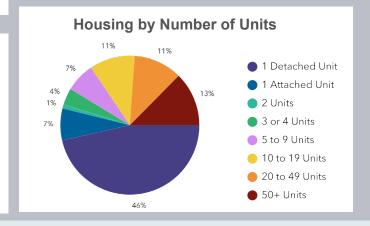


The vast majority of housing in the district was built post-1960, with the largest share being built in the 1960s and 1970s. New housing construction dropped off significantly during and after the Great Recession. The district is fairly evenly split between owners and renters, with owners having a slight majority. (Source: ACS 2024)









ECONOMIC CHARACTERISTICS

COMMISSION DISTRICT 1



BUSINESS



9,428 **Total Businesses**



100,314 **Total Employees**



Unemployment Rate

EMPLOYMENT TYPE



At 71%, the overwhelming majority of the workforce in District 1 is classified as "White Collar", a category that includes most office and professional jobs. The unemployment rate for the district is below the county average of 4%. (Source: ACS 2024)

TRANSPORTATION TO WORK



Drove Alone to Work



12% Carpooled



Took Public Transportation



Took a Taxicab

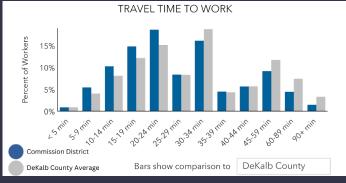


Walked to Work



Worked at Home

The overwhelming majority of workers in District 1 commute to work via automobile, with most of those driving alone. Despite the presence of a MARTA rail line in the district, only 5% of workers take public transportation. Most workers in the district have a commute time of between 20 and 34 minutes. The workforce is fairly evenly split between people who work inside of DeKalb County and people who work outside it. (Source: ACS 2024)





55% Worked In **DeKalb County**



45% **Worked Outside DeKalb County**

COMMUNITY RESOURCES

COMMISSION DISTRICT 1







ENTERTAINMENT

Film, Music, Digital Entertainment
DeKalb Entertainment Commission
dekalbentertainment.com

BUSINESS TOOLS

Business License and Permitting Planning and Sustainability www.dekalbcountyga.gov/planning

Start a Business & Growth ToolsDecide DeKalb Development Authority
www.decidedekalb.com

Connections, Advocacy, & Training DeKalb Chamber of Commerce www.dekalbchamber.org

Housing Resources & Solutions Housing Authority of DeKalb County www.dekalbhousing.org



FAMILY RESOURCES

Surviving Hardships Human Services - 404.270.1178

Job Training or Career Change Worksource DeKalb - 404.687.3400

Aging in Place & Youth Engagement Human Services, Youth Services - 404.210.1697 Human Services, Office of Aging - 770.322.2950

Housing Services
Community Development - 407.371.2727
Coordinated Entry Referral - 404.687.3500
Integrated Community Care Initiative - 404.371.6333

PLANNING RESOURCES

Community Engagement

Engage DeKalb

https://engagedekalb.dekalbcountyga.gov/

Demographic Information and Application TrackerDeKalb Community Atlas
https://arcg.is/0ySrmK

Business License, Permit, and Zoning Guide Knowledge Quest app.oncamino.com/dekalb_county



HELP CENTERS & CRISIS HOTLINES







Citizen Help Center - 311

Behavioral Health & Development Disabilities - 988

Public Safety Non-Emergency - 404.292.2911







District 1 Office Contact Information

Robert Patrick

Commissioner

rjpatrick@dekalbcountyga.gov commissionerrobertpatrick.com

Tara Smith Chief of Staff

tmsmith1@dekalbcountyga.gov



Constituent Affairs Manager spisaac@dekalbcountyga.gov

Laurie Marion

Communications Manager ajnettles@dekalbcountyga.gov







DeKalb County Department of Planning and Sustainability - Long Range Planning Division

CONTACT US

Cedric Hudson Interim Director chudson@dekalbcountyga.gov Larry Washington Long Range Planning Manager lwashington@dekalbcountyga.gov

Or visit us at:

www.dekalbcountyga.gov/planning-and-sustainability/planning

